# Market Operations Report

## Rana Mukerji

SENIOR VICE PRESIDENT - MARKET STRUCTURES, NYISO

### **Business Issues Committee Meeting**

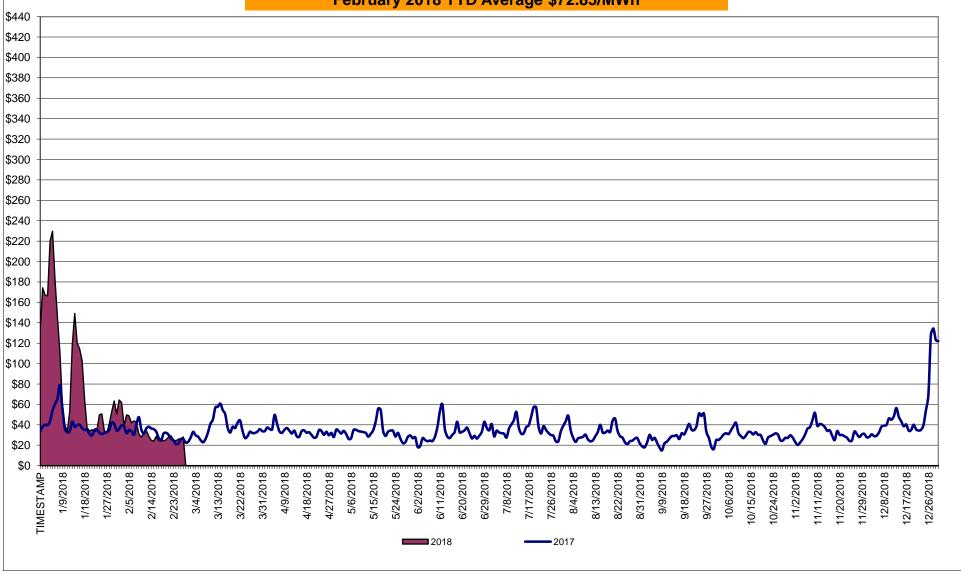
March 15, 2018, Rensselear, NY



## Market Performance Highlights February 2018

- LBMP for February is \$33.83/MWh; lower than \$99.55/MWh in January 2018 and higher than \$30.95/MWh in February 2017.
  - Day Ahead and Real Time Load Weighted LBMPs are lower compared to January.
- February 2018 average year-to-date monthly cost of \$72.85/MWh is a 92% increase from \$38.02/MWh in February 2017.
- Average daily sendout is 426 GWh/day in February; lower than 463 GWh/day in January 2018 and higher 418 GWh/day in February 2017.
- Natural gas and distillate prices were lower compared to the previous month.
  - Natural Gas (Transco Z6 NY) was \$3.14/MMBtu, down from \$17.94/MMBtu in January.
  - Natural gas prices are up 11.1% year-over-year.
  - Jet Kerosene Gulf Coast was \$13.72/MMBtu, down from \$14.47/MMBtu in January.
  - Ultra Low Sulfur No.2 Diesel NY Harbor was \$13.86/MMBtu, down from \$14.83/MMBtu in January.
  - Distillate prices are up 19.3% year-over-year.
- Uplift per MWh is higher compared to the previous month.
  - Uplift (not including NYISO cost of operations) is (\$0.50)/MWh; higher than (\$0.92)/MWh in January.
    - Local Reliability Share is \$0.14/MWh, lower than \$0.59/MWh in January.
    - Statewide Share is (\$0.64)/MWh, higher than (\$1.52)/MWh in January.
  - TSA \$ per NYC MWh is \$0.00/MWh.
  - Total uplift costs (Schedule 1 components including NYISO Cost of Operations) are higher than January.

## Daily NYISO Average Cost/MWh (Energy & Ancillary Services)\* 2017 Annual Average \$36.56/MWh February 2017 YTD Average \$38.36/MWh February 2018 YTD Average \$72.85/MWh

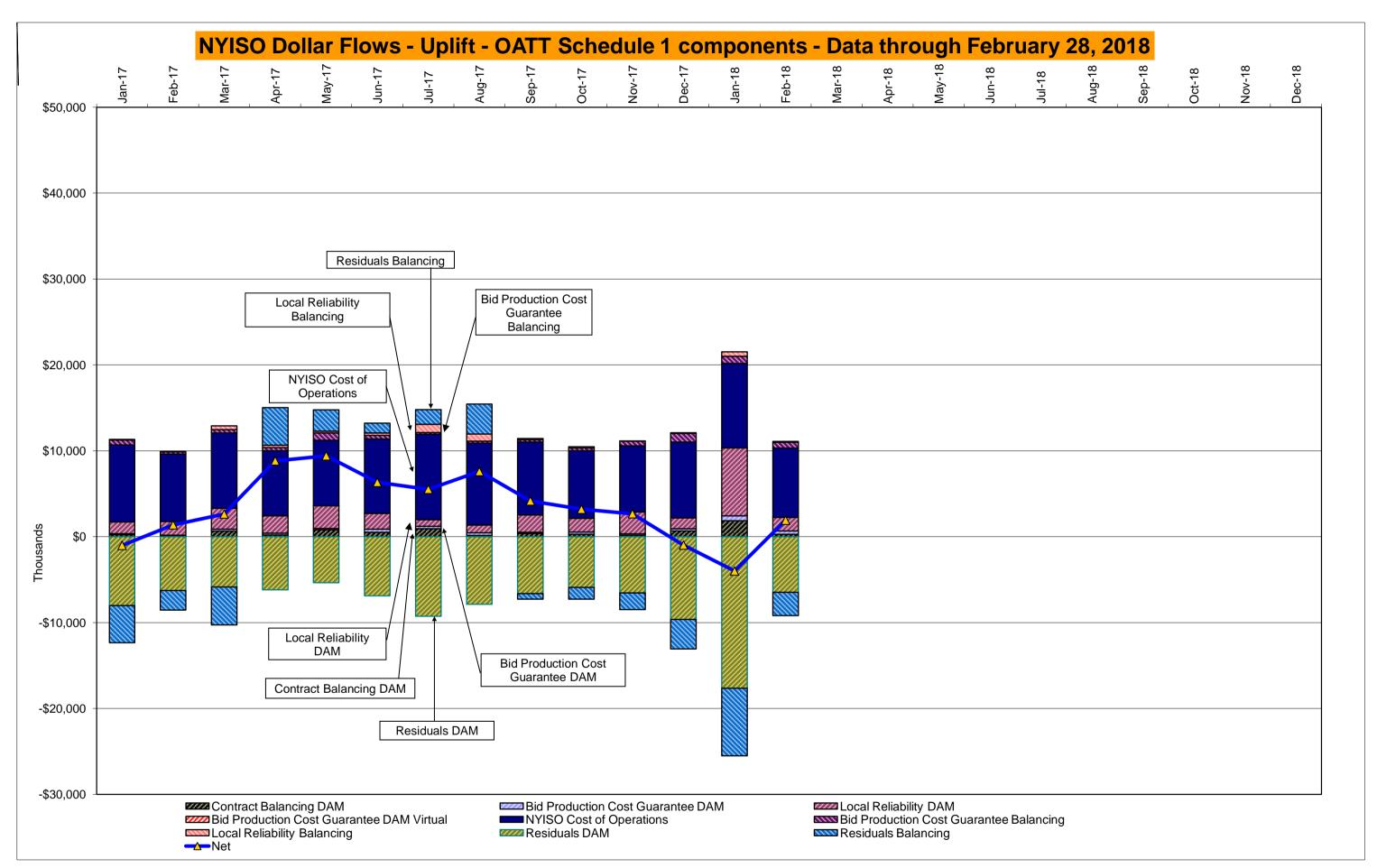


<sup>\*</sup> Excludes ICAP payments.

## NYISO Average Cost/MWh (Energy and Ancillary Services) \* from the LBMP Customer point of view

LBMP NTAC Reserve Regulation NYISO Cost of Operations FERC Fee Recovery Uplift Uplift: Local Reliability Share Uplift: Statewide Share Voltage Support and Black Start Avg Monthly Cost	January 99.55 0.71 0.92 0.15 0.65 0.08 (0.92) 0.59 (1.52) 0.40	February 33.83 0.58 0.65 0.15 0.65 0.10 (0.50) 0.14 (0.64) 0.41 35.87	<u>March</u>	<u>April</u>	<u>May</u>	<u>June</u>	<u>July</u>	<u>August</u>	September	October	November	December
Avg YTD Cost	101.54	72.85										
TSA \$ per NYC MWh	0.00	0.00										
2017	<u>January</u>	<u>February</u>	<u>March</u>	<u>April</u>	<u>May</u>	<u>June</u>	<u>July</u>	<u>August</u>	<u>September</u>	<u>October</u>	<u>November</u>	<u>December</u>
LBMP	40.07	30.95	34.97	31.06	31.74	31.76	35.84	30.57	29.57	28.35	30.60	52.63
NTAC	0.66	1.11	0.86	1.05	0.79	0.62	0.87	0.59	0.62	0.50	0.75	0.81
Reserve	0.70	0.67	0.74	0.70	0.61	0.55	0.48	0.44	0.47	0.59	0.55	0.71
Regulation	0.14	0.12	0.13	0.17	0.16	0.13	0.10	0.10	0.11	0.13	0.20	0.15
NYISO Cost of Operations	0.65	0.65	0.65	0.65	0.62	0.63	0.63	0.63	0.63	0.62	0.61	0.60
FERC Fee Recovery	0.09	0.10	0.10	0.12 0.12	0.10	0.09	0.07	0.08	0.09	0.10	0.10	0.08
Uplift Uplift: Local Reliability Share	(0.73) 0.10	(0.54) 0.13	(0.46) 0.21	0.12	0.10 0.24	(0.37) 0.15	(0.43) 0.11	(0.19) 0.12	(0.34) 0.16	(0.36) 0.14	(0.40) 0.20	(0.68) 0.09
Uplift: Statewide Share	(0.83)	(0.67)	(0.67)	(0.08)	(0.13)	(0.52)	(0.54)	(0.31)	(0.50)	(0.50)	(0.60)	(0.78)
Voltage Support and Black Start	0.37	0.37	0.38	0.38	0.38	0.38	0.34)	0.31)	0.38	0.38	0.37	0.78)
Avg Monthly Cost	41.96	33.44	37.38	34.26	34.52	33.80	37.94	32.60	31.54	30.31	32.79	54.67
Avg Monthly Cost	41.90	33.44	31.30	34.20	34.32	33.00	37.94	32.00	31.54	30.31	32.79	54.67
Avg YTD Cost	41.96	38.02	37.81	37.05	36.54	36.01	36.35	35.80	35.34	34.89	34.72	36.56
TSA \$ per NYC MWh	0.00	0.00	0.00	0.08	0.12	0.56	0.42	0.23	0.00	0.00	0.00	0.00

<sup>\*</sup> Excludes ICAP payments. Market Mitigation and Analysis Prepared: 3/8/2018 11:31 AM



DAM Contract Balancing amounts are for payments made to generating units to make them whole for being dispatched below their Day-Ahead schedule, as a result of out-of-merit dispatches.

DAM Bid Production Cost Guarantees for Virtual Transactions are included in the chart and are shown from the inception of Virtual Transactions. These values are small and cannot be identified on the chart.

DAM residuals consist of both energy and loss revenue collections and payments. By design, there is a net over collection of revenues due to the difference between the marginal losses paid to generation and the average losses charged to loads.

### **NYISO Markets Transactions**

<u>2018</u>	<u>January</u>	<u>February</u>	<u>March</u>	<u>April</u>	<u>May</u>	<u>June</u>	<u>July</u>	<u>August</u>	<u>September</u>	<u>October</u>	<u>November</u>	<u>December</u>
Day Ahead Market MWh	15,153,751	12,643,854										
DAM LSE Internal LBMP Energy Sales	59%	57%										
DAM External TC LBMP Energy Sales	4%	3%										
DAM Bilateral - Internal Bilaterals	29%	31%										
DAM Bilateral - Importl/Non-LBMP Market Bilaterals	5%	5%										
DAM Bilateral - Export/Non-LBMP Market Bilaterals	2%	2%										
DAM Bilateral - Wheel Through Bilaterals	1%	2%										
Balancing Energy Market MWh	-149,619	-299,377										
Balancing Energy LSE Internal LBMP Energy Sales	-147%	-101%										
Balancing Energy External TC LBMP Energy Sales	74%	24%										
Balancing Energy Bilateral - Internal Bilaterals	9%	5%										
Balancing Energy Bilateral - Importl/Non-LBMP Market Bilaterals	0%	0%										
Balancing Energy Bilateral - Export/Non-LBMP Market Bilaterals	22%	9%										
Balancing Energy Bilateral - Wheel Through Bilaterals	-58%	-36%										
Transactions Summary												
LBMP	63%	59%										
Internal Bilaterals	30%	32%										
Import Bilaterals	5%	5%										
Export Bilaterals	2%	2%										
Wheels Through	1%	1%										
Market Share of Total Load												
Day Ahead Market	101.0%	102.4%										
Balancing Energy +	-1.0%	-2.4%										
Total MWH	15,004,132	12,344,477										
Average Daily Energy Sendout/Month GWh	463	426										
												_
	_					_		_	_			_
<u>2017</u>	<u>January</u>	<u>February</u>	<u>March</u>	<u>April</u>	<u>May</u>	<u>June</u>	<u>July</u>	<u>August</u>	September	October	November	December
Day Ahead Market MWh	14,135,019	12,565,206	<u>March</u> 13,983,865	12,061,475	12,966,981	14,406,180	16,505,801	15,948,927	14,100,695		<u>November</u> 13,042,826	<u>December</u> 14,829,403
Day Ahead Market MWh  DAM LSE Internal LBMP Energy Sales	14,135,019 57%	12,565,206 57%		12,061,475 54%	12,966,981 58%	14,406,180 60%	16,505,801 62%	15,948,927 61%	14,100,695 57%	13,252,368 55%	13,042,826 53%	14,829,403 55%
Day Ahead Market MWh  DAM LSE Internal LBMP Energy Sales  DAM External TC LBMP Energy Sales	14,135,019 57% 2%	12,565,206 57% 2%	13,983,865	12,061,475 54% 1%	12,966,981 58% 1%	14,406,180 60% 1%	16,505,801 62% 1%	15,948,927 61% 1%	14,100,695 57% 1%	13,252,368 55% 2%	13,042,826 53% 3%	14,829,403 55% 5%
Day Ahead Market MWh  DAM LSE Internal LBMP Energy Sales  DAM External TC LBMP Energy Sales  DAM Bilateral - Internal Bilaterals	14,135,019 57% 2% 32%	12,565,206 57%	13,983,865 55%	12,061,475 54% 1% 35%	12,966,981 58% 1% 33%	14,406,180 60% 1% 31%	16,505,801 62% 1% 29%	15,948,927 61%	14,100,695 57%	13,252,368 55%	13,042,826 53%	14,829,403 55% 5% 32%
Day Ahead Market MWh  DAM LSE Internal LBMP Energy Sales  DAM External TC LBMP Energy Sales  DAM Bilateral - Internal Bilaterals  DAM Bilateral - Importl/Non-LBMP Market Bilaterals	14,135,019 57% 2% 32% 5%	12,565,206 57% 2%	13,983,865 55% 1% 34% 5%	12,061,475 54% 1% 35% 6%	12,966,981 58% 1% 33% 4%	14,406,180 60% 1% 31% 5%	16,505,801 62% 1%	15,948,927 61% 1% 29% 5%	14,100,695 57% 1%	13,252,368 55% 2%	13,042,826 53% 3%	14,829,403 55% 5% 32% 5%
Day Ahead Market MWh  DAM LSE Internal LBMP Energy Sales  DAM External TC LBMP Energy Sales  DAM Bilateral - Internal Bilaterals  DAM Bilateral - Importl/Non-LBMP Market Bilaterals  DAM Bilateral - Export/Non-LBMP Market Bilaterals	14,135,019 57% 2% 32% 5% 2%	12,565,206 57% 2% 32% 5% 2%	13,983,865 55% 1% 34% 5% 2%	12,061,475 54% 1% 35% 6% 2%	12,966,981 58% 1% 33% 4% 2%	14,406,180 60% 1% 31% 5% 2%	16,505,801 62% 1% 29%	15,948,927 61% 1% 29% 5% 2%	14,100,695 57% 1% 32%	13,252,368 55% 2% 34% 5% 2%	13,042,826 53% 3% 34% 5% 2%	14,829,403 55% 5% 32% 5% 2%
Day Ahead Market MWh  DAM LSE Internal LBMP Energy Sales  DAM External TC LBMP Energy Sales  DAM Bilateral - Internal Bilaterals  DAM Bilateral - Importl/Non-LBMP Market Bilaterals	14,135,019 57% 2% 32% 5%	12,565,206 57% 2% 32% 5%	13,983,865 55% 1% 34% 5%	12,061,475 54% 1% 35% 6%	12,966,981 58% 1% 33% 4%	14,406,180 60% 1% 31% 5%	16,505,801 62% 1% 29% 4%	15,948,927 61% 1% 29% 5%	14,100,695 57% 1% 32% 5%	13,252,368 55% 2% 34% 5%	13,042,826 53% 3% 34% 5%	14,829,403 55% 5% 32% 5%
Day Ahead Market MWh  DAM LSE Internal LBMP Energy Sales  DAM External TC LBMP Energy Sales  DAM Bilateral - Internal Bilaterals  DAM Bilateral - Importl/Non-LBMP Market Bilaterals  DAM Bilateral - Export/Non-LBMP Market Bilaterals	14,135,019 57% 2% 32% 5% 2%	12,565,206 57% 2% 32% 5% 2%	13,983,865 55% 1% 34% 5% 2%	12,061,475 54% 1% 35% 6% 2%	12,966,981 58% 1% 33% 4% 2%	14,406,180 60% 1% 31% 5% 2%	16,505,801 62% 1% 29% 4% 1%	15,948,927 61% 1% 29% 5% 2%	14,100,695 57% 1% 32% 5% 2%	13,252,368 55% 2% 34% 5% 2%	13,042,826 53% 3% 34% 5% 2%	14,829,403 55% 5% 32% 5% 2%
Day Ahead Market MWh  DAM LSE Internal LBMP Energy Sales  DAM External TC LBMP Energy Sales  DAM Bilateral - Internal Bilaterals  DAM Bilateral - Importl/Non-LBMP Market Bilaterals  DAM Bilateral - Export/Non-LBMP Market Bilaterals  DAM Bilateral - Wheel Through Bilaterals	14,135,019 57% 2% 32% 5% 2% 2%	12,565,206 57% 2% 32% 5% 2% 2%	13,983,865 55% 1% 34% 5% 2% 2%	12,061,475 54% 1% 35% 6% 2% 2%	12,966,981 58% 1% 33% 4% 2% 2%	14,406,180 60% 1% 31% 5% 2% 2%	16,505,801 62% 1% 29% 4% 1% 3%	15,948,927 61% 1% 29% 5% 2% 3%	14,100,695 57% 1% 32% 5% 2% 4%	13,252,368 55% 2% 34% 5% 2% 2%	13,042,826 53% 3% 34% 5% 2% 3%	14,829,403 55% 5% 32% 5% 2% 2%
Day Ahead Market MWh  DAM LSE Internal LBMP Energy Sales  DAM External TC LBMP Energy Sales  DAM Bilateral - Internal Bilaterals  DAM Bilateral - Importl/Non-LBMP Market Bilaterals  DAM Bilateral - Export/Non-LBMP Market Bilaterals  DAM Bilateral - Wheel Through Bilaterals  Balancing Energy Market MWh	14,135,019 57% 2% 32% 5% 2% 2% -256,448	12,565,206 57% 2% 32% 5% 2% 2% -407,284	13,983,865 55% 1% 34% 5% 2% 2% -509,053	12,061,475 54% 1% 35% 6% 2% 2% -466,426	12,966,981 58% 1% 33% 4% 2% 2% -666,048	14,406,180 60% 1% 31% 5% 2% 2% -564,312	16,505,801 62% 1% 29% 4% 1% 3% -747,473	15,948,927 61% 1% 29% 5% 2% 3% -853,898	14,100,695 57% 1% 32% 5% 2% 4% -633,990	13,252,368 55% 2% 34% 5% 2% 2% -510,721	13,042,826 53% 3% 34% 5% 2% 3% -410,072	14,829,403 55% 5% 32% 5% 2% 2% -254,003
Day Ahead Market MWh  DAM LSE Internal LBMP Energy Sales DAM External TC LBMP Energy Sales DAM Bilateral - Internal Bilaterals DAM Bilateral - Importl/Non-LBMP Market Bilaterals DAM Bilateral - Export/Non-LBMP Market Bilaterals DAM Bilateral - Wheel Through Bilaterals  Balancing Energy Market MWh  Balancing Energy LSE Internal LBMP Energy Sales	14,135,019 57% 2% 32% 5% 2% 2% -256,448 -157%	12,565,206 57% 2% 32% 5% 2% 2% -407,284 -132%	13,983,865 55% 1% 34% 5% 2% 2% -509,053 -148%	12,061,475 54% 1% 35% 6% 2% 2% -466,426 -115%	12,966,981 58% 1% 33% 4% 2% 2% -666,048 -120%	14,406,180 60% 1% 31% 5% 2% 2% -564,312 -114%	16,505,801 62% 1% 29% 4% 1% 3% -747,473 -100%	15,948,927 61% 1% 29% 5% 2% 3% -853,898 -87%	14,100,695 57% 1% 32% 5% 2% 4% -633,990 -76%	13,252,368 55% 2% 34% 5% 2% 2% -510,721 -102%	13,042,826 53% 3% 34% 5% 2% 3% -410,072 -108%	14,829,403 55% 5% 32% 5% 2% 2% -254,003 -99%
Day Ahead Market MWh  DAM LSE Internal LBMP Energy Sales DAM External TC LBMP Energy Sales DAM Bilateral - Internal Bilaterals DAM Bilateral - Importl/Non-LBMP Market Bilaterals DAM Bilateral - Export/Non-LBMP Market Bilaterals DAM Bilateral - Wheel Through Bilaterals  Balancing Energy Market MWh  Balancing Energy LSE Internal LBMP Energy Sales Balancing Energy External TC LBMP Energy Sales	14,135,019 57% 2% 32% 5% 2% 2% -256,448 -157% 64%	12,565,206 57% 2% 32% 5% 2% 2% -407,284 -132% 39%	13,983,865 55% 1% 34% 5% 2% 2% -509,053 -148% 44%	12,061,475 54% 1% 35% 6% 2% 2% -466,426 -115% 22%	12,966,981 58% 1% 33% 4% 2% 2% -666,048 -120% 28%	14,406,180 60% 1% 31% 5% 2% 2% -564,312 -114% 23%	16,505,801 62% 1% 29% 4% 1% 3% -747,473 -100% 18%	15,948,927 61% 1% 29% 5% 2% 3% -853,898 -87% 13%	14,100,695 57% 1% 32% 5% 2% 4% -633,990 -76% 12%	13,252,368 55% 2% 34% 5% 2% 2% -510,721 -102% 26%	13,042,826 53% 3% 34% 5% 2% 3% -410,072 -108% 45%	14,829,403 55% 5% 32% 5% 2% 2% -254,003 -99% 25%
Day Ahead Market MWh  DAM LSE Internal LBMP Energy Sales DAM External TC LBMP Energy Sales DAM Bilateral - Internal Bilaterals DAM Bilateral - Importl/Non-LBMP Market Bilaterals DAM Bilateral - Export/Non-LBMP Market Bilaterals DAM Bilateral - Wheel Through Bilaterals  Balancing Energy Market MWh  Balancing Energy LSE Internal LBMP Energy Sales Balancing Energy External TC LBMP Energy Sales Balancing Energy Bilateral - Internal Bilaterals	14,135,019 57% 2% 32% 5% 2% 2% -256,448 -157% 64% 15%	12,565,206 57% 2% 32% 5% 2% 2% -407,284 -132% 39% 8%	13,983,865 55% 1% 34% 5% 2% 2% -509,053 -148% 44% 12%	12,061,475 54% 1% 35% 6% 2% 2% -466,426 -115% 22% 5%	12,966,981 58% 1% 33% 4% 2% 2% -666,048 -120% 28% 1%	14,406,180 60% 1% 31% 5% 2% 2% -564,312 -114% 23% 4%	16,505,801 62% 1% 29% 4% 1% 3% -747,473 -100% 18% 3%	15,948,927 61% 1% 29% 5% 2% 3% -853,898 -87% 13% 2%	14,100,695 57% 1% 32% 5% 2% 4% -633,990 -76% 12% 3%	13,252,368 55% 2% 34% 5% 2% 2% -510,721 -102% 26% 5%	13,042,826 53% 3% 34% 5% 2% 3% -410,072 -108% 45% 5%	14,829,403 55% 55% 32% 5% 2% 2% -254,003 -99% 25% -1%
Day Ahead Market MWh  DAM LSE Internal LBMP Energy Sales DAM External TC LBMP Energy Sales DAM Bilateral - Internal Bilaterals DAM Bilateral - Importl/Non-LBMP Market Bilaterals DAM Bilateral - Export/Non-LBMP Market Bilaterals DAM Bilateral - Wheel Through Bilaterals  Balancing Energy Market MWh  Balancing Energy LSE Internal LBMP Energy Sales Balancing Energy External TC LBMP Energy Sales Balancing Energy Bilateral - Internal Bilaterals Balancing Energy Bilateral - Importl/Non-LBMP Market Bilaterals	14,135,019 57% 2% 32% 5% 2% 2% -256,448 -157% 64% 15% 0%	12,565,206 57% 2% 32% 5% 2% 2% -407,284 -132% 39% 8% 4%	13,983,865 55% 1% 34% 5% 2% 2% -509,053 -148% 44% 12% 0%	12,061,475 54% 1% 35% 6% 2% 2% -466,426 -115% 22% 5% 0%	12,966,981 58% 1% 33% 4% 2% 2% -666,048 -120% 28% 1% 0%	14,406,180 60% 1% 31% 5% 2% 2% -564,312 -114% 23% 4% 0%	16,505,801 62% 1% 29% 4% 1% 3% -747,473 -100% 18% 3% 0%	15,948,927 61% 1% 29% 5% 2% 3% -853,898 -87% 13% 2% 0%	14,100,695 57% 1% 32% 5% 2% 4% -633,990 -76% 12% 3% 0%	13,252,368 55% 2% 34% 5% 2% 2% -510,721 -102% 26% 5% 0%	13,042,826 53% 3% 34% 5% 2% 3% -410,072 -108% 45% 5% 0%	14,829,403 55% 55% 32% 5% 2% 2% -254,003 -99% 25% -1% 0%
Day Ahead Market MWh  DAM LSE Internal LBMP Energy Sales DAM External TC LBMP Energy Sales DAM Bilateral - Internal Bilaterals DAM Bilateral - Importl/Non-LBMP Market Bilaterals DAM Bilateral - Export/Non-LBMP Market Bilaterals DAM Bilateral - Wheel Through Bilaterals  Balancing Energy Market MWh  Balancing Energy LSE Internal LBMP Energy Sales Balancing Energy External TC LBMP Energy Sales Balancing Energy Bilateral - Internal Bilaterals Balancing Energy Bilateral - Importl/Non-LBMP Market Bilaterals Balancing Energy Bilateral - Export/Non-LBMP Market Bilaterals	14,135,019 57% 2% 32% 5% 2% 2% -256,448 -157% 64% 15% 0% 10%	12,565,206 57% 2% 32% 5% 2% 2% -407,284 -132% 39% 8% 4% 7%	13,983,865 55% 1% 34% 5% 2% 2% -509,053 -148% 44% 12% 0% 5%	12,061,475 54% 1% 35% 6% 2% 2% -466,426 -115% 22% 5% 0% 4%	12,966,981 58% 1% 33% 4% 2% 2% -666,048 -120% 28% 1% 0% 3%	14,406,180 60% 1% 31% 5% 2% 2% -564,312 -114% 23% 4% 0% 3%	16,505,801 62% 1% 29% 4% 1% 3% -747,473 -100% 18% 3% 0% 1%	15,948,927 61% 1% 29% 5% 2% 3% -853,898 -87% 13% 2% 0% 1%	14,100,695 57% 1% 32% 5% 2% 4% -633,990 -76% 12% 3% 0% 1%	13,252,368 55% 2% 34% 5% 2% 2% -510,721 -102% 26% 5% 0% 4%	13,042,826 53% 3% 34% 5% 2% 3% -410,072 -108% 45% 5% 0% 7%	14,829,403 55% 55% 32% 5% 2% 2% -254,003 -99% 25% -1% 0% 9%
Day Ahead Market MWh  DAM LSE Internal LBMP Energy Sales DAM External TC LBMP Energy Sales DAM Bilateral - Internal Bilaterals DAM Bilateral - Importl/Non-LBMP Market Bilaterals DAM Bilateral - Export/Non-LBMP Market Bilaterals DAM Bilateral - Wheel Through Bilaterals  Balancing Energy Market MWh  Balancing Energy LSE Internal LBMP Energy Sales Balancing Energy External TC LBMP Energy Sales Balancing Energy Bilateral - Internal Bilaterals Balancing Energy Bilateral - Importl/Non-LBMP Market Bilaterals Balancing Energy Bilateral - Export/Non-LBMP Market Bilaterals Balancing Energy Bilateral - Wheel Through Bilaterals	14,135,019 57% 2% 32% 5% 2% 2% -256,448 -157% 64% 15% 0% 10%	12,565,206 57% 2% 32% 5% 2% 2% -407,284 -132% 39% 8% 4% 7%	13,983,865 55% 1% 34% 5% 2% 2% -509,053 -148% 44% 12% 0% 5%	12,061,475 54% 1% 35% 6% 2% 2% -466,426 -115% 22% 5% 0% 4%	12,966,981 58% 1% 33% 4% 2% 2% -666,048 -120% 28% 1% 0% 3%	14,406,180 60% 1% 31% 5% 2% 2% -564,312 -114% 23% 4% 0% 3%	16,505,801 62% 1% 29% 4% 1% 3% -747,473 -100% 18% 3% 0% 1%	15,948,927 61% 1% 29% 5% 2% 3% -853,898 -87% 13% 2% 0% 1%	14,100,695 57% 1% 32% 5% 2% 4% -633,990 -76% 12% 3% 0% 1%	13,252,368 55% 2% 34% 5% 2% 2% -510,721 -102% 26% 5% 0% 4%	13,042,826 53% 3% 34% 5% 2% 3% -410,072 -108% 45% 5% 0% 7%	14,829,403 55% 55% 32% 5% 2% 2% -254,003 -99% 25% -1% 0% 9%
Day Ahead Market MWh  DAM LSE Internal LBMP Energy Sales  DAM External TC LBMP Energy Sales  DAM Bilateral - Internal Bilaterals  DAM Bilateral - Importl/Non-LBMP Market Bilaterals  DAM Bilateral - Export/Non-LBMP Market Bilaterals  DAM Bilateral - Wheel Through Bilaterals  DAM Bilateral - Wheel Through Bilaterals  Balancing Energy Market MWh  Balancing Energy LSE Internal LBMP Energy Sales  Balancing Energy External TC LBMP Energy Sales  Balancing Energy Bilateral - Internal Bilaterals  Balancing Energy Bilateral - Importl/Non-LBMP Market Bilaterals  Balancing Energy Bilateral - Export/Non-LBMP Market Bilaterals  Balancing Energy Bilateral - Wheel Through Bilaterals  Transactions Summary	14,135,019 57% 2% 32% 5% 2% 2% -256,448 -157% 64% 15% 0% 10% -32%	12,565,206 57% 2% 32% 5% 2% 2% -407,284 -132% 39% 8% 4% 7% -26%	13,983,865 55% 1% 34% 5% 2% 2% -509,053 -148% 44% 12% 0% 5% -13%	12,061,475 54% 1% 35% 6% 2% 2% -466,426 -115% 22% 5% 0% 4% -15%	12,966,981 58% 1% 33% 4% 2% 2% -666,048 -120% 28% 1% 0% 3% -12%	14,406,180 60% 1% 31% 5% 2% 2% -564,312 -114% 23% 4% 0% 3% -16%	16,505,801 62% 1% 29% 4% 1% 3% -747,473 -100% 18% 3% 0% 1% -22%	15,948,927 61% 1% 29% 5% 2% 3% -853,898 -87% 13% 2% 0% 1% -29%	14,100,695 57% 1% 32% 5% 2% 4% -633,990 -76% 12% 3% 0% 1% -40%	13,252,368 55% 2% 34% 5% 2% 2% -510,721 -102% 26% 5% 0% 4% -33%	13,042,826 53% 3% 34% 5% 2% 3% -410,072 -108% 45% 5% 0% 7% -49%	14,829,403 55% 55% 32% 5% 2% 2% -254,003 -99% 25% -1% 0% 9% -34%
Day Ahead Market MWh  DAM LSE Internal LBMP Energy Sales  DAM External TC LBMP Energy Sales  DAM Bilateral - Internal Bilaterals  DAM Bilateral - Importl/Non-LBMP Market Bilaterals  DAM Bilateral - Export/Non-LBMP Market Bilaterals  DAM Bilateral - Wheel Through Bilaterals  DAM Bilateral - Wheel Through Bilaterals  Balancing Energy Market MWh  Balancing Energy LSE Internal LBMP Energy Sales  Balancing Energy External TC LBMP Energy Sales  Balancing Energy Bilateral - Internal Bilaterals  Balancing Energy Bilateral - Importl/Non-LBMP Market Bilaterals  Balancing Energy Bilateral - Export/Non-LBMP Market Bilaterals  Balancing Energy Bilateral - Wheel Through Bilaterals  Transactions Summary  LBMP	14,135,019 57% 2% 32% 5% 2% 2% -256,448 -157% 64% 15% 0% 10% -32%	12,565,206 57% 2% 32% 5% 2% 2% -407,284 -132% 39% 8% 4% 7% -26%	13,983,865 55% 1% 34% 5% 2% 2% -509,053 -148% 44% 12% 0% 5% -13%	12,061,475 54% 1% 35% 6% 2% 2% -466,426 -115% 22% 5% 0% 4% -15%	12,966,981 58% 1% 33% 4% 2% 2% -666,048 -120% 28% 1% 0% 3% -12% 58%	14,406,180 60% 1% 31% 5% 2% 2% -564,312 -114% 23% 4% 0% 3% -16%	16,505,801 62% 1% 29% 4% 1% 3% -747,473 -100% 18% 3% 0% 1% -22%	15,948,927 61% 1% 29% 5% 2% 3% -853,898 -87% 13% 2% 0% 1% -29%	14,100,695 57% 1% 32% 5% 2% 4% -633,990 -76% 12% 3% 0% 1% -40%	13,252,368 55% 2% 34% 5% 2% 2% -510,721 -102% 26% 5% 0% 4% -33%	13,042,826 53% 3% 34% 5% 2% 3% -410,072 -108% 45% 5% 0% 7% -49%	14,829,403 55% 5% 32% 5% 2% 2% -254,003 -99% 25% -1% 0% 9% -34%
Day Ahead Market MWh  DAM LSE Internal LBMP Energy Sales  DAM External TC LBMP Energy Sales  DAM Bilateral - Internal Bilaterals  DAM Bilateral - Importl/Non-LBMP Market Bilaterals  DAM Bilateral - Export/Non-LBMP Market Bilaterals  DAM Bilateral - Wheel Through Bilaterals  Balancing Energy Market MWh  Balancing Energy LSE Internal LBMP Energy Sales  Balancing Energy External TC LBMP Energy Sales  Balancing Energy Bilateral - Internal Bilaterals  Balancing Energy Bilateral - Importl/Non-LBMP Market Bilaterals  Balancing Energy Bilateral - Export/Non-LBMP Market Bilaterals  Balancing Energy Bilateral - Wheel Through Bilaterals  Transactions Summary  LBMP  Internal Bilaterals	14,135,019 57% 2% 32% 5% 2% 2% -256,448 -157% 64% 15% 0% 10% -32% 58% 33%	12,565,206 57% 2% 32% 5% 2% 2% -407,284 -132% 39% 8% 4% 7% -26% 57% 34%	13,983,865 55% 1% 34% 5% 2% 2% -509,053 -148% 44% 12% 0% 5% -13% 55% 36%	12,061,475 54% 1% 35% 6% 2% 2% -466,426 -115% 22% 5% 0% 4% -15%	12,966,981 58% 1% 33% 4% 2% 2% -666,048 -120% 28% 1% 0% 3% -12% 58% 34%	14,406,180 60% 1% 31% 5% 2% 2% -564,312 -114% 23% 4% 0% 3% -16%	16,505,801 62% 1% 29% 4% 1% 3% -747,473 -100% 18% 3% 0% 1% -22%	15,948,927 61% 1% 29% 5% 2% 3% -853,898 -87% 13% 2% 0% 1% -29%	14,100,695 57% 1% 32% 5% 2% 4% -633,990 -76% 12% 3% 0% 1% -40%	13,252,368 55% 2% 34% 5% 2% 2% -510,721 -102% 26% 5% 0% 4% -33% 56% 36%	13,042,826 53% 3% 34% 5% 2% 3% -410,072 -108% 45% 5% 0% 7% -49%	14,829,403 55% 5% 32% 5% 2% 2% -254,003 -99% 25% -1% 0% 9% -34% 60% 32%
Day Ahead Market MWh  DAM LSE Internal LBMP Energy Sales  DAM External TC LBMP Energy Sales  DAM Bilateral - Internal Bilaterals  DAM Bilateral - Importl/Non-LBMP Market Bilaterals  DAM Bilateral - Export/Non-LBMP Market Bilaterals  DAM Bilateral - Wheel Through Bilaterals  Balancing Energy Market MWh  Balancing Energy LSE Internal LBMP Energy Sales  Balancing Energy External TC LBMP Energy Sales  Balancing Energy Bilateral - Internal Bilaterals  Balancing Energy Bilateral - Export/Non-LBMP Market Bilaterals  Balancing Energy Bilateral - Export/Non-LBMP Market Bilaterals  Balancing Energy Bilateral - Wheel Through Bilaterals  Transactions Summary  LBMP  Internal Bilaterals  Import Bilaterals	14,135,019 57% 2% 32% 5% 2% 2% -256,448 -157% 64% 15% 0% 10% -32% 58% 33% 5%	12,565,206 57% 2% 32% 5% 2% 2% -407,284 -132% 39% 8% 4% 7% -26% 57% 34% 5%	13,983,865 55% 1% 34% 5% 2% 2% -509,053 -148% 44% 12% 0% 5% -13% 55% 36% 5%	12,061,475 54% 1% 35% 6% 2% 2% -466,426 -115% 22% 5% 0% 4% -15%  54% 37% 6%	12,966,981 58% 1% 33% 4% 2% 2% -666,048 -120% 28% 1% 0% 3% -12% 58% 34% 4%	14,406,180 60% 1% 31% 5% 2% 2% -564,312 -114% 23% 4% 0% 3% -16% 60% 32% 5%	16,505,801 62% 1% 29% 4% 1% 3% -747,473 -100% 18% 3% 0% 1% -22% 62% 30% 5%	15,948,927 61% 1% 29% 5% 2% 3% -853,898 -87% 13% 2% 0% 1% -29% 61% 31% 5%	14,100,695 57% 1% 32% 5% 2% 4% -633,990 -76% 12% 3% 0% 1% -40% 58% 33% 5%	13,252,368 55% 2% 34% 5% 2% 2% -510,721 -102% 26% 5% 0% 4% -33% 56% 36% 5%	13,042,826 53% 3% 34% 5% 2% 3% -410,072 -108% 45% 5% 0% 7% -49% 56% 36% 5%	14,829,403 55% 5% 32% 5% 2% 2% -254,003 -99% 25% -1% 0% 9% -34% 60% 32% 5%
Day Ahead Market MWh  DAM LSE Internal LBMP Energy Sales  DAM External TC LBMP Energy Sales  DAM Bilateral - Internal Bilaterals  DAM Bilateral - Importl/Non-LBMP Market Bilaterals  DAM Bilateral - Export/Non-LBMP Market Bilaterals  DAM Bilateral - Wheel Through Bilaterals  Balancing Energy Market MWh  Balancing Energy LSE Internal LBMP Energy Sales  Balancing Energy External TC LBMP Energy Sales  Balancing Energy Bilateral - Internal Bilaterals  Balancing Energy Bilateral - Importl/Non-LBMP Market Bilaterals  Balancing Energy Bilateral - Export/Non-LBMP Market Bilaterals  Balancing Energy Bilateral - Wheel Through Bilaterals  Transactions Summary  LBMP  Internal Bilaterals  Import Bilaterals  Export Bilaterals	14,135,019 57% 2% 32% 5% 2% 2% -256,448 -157% 64% 15% 0% 10% -32% 58% 33% 5% 2%	12,565,206 57% 2% 32% 5% 2% 2% -407,284 -132% 39% 8% 4% 7% -26% 57% 34% 5% 2%	13,983,865 55% 1% 34% 5% 2% 2% -509,053 -148% 44% 12% 0% 5% -13% 55% 36% 5% 2%	12,061,475 54% 1% 35% 6% 2% 2% -466,426 -115% 22% 5% 0% 4% -15%  54% 37% 6% 2%	12,966,981 58% 1% 33% 4% 2% 2% -666,048 -120% 28% 1% 0% 3% -12% 58% 34% 4% 2%	14,406,180 60% 1% 31% 5% 2% 2% -564,312 -114% 23% 4% 0% 3% -16% 60% 32% 5% 2%	16,505,801 62% 1% 29% 4% 1% 3% -747,473 -100% 18% 3% 0% 1% -22% 62% 30% 5% 2%	15,948,927 61% 1% 29% 5% 2% 3% -853,898 -87% 13% 2% 0% 1% -29% 61% 31% 5% 2%	14,100,695 57% 1% 32% 5% 2% 4% -633,990 -76% 12% 3% 0% 1% -40% 58% 33% 5% 2%	13,252,368 55% 2% 34% 5% 2% 2% -510,721 -102% 26% 5% 0% 4% -33% 56% 36% 5% 2%	13,042,826 53% 34% 5% 2% 3% -410,072 -108% 45% 5% 0% 7% -49% 56% 36% 5% 2%	14,829,403 55% 5% 32% 5% 2% 2% -254,003 -99% 25% -1% 0% 9% -34% 60% 32% 5% 5% 2%
Day Ahead Market MWh  DAM LSE Internal LBMP Energy Sales DAM External TC LBMP Energy Sales DAM Bilateral - Internal Bilaterals DAM Bilateral - Importl/Non-LBMP Market Bilaterals DAM Bilateral - Export/Non-LBMP Market Bilaterals DAM Bilateral - Wheel Through Bilaterals  Balancing Energy Market MWh  Balancing Energy LSE Internal LBMP Energy Sales Balancing Energy External TC LBMP Energy Sales Balancing Energy Bilateral - Internal Bilaterals Balancing Energy Bilateral - Export/Non-LBMP Market Bilaterals Balancing Energy Bilateral - Export/Non-LBMP Market Bilaterals Balancing Energy Bilateral - Wheel Through Bilaterals  Transactions Summary  LBMP Internal Bilaterals Import Bilaterals Export Bilaterals Export Bilaterals Export Bilaterals	14,135,019 57% 2% 32% 5% 2% 2% -256,448 -157% 64% 15% 0% 10% -32% 58% 33% 5% 2%	12,565,206 57% 2% 32% 5% 2% 2% -407,284 -132% 39% 8% 4% 7% -26% 57% 34% 5% 2%	13,983,865 55% 1% 34% 5% 2% 2% -509,053 -148% 44% 12% 0% 5% -13% 55% 36% 5% 2%	12,061,475 54% 1% 35% 6% 2% 2% -466,426 -115% 22% 5% 0% 4% -15%  54% 37% 6% 2%	12,966,981 58% 1% 33% 4% 2% 2% -666,048 -120% 28% 1% 0% 3% -12% 58% 34% 4% 2%	14,406,180 60% 1% 31% 5% 2% 2% -564,312 -114% 23% 4% 0% 3% -16% 60% 32% 5% 2%	16,505,801 62% 1% 29% 4% 1% 3% -747,473 -100% 18% 3% 0% 1% -22% 62% 30% 5% 2%	15,948,927 61% 1% 29% 5% 2% 3% -853,898 -87% 13% 2% 0% 1% -29% 61% 31% 5% 2%	14,100,695 57% 1% 32% 5% 2% 4% -633,990 -76% 12% 3% 0% 1% -40% 58% 33% 5% 2%	13,252,368 55% 2% 34% 5% 2% 2% -510,721 -102% 26% 5% 0% 4% -33% 56% 36% 5% 2%	13,042,826 53% 3% 34% 5% 2% 3% -410,072 -108% 45% 5% 0% 7% -49% 56% 36% 5% 2%	14,829,403 55% 5% 32% 5% 2% 2% -254,003 -99% 25% -1% 0% 9% -34% 60% 32% 5% 2%
Day Ahead Market MWh  DAM LSE Internal LBMP Energy Sales DAM External TC LBMP Energy Sales DAM Bilateral - Internal Bilaterals DAM Bilateral - Importl/Non-LBMP Market Bilaterals DAM Bilateral - Export/Non-LBMP Market Bilaterals DAM Bilateral - Wheel Through Bilaterals  Balancing Energy Market MWh  Balancing Energy LSE Internal LBMP Energy Sales Balancing Energy External TC LBMP Energy Sales Balancing Energy Bilateral - Internal Bilaterals Balancing Energy Bilateral - Importl/Non-LBMP Market Bilaterals Balancing Energy Bilateral - Export/Non-LBMP Market Bilaterals Balancing Energy Bilateral - Wheel Through Bilaterals  Transactions Summary LBMP Internal Bilaterals Import Bilaterals Export Bilaterals Export Bilaterals Export Bilaterals Day Ahead Market	14,135,019 57% 2% 32% 5% 2% 2% -256,448 -157% 64% 15% 0% 10% -32% 58% 33% 5% 2% 2%	12,565,206 57% 2% 32% 5% 2% 2% -407,284 -132% 39% 8% 4% 7% -26% 57% 34% 5% 2% 2% 2%	13,983,865 55% 1% 34% 5% 2% 2% -509,053 -148% 44% 12% 0% 5% -13% 55% 36% 5% 2% 2% 2%	12,061,475 54% 1% 35% 6% 2% 2% -466,426 -115% 22% 5% 0% 4% -15%  54% 37% 6% 2% 2%	12,966,981 58% 1% 33% 4% 2% 2% -666,048 -120% 28% 1% 0% 3% -12% 58% 34% 4% 2% 2% 2%	14,406,180 60% 1% 31% 5% 2% 2% -564,312 -114% 23% 4% 0% 3% -16% 60% 32% 5% 2% 1%	16,505,801 62% 1% 29% 4% 1% 3% -747,473 -100% 18% 3% 0% 1% -22% 62% 30% 5% 2% 2%	15,948,927 61% 1% 29% 5% 2% 3% -853,898 -87% 13% 2% 0% 1% -29% 61% 31% 5% 2% 2% 2%	14,100,695 57% 1% 32% 5% 2% 4% -633,990 -76% 12% 3% 0% 1% -40% 58% 33% 5% 2% 2%	13,252,368 55% 2% 34% 5% 2% 2% -510,721 -102% 26% 5% 0% 4% -33% 56% 36% 5% 2% 1%	13,042,826 53% 34% 5% 2% 3% -410,072 -108% 45% 5% 0% 7% -49% 56% 36% 5% 2% 1%	14,829,403 55% 5% 32% 5% 2% 2% -254,003 -99% 25% -1% 0% 9% -34% 60% 32% 5% 2% 1%
Day Ahead Market MWh  DAM LSE Internal LBMP Energy Sales DAM External TC LBMP Energy Sales DAM Bilateral - Internal Bilaterals DAM Bilateral - Importl/Non-LBMP Market Bilaterals DAM Bilateral - Export/Non-LBMP Market Bilaterals DAM Bilateral - Wheel Through Bilaterals  Balancing Energy Market MWh  Balancing Energy LSE Internal LBMP Energy Sales Balancing Energy External TC LBMP Energy Sales Balancing Energy Bilateral - Internal Bilaterals Balancing Energy Bilateral - Export/Non-LBMP Market Bilaterals Balancing Energy Bilateral - Export/Non-LBMP Market Bilaterals Balancing Energy Bilateral - Wheel Through Bilaterals  Transactions Summary LBMP Internal Bilaterals Import Bilaterals Export Bilaterals Export Bilaterals Wheels Through Market Share of Total Load	14,135,019 57% 2% 32% 5% 2% 2% -256,448 -157% 64% 15% 0% 10% -32%  58% 33% 5% 2% 2% 2% 101.8% -1.8%	12,565,206 57% 2% 32% 5% 2% 2% -407,284 -132% 39% 8% 4% 7% -26% 57% 34% 5% 2% 2%	13,983,865 55% 1% 34% 5% 2% 2% -509,053 -148% 44% 12% 0% 5% -13% 55% 36% 5% 2% 2% 2% 2%	12,061,475 54% 1% 35% 6% 2% 2% -466,426 -115% 22% 5% 0% 4% -15%  54% 37% 6% 2% 2% 2% 104.0% -4.0%	12,966,981 58% 1% 33% 4% 2% 2% -666,048 -120% 28% 1% 0% 3% -12% 58% 34% 4% 2% 2% 2% 2%	14,406,180 60% 1% 31% 5% 2% 2% -564,312 -114% 23% 4% 0% 3% -16% 60% 32% 5% 2% 1%	16,505,801 62% 1% 29% 4% 1% 3% -747,473 -100% 18% 3% 0% 1% -22% 62% 30% 5% 2% 2% 2%	15,948,927 61% 1% 29% 5% 2% 3% -853,898 -87% 13% 2% 0% 1% -29% 61% 31% 5% 2% 2% 2% 105.7%	14,100,695 57% 1% 32% 5% 2% 4% -633,990 -76% 12% 3% 0% 1% -40% 58% 33% 5% 2% 2% 2%	13,252,368 55% 2% 34% 5% 2% 2% -510,721 -102% 26% 5% 0% 4% -33% 56% 36% 5% 2% 1%	13,042,826 53% 34% 5% 2% 3% -410,072 -108% 45% 5% 0% 7% -49% 56% 36% 5% 2% 1% 103.2% -3.2%	14,829,403 55% 5% 32% 5% 2% 2% -254,003 -99% 25% -1% 0% 9% -34% 60% 32% 5% 2% 1% 101.7% -1.7%
Day Ahead Market MWh  DAM LSE Internal LBMP Energy Sales DAM External TC LBMP Energy Sales DAM Bilateral - Internal Bilaterals DAM Bilateral - Importl/Non-LBMP Market Bilaterals DAM Bilateral - Export/Non-LBMP Market Bilaterals DAM Bilateral - Wheel Through Bilaterals  Balancing Energy Market MWh  Balancing Energy LSE Internal LBMP Energy Sales Balancing Energy External TC LBMP Energy Sales Balancing Energy Bilateral - Internal Bilaterals Balancing Energy Bilateral - Importl/Non-LBMP Market Bilaterals Balancing Energy Bilateral - Export/Non-LBMP Market Bilaterals Balancing Energy Bilateral - Wheel Through Bilaterals  Transactions Summary LBMP Internal Bilaterals Import Bilaterals Export Bilaterals Export Bilaterals Wheels Through  Market Share of Total Load Day Ahead Market Balancing Energy +	14,135,019 57% 2% 32% 5% 2% 2% -256,448 -157% 64% 15% 0% 10% -32% 58% 33% 5% 2% 2%	12,565,206 57% 2% 32% 5% 2% 2% -407,284 -132% 39% 8% 4% 7% -26% 57% 34% 5% 2% 2% 2% 2%	13,983,865 55% 1% 34% 5% 2% 2% -509,053 -148% 44% 12% 0% 5% -13% 55% 36% 5% 2% 2% 2%	12,061,475 54% 1% 35% 6% 2% 2% -466,426 -115% 22% 5% 0% 4% -15%  54% 37% 6% 2% 2% 104.0%	12,966,981 58% 1% 33% 4% 2% 2% -666,048 -120% 28% 1% 0% 3% -12% 58% 34% 4% 2% 2% 2%	14,406,180 60% 1% 31% 5% 2% 2% -564,312 -114% 23% 4% 0% 3% -16% 60% 32% 5% 2% 1%	16,505,801 62% 1% 29% 4% 1% 3% -747,473 -100% 18% 3% 0% 1% -22% 62% 30% 5% 2% 2% 2%	15,948,927 61% 1% 29% 5% 2% 3% -853,898 -87% 13% 2% 0% 1% -29% 61% 31% 5% 2% 2% 2%	14,100,695 57% 1% 32% 5% 2% 4% -633,990 -76% 12% 3% 0% 1% -40% 58% 33% 5% 2% 2%	13,252,368 55% 2% 34% 5% 2% 2% -510,721 -102% 26% 5% 0% 4% -33% 56% 36% 5% 2% 1% 104.0% -4.0%	13,042,826 53% 3% 34% 5% 2% 3% -410,072 -108% 45% 5% 0% 7% -49% 56% 36% 5% 2% 1% 103.2%	14,829,403 55% 5% 32% 5% 2% 2% -254,003 -99% 25% -1% 0% 9% -34% 60% 32% 5% 2% 1%

<sup>+</sup> Balancing Energy: Load(MW) purchased at Real Time LBMP.

Virtual Transactions are not reflected in this chart.

Notes: Percent totals may not equal 100% due to rounding.

<sup>\*</sup> The signs for the detail section intuitively reflect the direction of power flow eliminating the use of double negatives when Balancing Energy is negative.

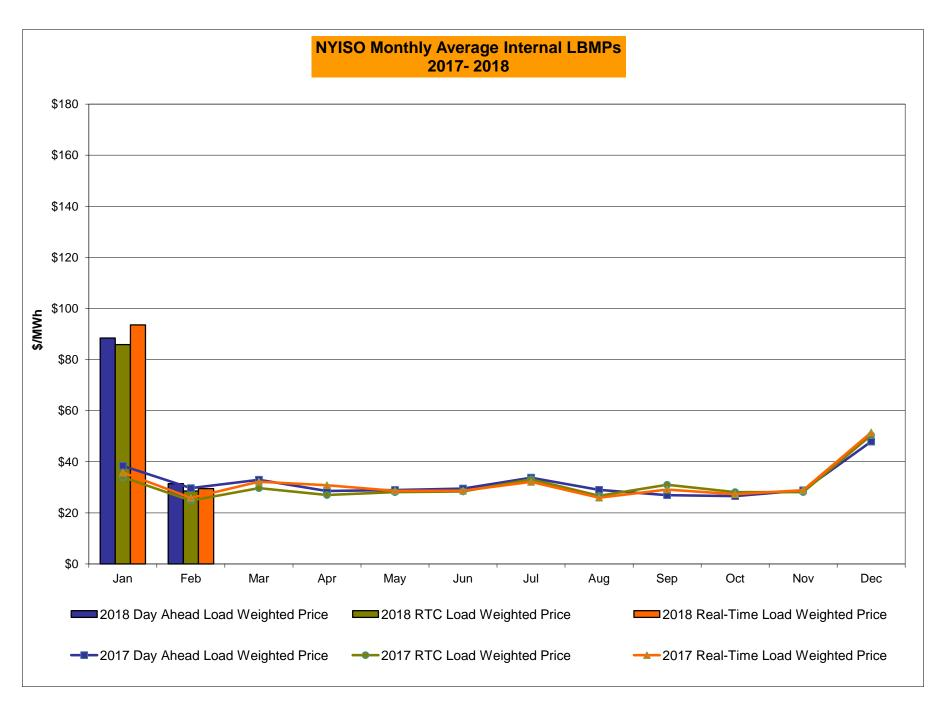
### **NYISO Markets 2018 Energy Statistics**

	<u>January</u>	<u>February</u>	<u>March</u>	<u>April</u>	<u>May</u>	<u>June</u>	<u>July</u>	August September	October November December
DAY AHEAD LBMP									
Price *	\$83.53	\$30.37							
Standard Deviation	\$58.94	\$12.38							
Load Weighted Price **	\$88.42	\$31.44							
RTC LBMP									
Price *	\$81.65	\$27.73							
Standard Deviation	\$60.83	\$11.96							
Load Weighted Price **	\$85.85	\$28.54							
REAL TIME LBMP									
Price *	\$87.94	\$28.50							
Standard Deviation	\$87.41	\$17.36							
Load Weighted Price **	\$93.59	\$29.49							
Average Daily Energy Sendout/Month GWh	463	426							

### **NYISO Markets 2017 Energy Statistics**

	<u>January</u>	<u>February</u>	<u>March</u>	<u>April</u>	<u>May</u>	<u>June</u>	<u>July</u>	August S	<u>September</u>	October	November [	<u>December</u>
DAY AHEAD LBMP Price *	\$37.22	\$28.84	\$32.04	\$27.70	\$27.66	\$27.37	\$31.64	\$27.28	\$25.05	\$25.49	\$27.88	\$45.46
Standard Deviation	\$13.20	\$7.97	\$11.95	\$7.66	\$9.47	\$12.37	\$13.51	\$10.60	\$12.09	\$8.53	\$9.87	\$31.56
Load Weighted Price **	\$38.42	\$29.66	\$32.96	\$28.56	\$28.95	\$29.52	\$33.78	\$29.00	\$26.95	\$26.57	\$28.83	\$47.90
RTC LBMP												
Price *	\$32.87	\$24.09	\$28.86	\$26.19	\$26.19	\$26.40	\$30.84	\$25.26	\$27.97	\$26.91	\$27.35	\$47.75
Standard Deviation	\$14.57	\$9.52	\$13.70	\$10.36	\$21.29	\$14.76	\$18.14	\$13.08	\$27.14	\$13.40	\$10.54	\$37.33
Load Weighted Price **	\$33.96	\$24.81	\$29.67	\$26.98	\$28.10	\$28.39	\$33.13	\$26.65	\$30.98	\$28.13	\$28.15	\$50.39
REAL TIME LBMP												
Price *	\$34.61	\$25.14	\$31.21	\$29.61	\$26.56	\$26.16	\$29.47	\$24.36	\$26.08	\$25.95	\$27.91	\$48.42
Standard Deviation	\$18.20	\$14.21	\$25.02	\$39.82	\$26.11	\$19.00	\$20.25	\$14.03	\$25.72	\$14.49	\$15.86	\$42.66
Load Weighted Price **	\$35.80	\$25.84	\$32.21	\$30.81	\$28.64	\$28.67	\$32.11	\$25.95	\$29.13	\$27.33	\$28.90	\$51.49
Average Daily Energy Sendout/Month GWh	431	418	419	377	383	454	498	477	437	398	403	444

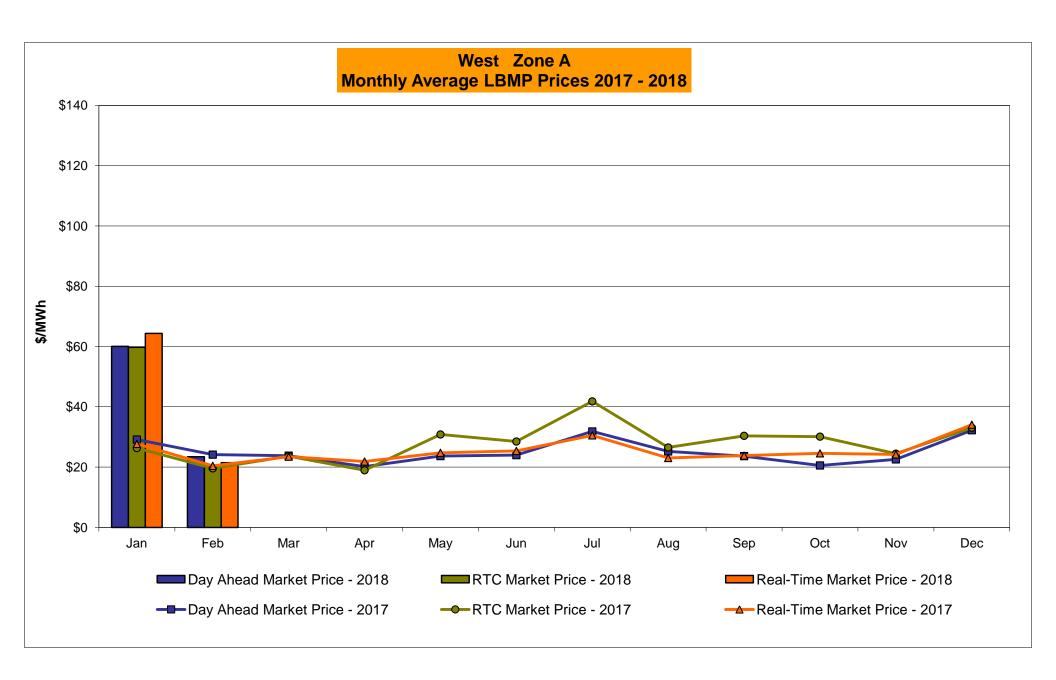
<sup>\*</sup> Average zonal load weighted prices.
\*\* Average zonal load weighted prices, load weighted in each hour.

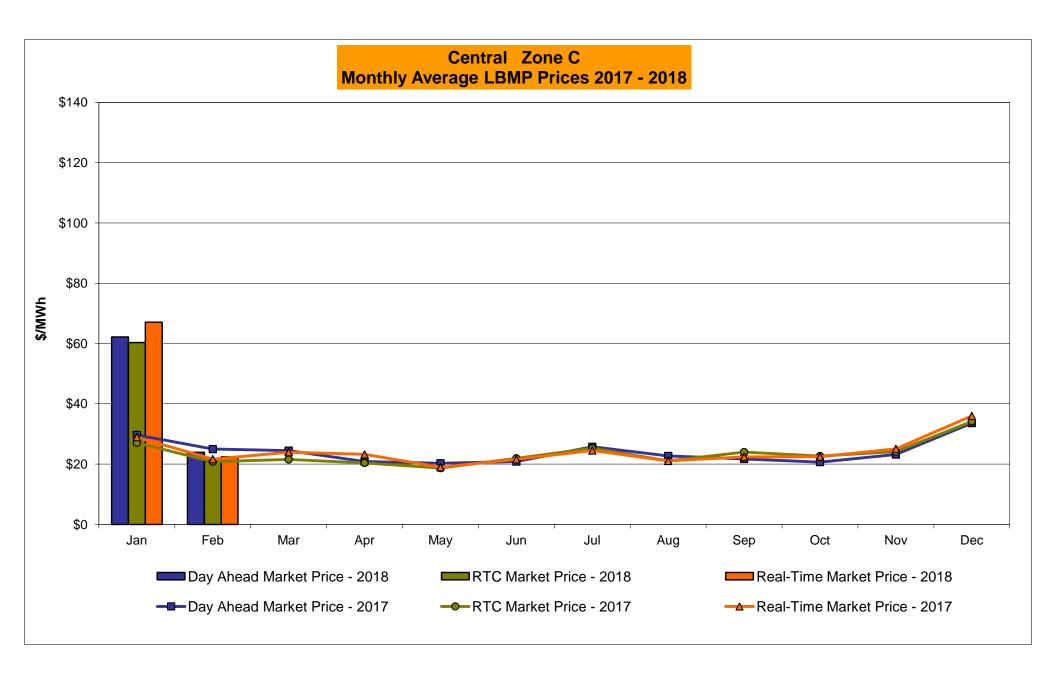


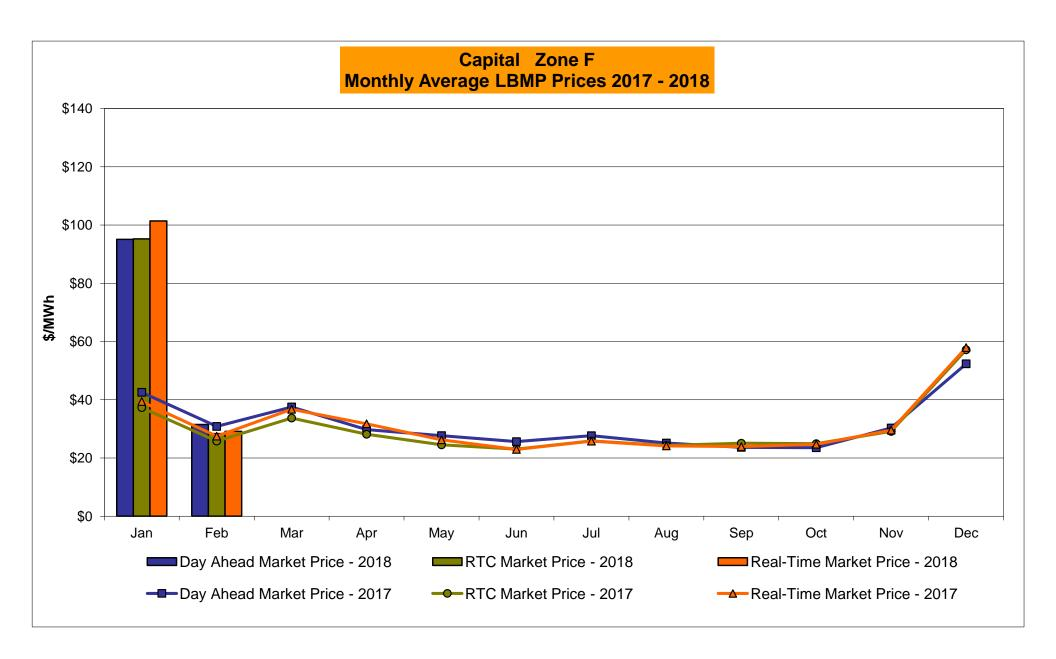
## February 2018 Zonal LBMP Statistics for NYISO (\$/MWh)

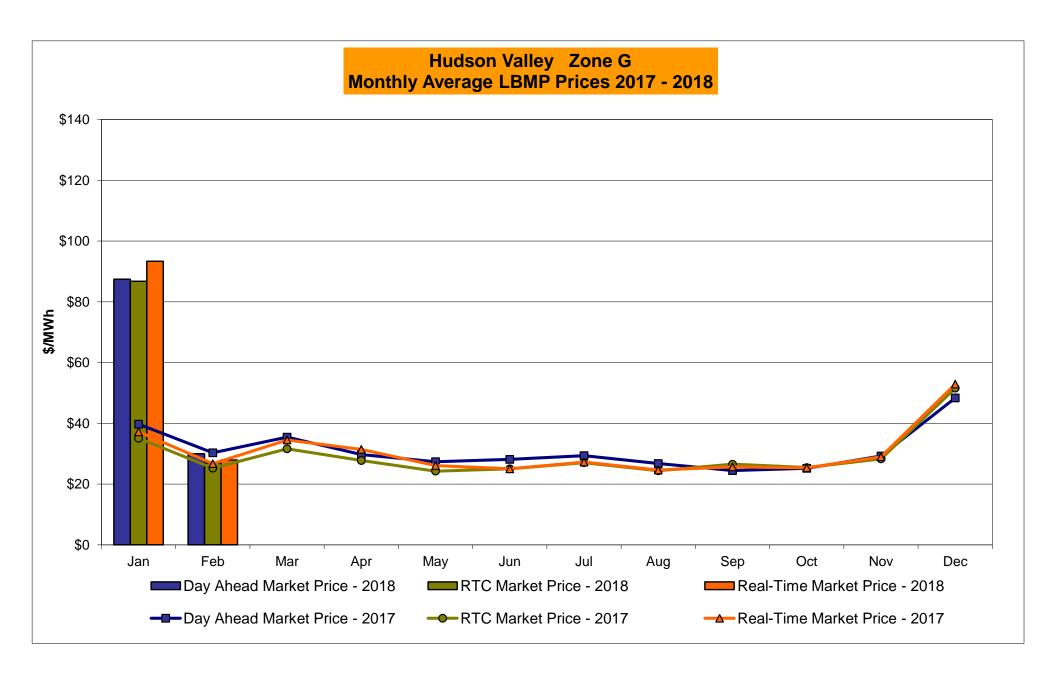
	WEST	GENESEE	NORTH	CENTRAL	MOHAWK VALLEY	CAPITAL	HUDSON VALLEY	MILLWOOD	DUNWOODIE	NEW YORK CITY	LONG ISLAND
	Zone A	Zone B	Zone D	Zone C	Zone E	Zone F	Zone G	Zone H	Zone I	Zone J	Zone K
DAY AHEAD LBMP											
Unweighted Price *	23.46	23.14	20.33	23.91	24.12	31.52	29.98	30.33	31.68	34.05	39.50
Standard Deviation	8.29	8.24	8.40	8.42	8.61	13.90	11.39	11.64	13.99	16.38	17.89
RTC LBMP											
Unweighted Price *	20.05	20.12	19.05	20.98	21.41	28.39	26.90	27.07	27.19	31.45	38.66
Standard Deviation	8.50	8.78	9.33	8.93	9.17	14.02	11.29	11.43	11.85	16.17	33.34
REAL TIME LBMP											
Unweighted Price *	21.48	21.58	20.56	22.43	22.88	29.14	27.94	28.11	28.22	32.89	36.40
Standard Deviation	14.11	14.41	14.49	14.80	15.16	19.17	17.44	17.58	17.93	22.37	23.77
	ONTADIO	HYDRO	HYDRO		NEW	CROSS	NODTUDODT				
	ONTARIO IESO	QUEBEC	HYDRO QUEBEC Import/Export)	РЈМ	NEW ENGLAND		NORTHPORT- NORWALK	NEPTUNE	LINDEN VFT	HUDSON	Dennison
		QUEBEC	QUEBEC	PJM		SOUND		NEPTUNE Controllable	LINDEN VFT Controllable	HUDSON Controllable	Dennison Controllable
		QUEBEC	QUEBEC	PJM <u>Zone P</u>		SOUND CABLE	NORWALK				
DAY AHEAD LBMP	IESO Zone O	QUEBEC (Wheel) ( Zone M	QUEBEC Import/Export) Zone M	Zone P	ENGLAND  Zone N	SOUND CABLE Controllable Line	NORWALK Controllable Line	Controllable Line	Controllable Line	Controllable Line	Controllable Line
Unweighted Price *	<b>Zone O</b> 22.90	QUEBEC (Wheel) ( Zone M 20.79	QUEBEC Import/Export)  Zone M  20.79	<b>Zone P</b> 26.57	<b>Zone N</b> 39.15	SOUND CABLE Controllable Line 38.19	NORWALK Controllable Line 39.14	Controllable Line 35.52	Controllable Line 31.95	Controllable Line 32.00	Controllable Line 19.88
	IESO Zone O	QUEBEC (Wheel) ( Zone M	QUEBEC Import/Export) Zone M	Zone P	ENGLAND  Zone N	SOUND CABLE Controllable Line	NORWALK Controllable Line	Controllable Line	Controllable Line	Controllable Line	Controllable Line
Unweighted Price * Standard Deviation  RTC LBMP	Zone O 22.90 7.99	QUEBEC (Wheel) ( Zone M 20.79 7.95	QUEBEC Import/Export)  Zone M  20.79 7.95	<b>Zone P</b> 26.57 9.16	<b>Zone N</b> 39.15 19.33	SOUND CABLE Controllable Line 38.19 17.99	NORWALK Controllable Line 39.14 18.99	Controllable Line 35.52 17.15	Controllable Line 31.95 13.65	Controllable Line 32.00 13.69	Controllable Line 19.88 8.11
Unweighted Price * Standard Deviation  RTC LBMP Unweighted Price *	22.90 7.99	QUEBEC (Wheel) (  Zone M  20.79 7.95	QUEBEC Import/Export)  Zone M  20.79 7.95	<b>Zone P</b> 26.57 9.16	<b>Zone N</b> 39.15 19.33	SOUND CABLE Controllable Line 38.19 17.99	NORWALK Controllable Line 39.14 18.99	25.06 Controllable Line 35.52 17.15	28.15	28.32 Controllable Line 32.00 13.69	19.88 8.11
Unweighted Price * Standard Deviation  RTC LBMP	Zone O 22.90 7.99	QUEBEC (Wheel) ( Zone M 20.79 7.95	QUEBEC Import/Export)  Zone M  20.79 7.95	<b>Zone P</b> 26.57 9.16	<b>Zone N</b> 39.15 19.33	SOUND CABLE Controllable Line 38.19 17.99	NORWALK Controllable Line 39.14 18.99	Controllable Line 35.52 17.15	Controllable Line 31.95 13.65	Controllable Line 32.00 13.69	Controllable Line 19.88 8.11
Unweighted Price * Standard Deviation  RTC LBMP Unweighted Price * Standard Deviation  REAL TIME LBMP	22.90 7.99 20.05 13.49	QUEBEC (Wheel) (  Zone M  20.79 7.95	QUEBEC Import/Export)  Zone M  20.79 7.95  18.78 14.96	Zone P  26.57 9.16  23.89 13.97	<b>Zone N</b> 39.15 19.33  36.46 22.83	SOUND CABLE Controllable Line 38.19 17.99 38.03 35.15	NORWALK Controllable Line 39.14 18.99 37.75 35.12	25.52 17.15 35.06 30.74	28.15 16.47	28.32 16.62	19.88 8.11 18.93 14.02
Unweighted Price * Standard Deviation  RTC LBMP  Unweighted Price * Standard Deviation	22.90 7.99	QUEBEC (Wheel) (  Zone M  20.79 7.95	QUEBEC Import/Export)  Zone M  20.79 7.95	<b>Zone P</b> 26.57 9.16	<b>Zone N</b> 39.15 19.33	SOUND CABLE Controllable Line 38.19 17.99	NORWALK Controllable Line 39.14 18.99	25.06 Controllable Line 35.52 17.15	28.15	28.32 Controllable Line 32.00 13.69	19.88 8.11

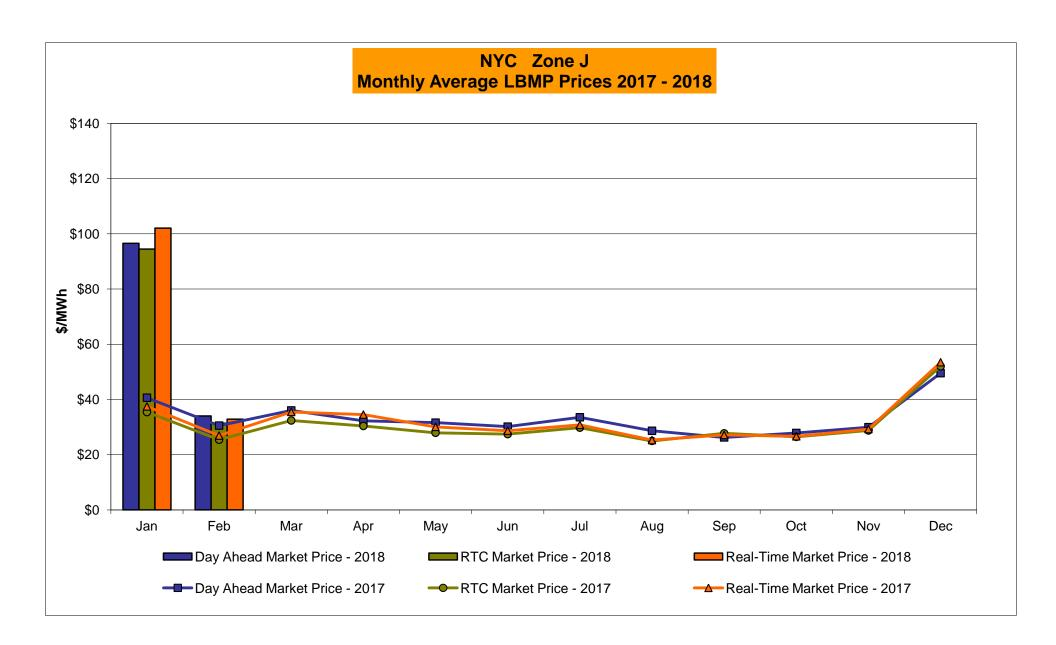
<sup>\*</sup> Straight LBMP averages

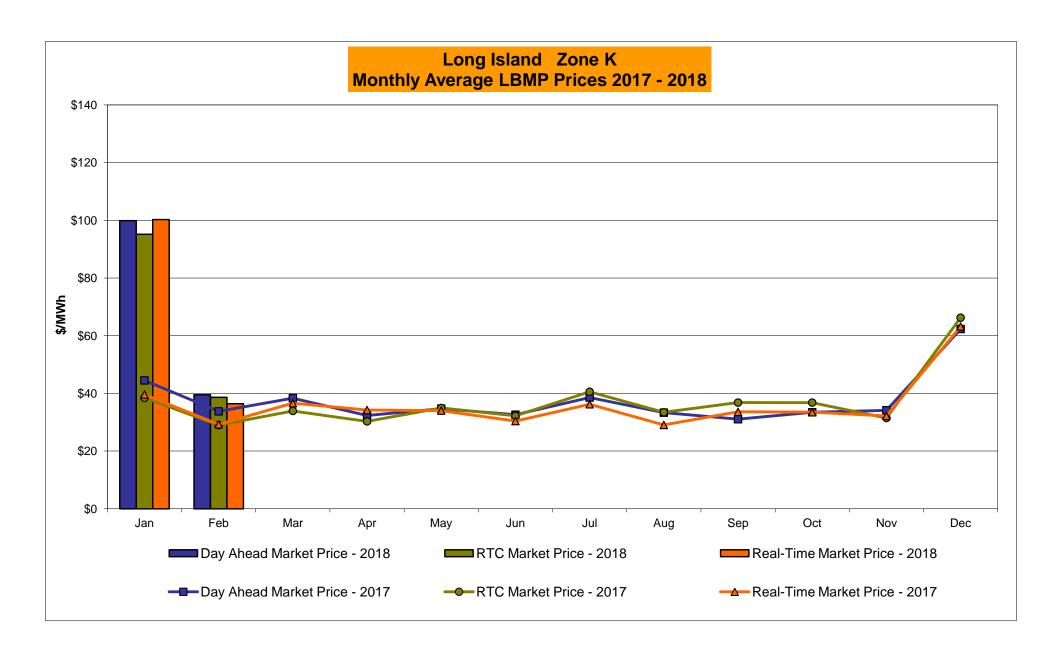


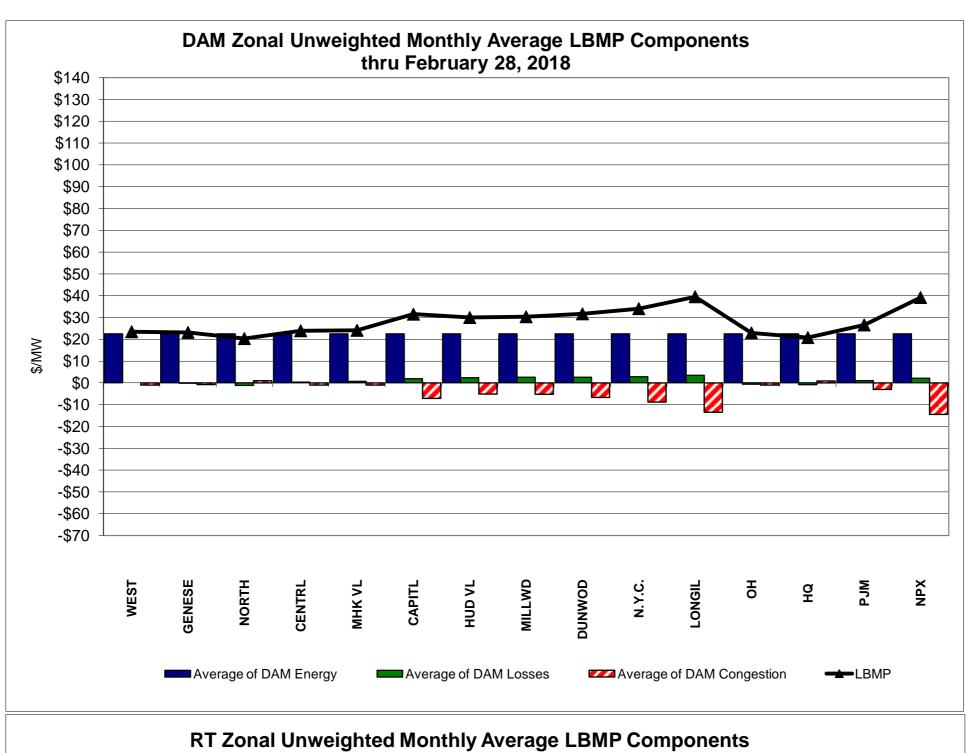


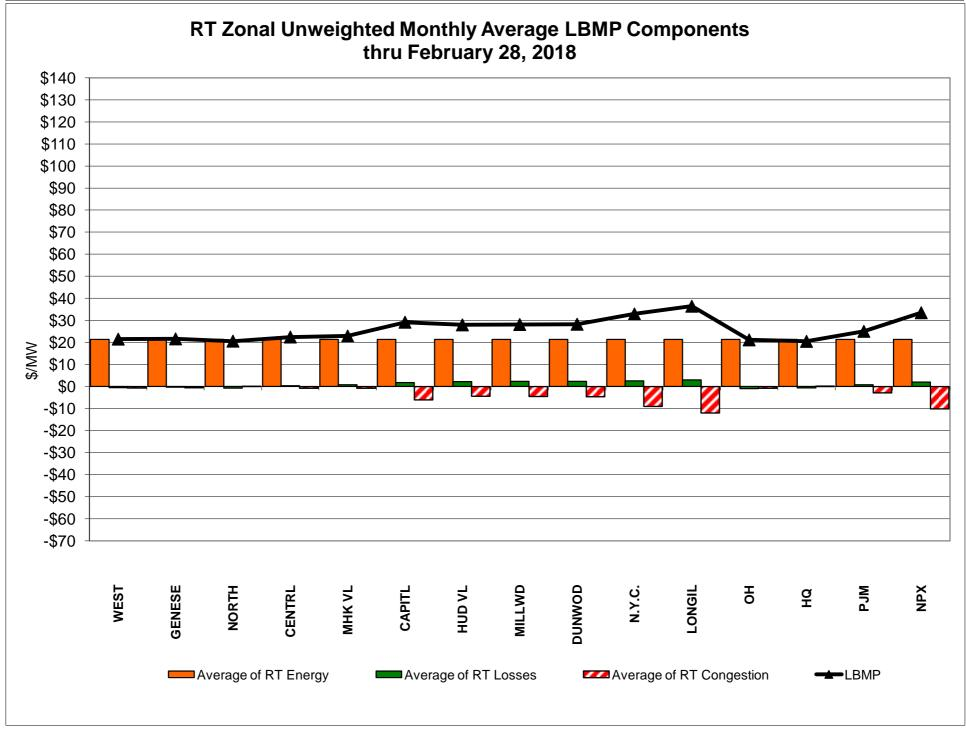




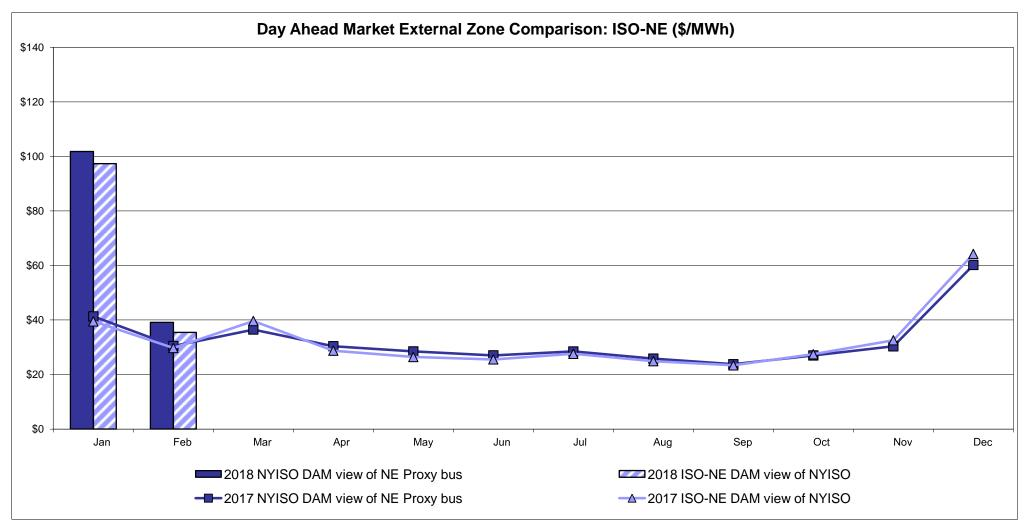


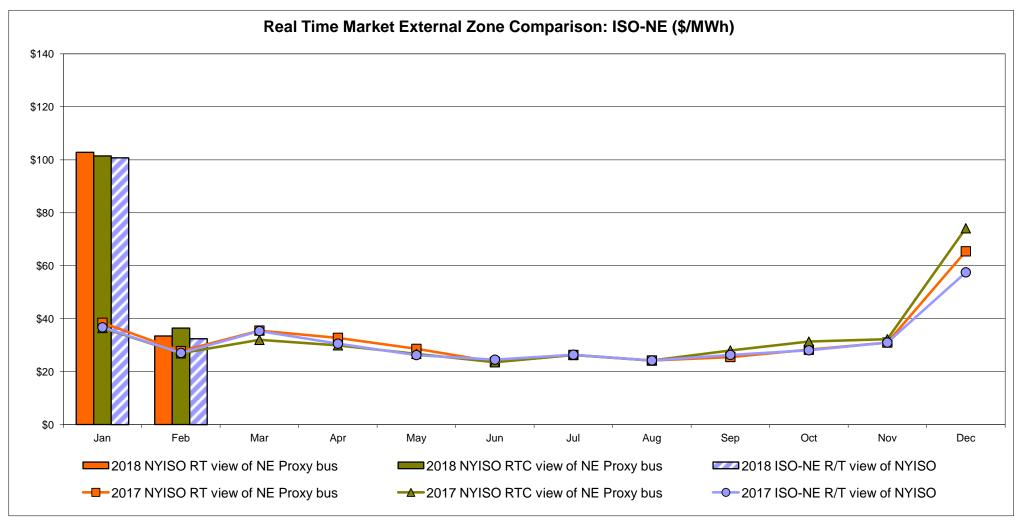




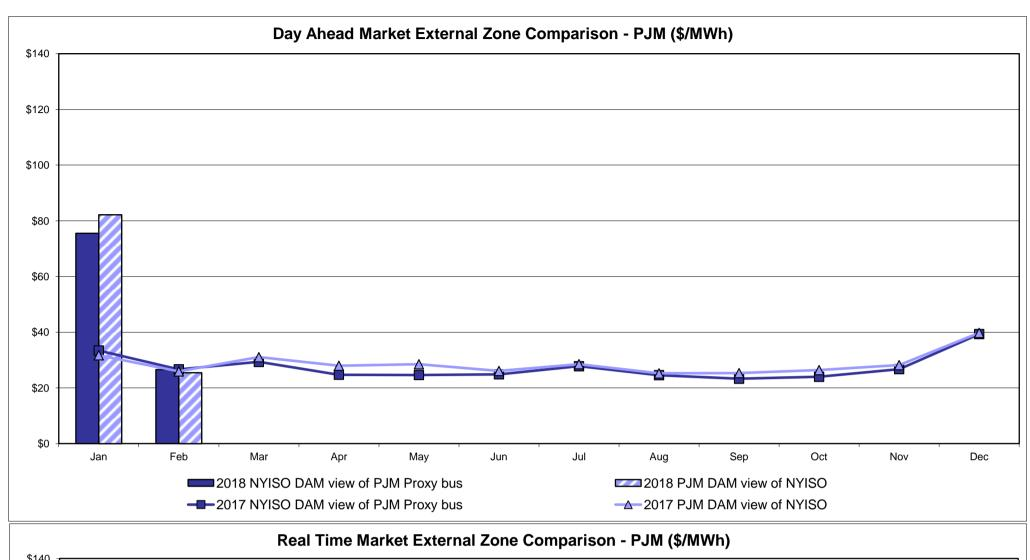


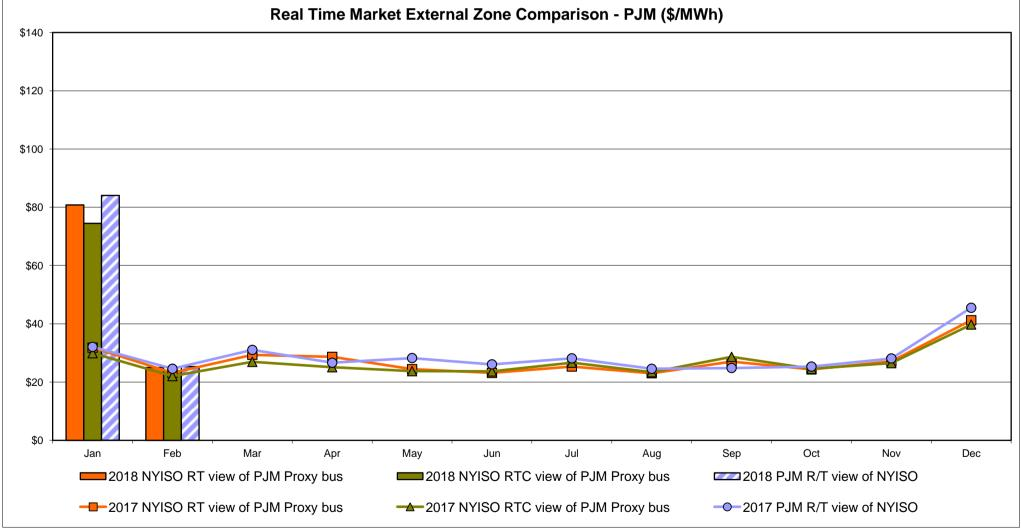
## **External Comparison ISO-New England**



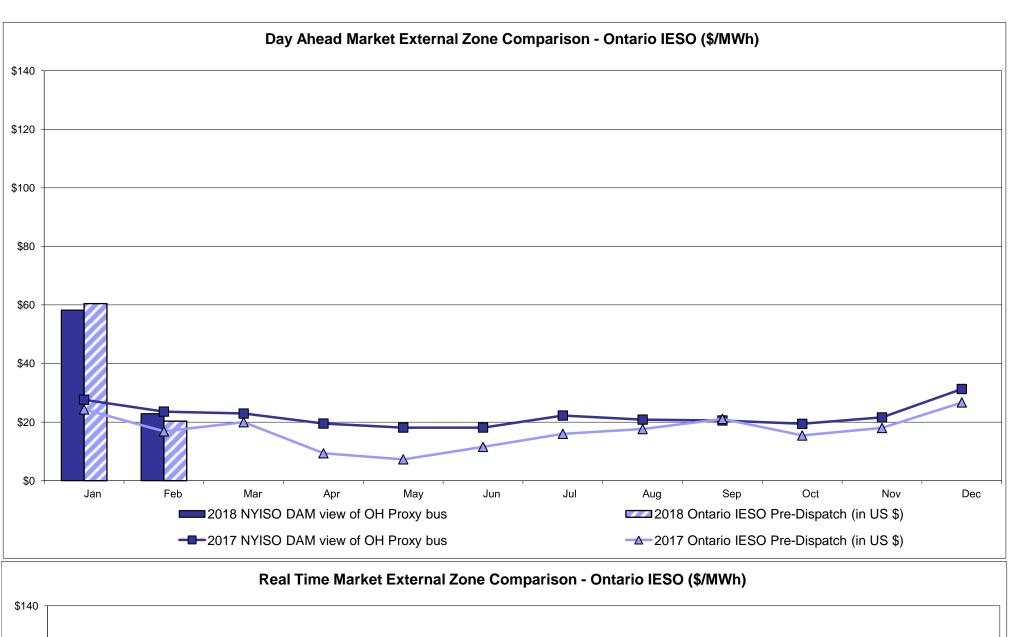


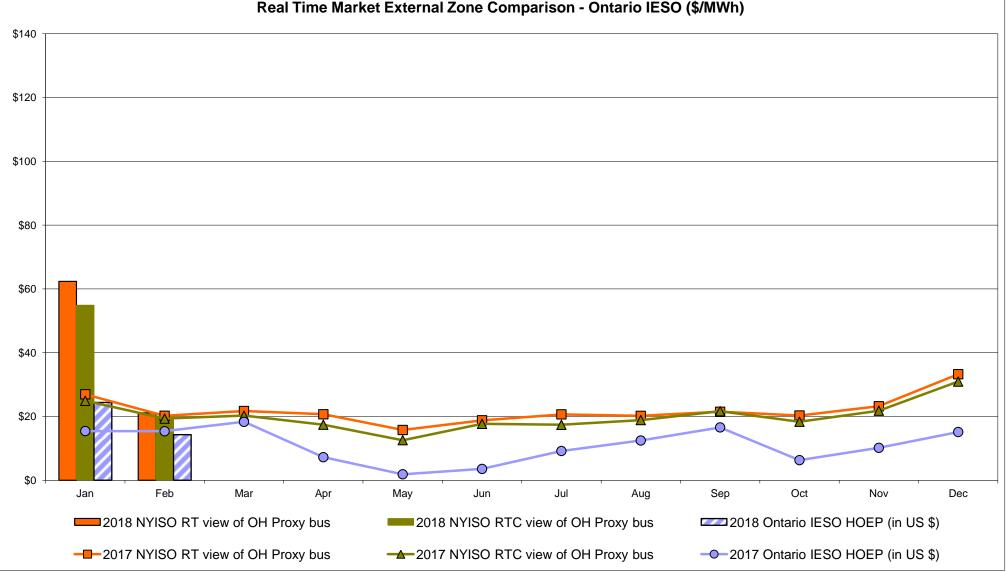
## **External Comparison PJM**





## **External Comparison Ontario IESO**

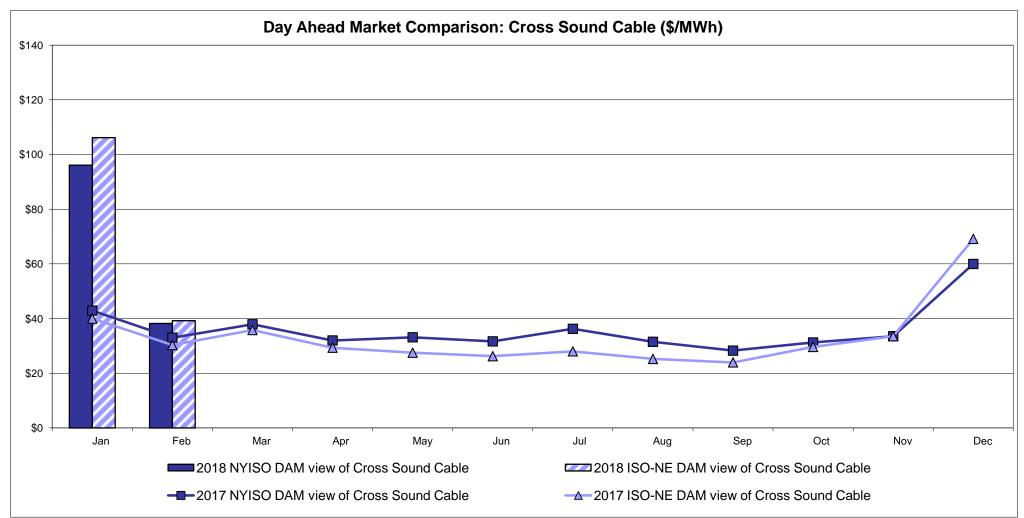


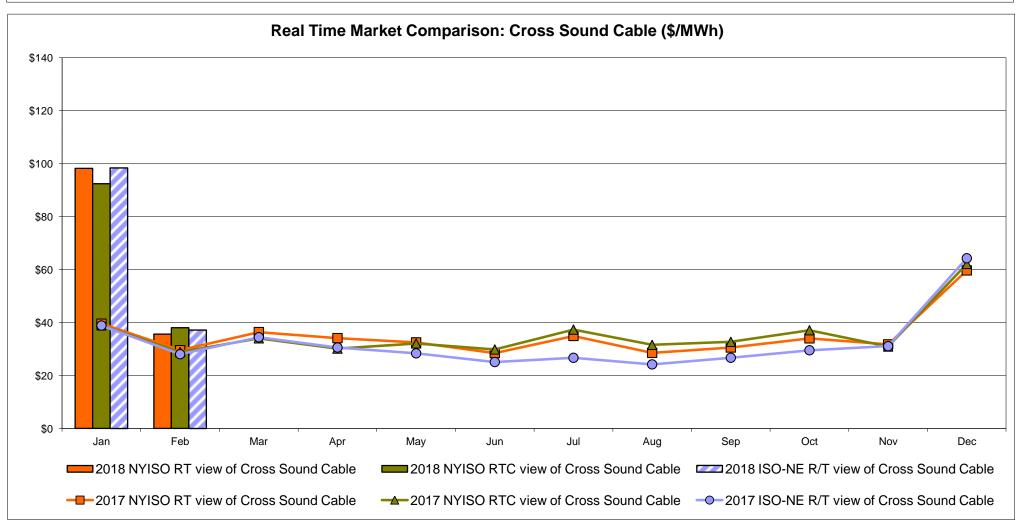


Notes: Exchange factor used for February 2018 was 0.794407372100413 to US

HOEP: Hourly Ontario Energy Price Pre-Dispatch: Projected Energy Price

## **External Controllable Line: Cross Sound Cable (New England)**





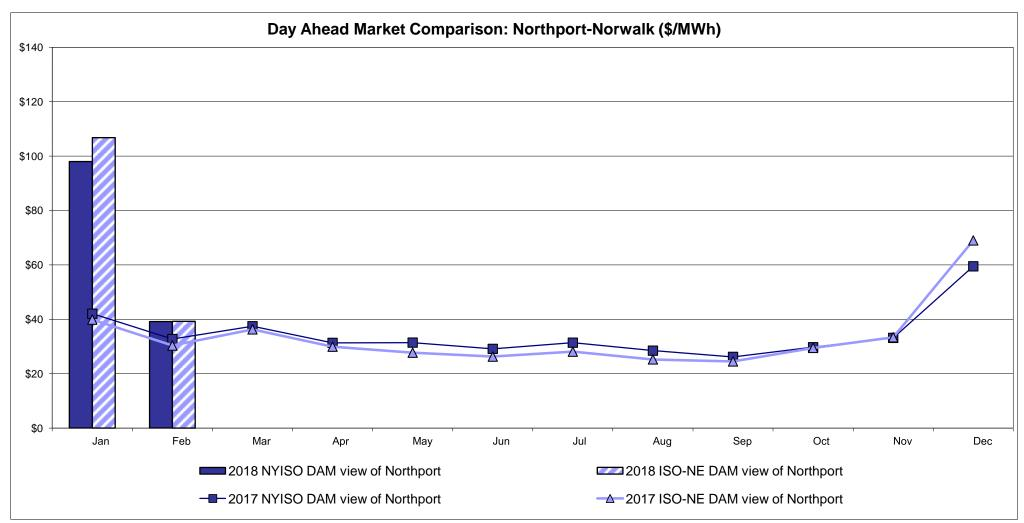
#### Note:

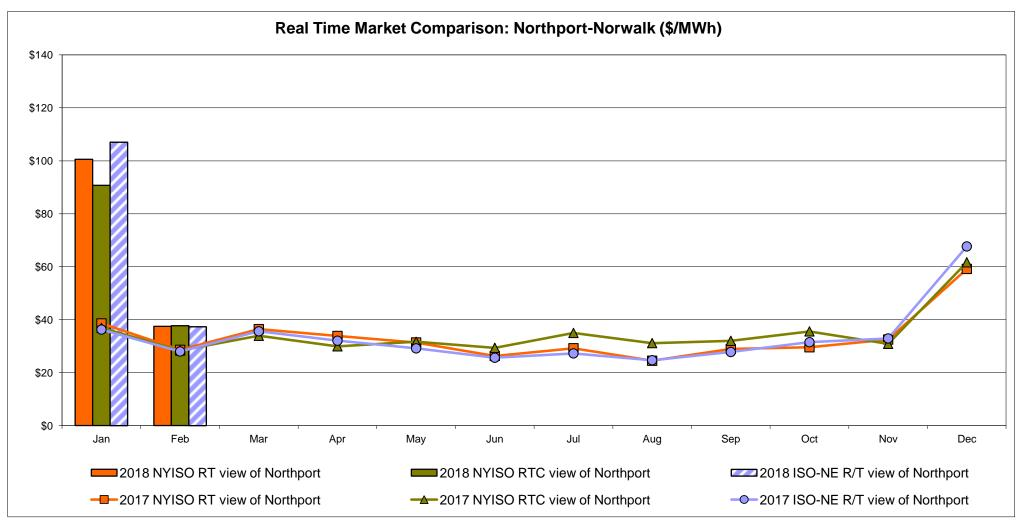
ISO-NE Forecast is an advisory posting @ 18:00 day before.

The DAM and R/T prices at the Shorham 13899 interface are used for ISO-NE.

The DAM and R/T prices at the CSC interface are used for NYISO.

## **External Controllable Line: Northport - Norwalk (New England)**





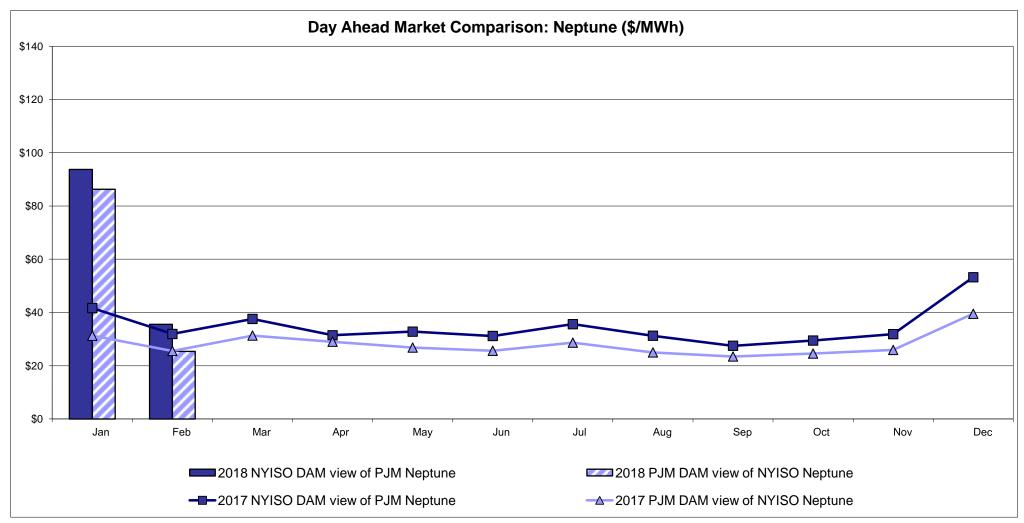
#### Note:

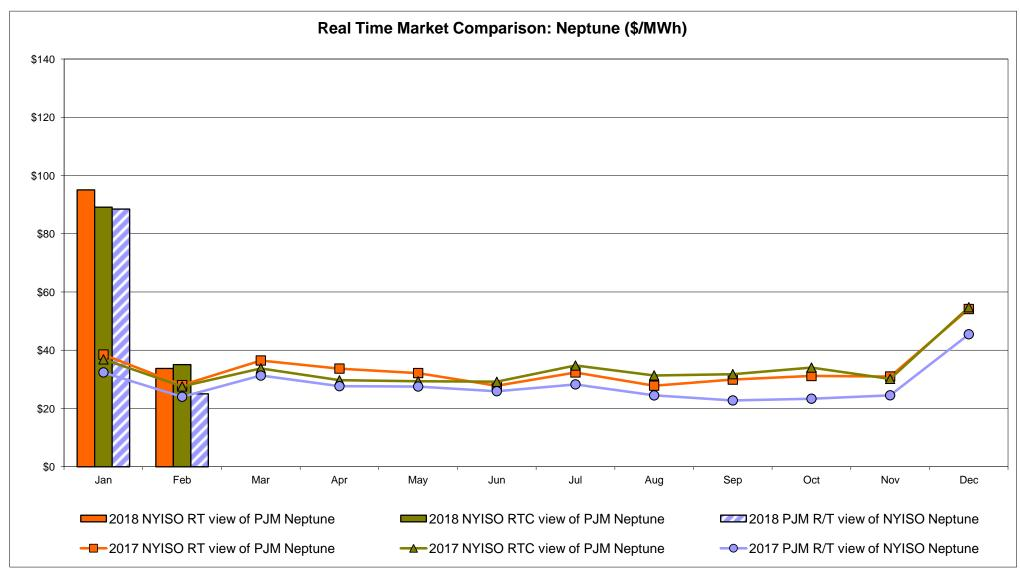
ISO-NE Forecast is an advisory posting @ 18:00 day before.

The DAM and R/T prices at the Northport 138 interface are used for ISO-NE.

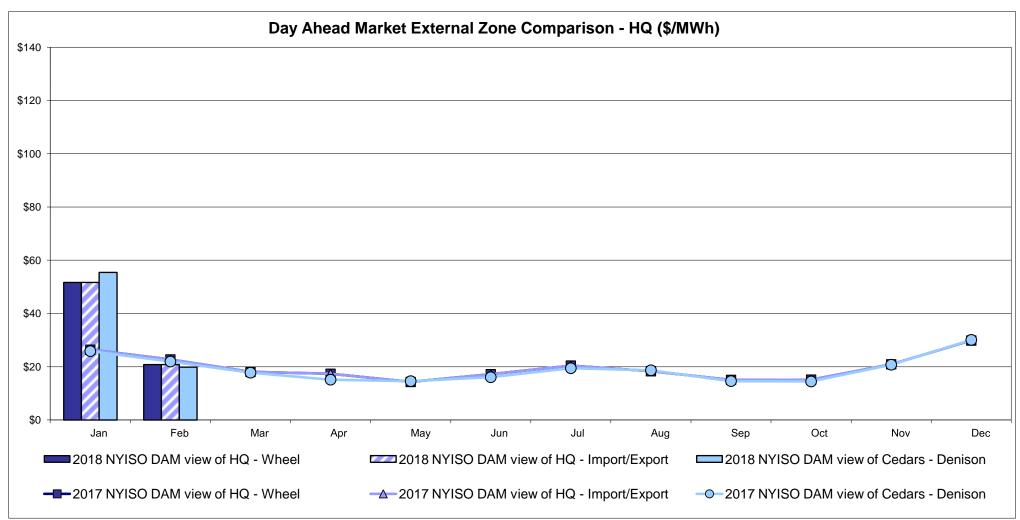
The DAM and R/T prices at the 1385 interface are used for NYISO.

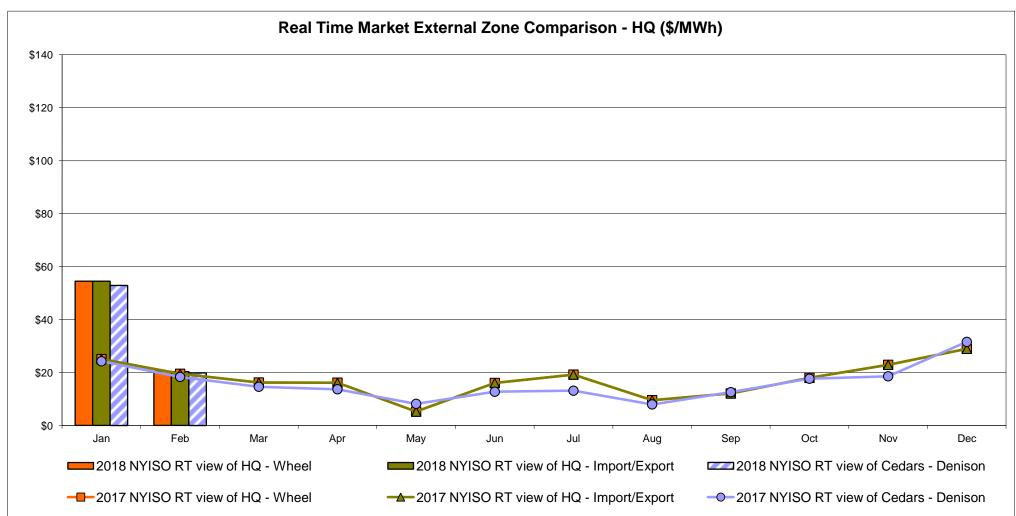
## **External Controllable Line: Neptune (PJM)**





## **External Comparison Hydro-Quebec**

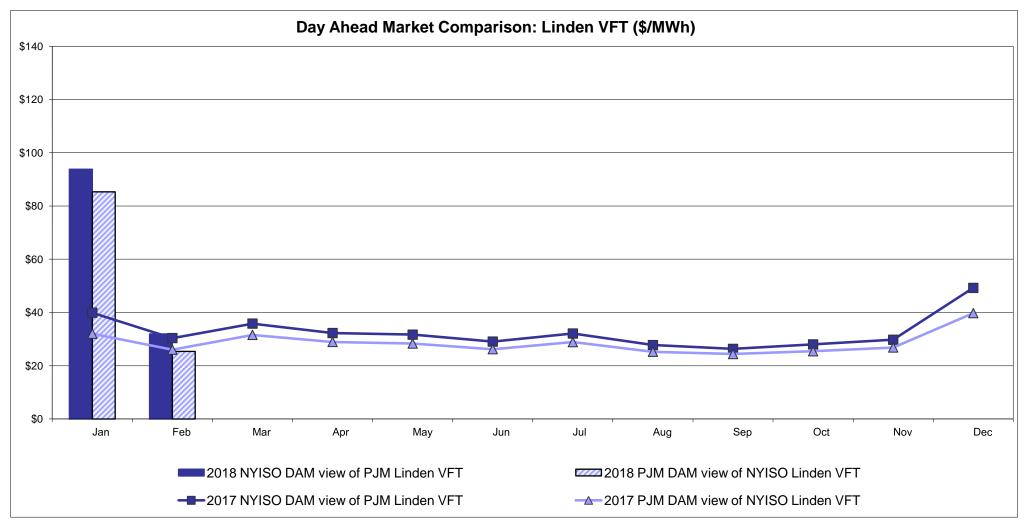


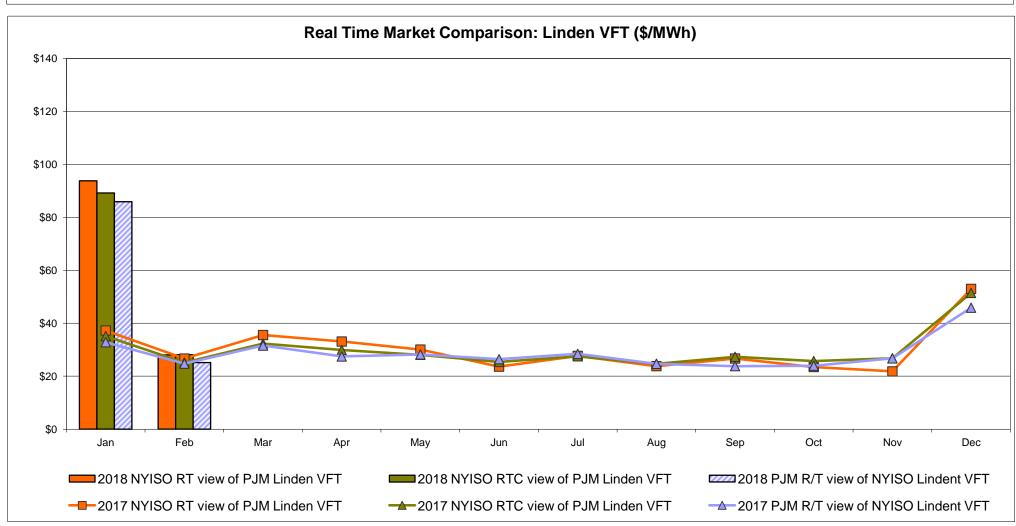


Note:

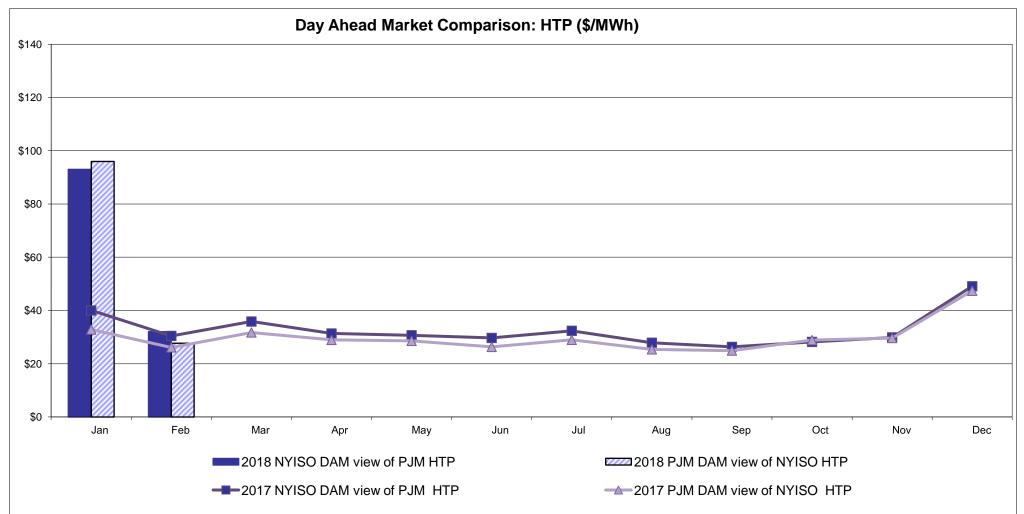
Hydro-Quebec Prices are unavailable.

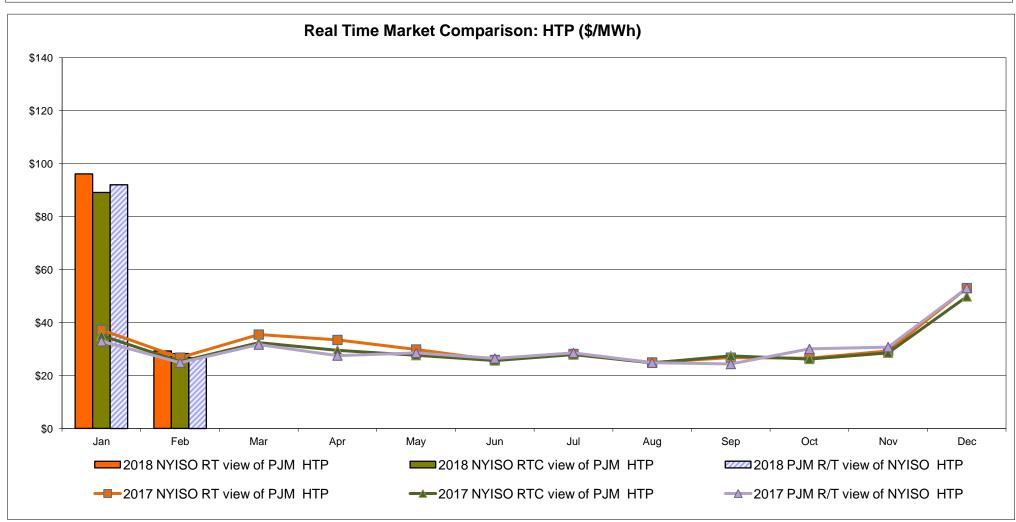
## **External Controllable Line: Linden VFT (PJM)**





## **External Controllable Line: Hudson (PJM)**

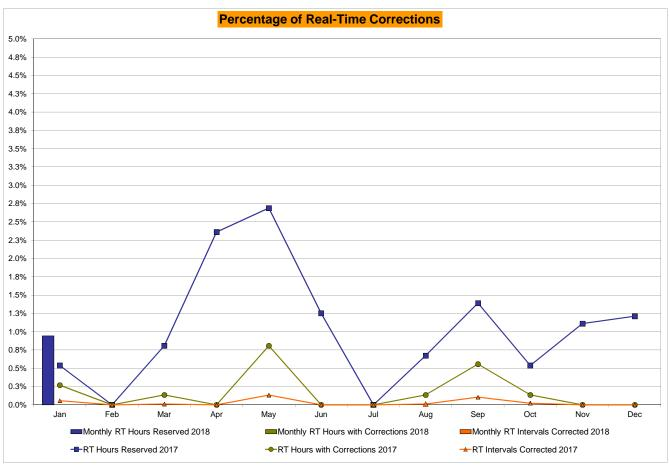




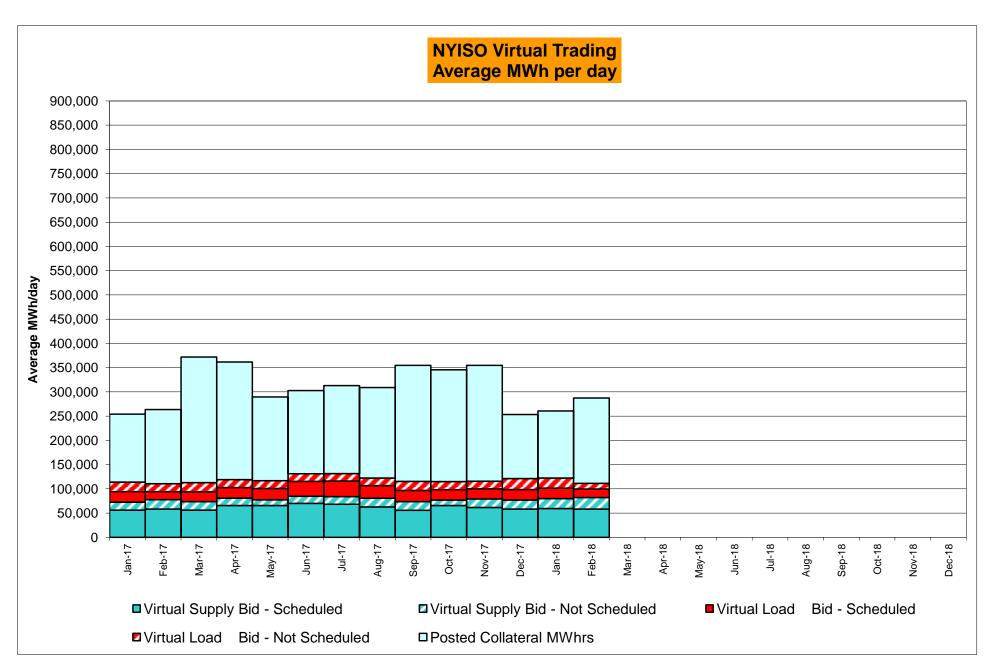
#### **NYISO Real Time Price Correction Statistics**

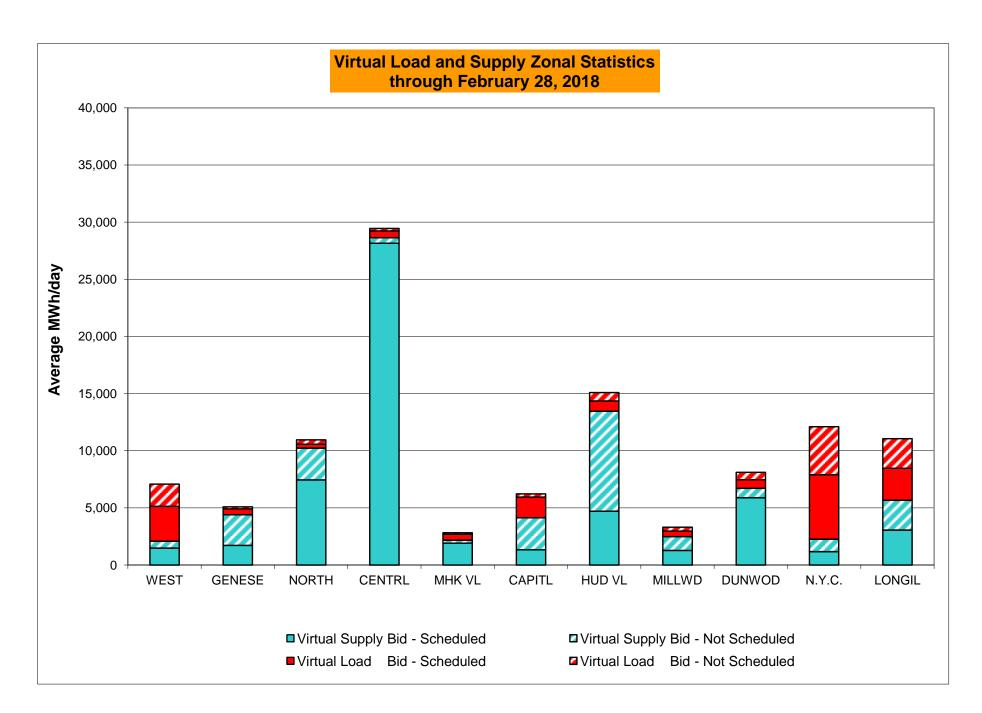
2018 Hour Corrections		<u>January</u>	<u>February</u>	<u>March</u>	<u>April</u>	<u>May</u>	<u>June</u>	<u>July</u>	<u>August</u>	September	<u>October</u>	November	December
Number of hours with corrections	in the month	0	0										
Number of hours	in the month	744	672										
% of hours with corrections	in the month	0.00%	0.00%										
70 of flours with corrections	in the month	0.0070	0.0070										
% of hours with corrections	year-to-date	0.00%	0.00%										
Interval Corrections		_											
Number of intervals corrected	in the month	0	0										
Number of intervals	in the month	9,021	8,112										
% of intervals corrected	in the month	0.00%	0.00%										
% of intervals corrected	year-to-date	0.00%	0.00%										
Hours Reserved													
Number of hours reserved	in the month	7	0										
Number of hours	in the month	744	672										
% of hours reserved	in the month	0.94%	0.00%										
% of hours reserved	year-to-date	0.94%	0.49%										
Days to Correction *	•												
Avg. number of days to correction	in the month	0.00	0.00										
Avg. number of days to correction	year-to-date	0.00	0.00										
Days Without Corrections													
Days without corrections	in the month	31	28										
Days without corrections	year-to-date	31	59										
2017		January	February	March	April	May	.lune	.tutv	August	September	October	November	December
2017 Hour Corrections		<u>January</u>	<u>February</u>	<u>March</u>	<u>April</u>	<u>May</u>	<u>June</u>	<u>July</u>	<u>August</u>	September	<u>October</u>	November	December
Hour Corrections	in the month	<u> </u>	· <u> </u>			<del></del>	·						
Hour Corrections  Number of hours with corrections	in the month	2	0	1	0	6	0	0	1	4	1	0	0
Hour Corrections  Number of hours with corrections  Number of hours	in the month	2 744	0 672	1 743	0 720	6 744	0 720	0 744	1 744	4 720	1 744	0 721	0 744
Hour Corrections  Number of hours with corrections Number of hours % of hours with corrections	in the month in the month	2 744 0.27%	0 672 0.00%	1 743 0.13%	0 720 0.00%	6 744 0.81%	0 720 0.00%	0 744 0.00%	1 744 0.13%	4 720 0.56%	1 744 0.13%	0 721 0.00%	0 744 0.00%
Hour Corrections  Number of hours with corrections Number of hours % of hours with corrections % of hours with corrections	in the month	2 744	0 672	1 743	0 720	6 744	0 720	0 744	1 744	4 720	1 744	0 721	0 744
Hour Corrections  Number of hours with corrections Number of hours % of hours with corrections % of hours with corrections Interval Corrections	in the month in the month year-to-date	2 744 0.27% 0.27%	0 672 0.00% 0.14%	1 743 0.13% 0.14%	0 720 0.00% 0.10%	6 744 0.81% 0.25%	0 720 0.00% 0.21%	0 744 0.00% 0.18%	1 744 0.13% 0.17%	4 720 0.56% 0.21%	1 744 0.13% 0.21%	0 721 0.00% 0.19%	0 744 0.00% 0.17%
Hour Corrections  Number of hours with corrections Number of hours % of hours with corrections % of hours with corrections Interval Corrections Number of intervals corrected	in the month in the month year-to-date	2 744 0.27% 0.27%	0 672 0.00% 0.14%	1 743 0.13% 0.14%	0 720 0.00% 0.10%	6 744 0.81% 0.25%	0 720 0.00% 0.21%	0 744 0.00% 0.18%	1 744 0.13% 0.17%	4 720 0.56% 0.21%	1 744 0.13% 0.21%	0 721 0.00% 0.19%	0 744 0.00% 0.17%
Hour Corrections  Number of hours with corrections Number of hours % of hours with corrections % of hours with corrections Interval Corrections Number of intervals corrected Number of intervals	in the month in the month year-to-date  in the month in the month	2 744 0.27% 0.27% 5 8,983	0 672 0.00% 0.14% 0 8,101	1 743 0.13% 0.14%	0 720 0.00% 0.10% 0 8,745	6 744 0.81% 0.25% 12 9,004	0 720 0.00% 0.21% 0 8,712	0 744 0.00% 0.18% 0 8,968	1 744 0.13% 0.17%	4 720 0.56% 0.21% 9 8,701	1 744 0.13% 0.21% 2 9,006	0 721 0.00% 0.19% 0 8,712	0 744 0.00% 0.17% 0 9,063
Hour Corrections Number of hours with corrections Number of hours % of hours with corrections % of hours with corrections Interval Corrections Number of intervals corrected Number of intervals % of intervals corrected	in the month in the month year-to-date in the month in the month in the month	2 744 0.27% 0.27% 5 8,983 0.06%	0 672 0.00% 0.14% 0 8,101 0.00%	1 743 0.13% 0.14% 1 9,026 0.01%	0 720 0.00% 0.10% 0 8,745 0.00%	6 744 0.81% 0.25% 12 9,004 0.13%	0 720 0.00% 0.21% 0 8,712 0.00%	0 744 0.00% 0.18% 0 8,968 0.00%	1 744 0.13% 0.17% 1 8,980 0.01%	4 720 0.56% 0.21% 9 8,701 0.10%	1 744 0.13% 0.21% 2 9,006 0.02%	0 721 0.00% 0.19% 0 8,712 0.00%	0 744 0.00% 0.17% 0 9,063 0.00%
Hour Corrections  Number of hours with corrections Number of hours % of hours with corrections % of hours with corrections Interval Corrections  Number of intervals corrected Number of intervals % of intervals corrected % of intervals corrected	in the month in the month year-to-date  in the month in the month	2 744 0.27% 0.27% 5 8,983	0 672 0.00% 0.14% 0 8,101	1 743 0.13% 0.14%	0 720 0.00% 0.10% 0 8,745	6 744 0.81% 0.25% 12 9,004	0 720 0.00% 0.21% 0 8,712	0 744 0.00% 0.18% 0 8,968	1 744 0.13% 0.17%	4 720 0.56% 0.21% 9 8,701	1 744 0.13% 0.21% 2 9,006	0 721 0.00% 0.19% 0 8,712	0 744 0.00% 0.17% 0 9,063
Hour Corrections Number of hours with corrections Number of hours % of hours with corrections % of hours with corrections Interval Corrections Number of intervals corrected Number of intervals % of intervals corrected % of intervals corrected Hours Reserved	in the month in the month year-to-date in the month in the month in the month year-to-date	2 744 0.27% 0.27% 5 8,983 0.06% 0.06%	0 672 0.00% 0.14% 0 8,101 0.00% 0.03%	1 743 0.13% 0.14% 1 9,026 0.01% 0.02%	0 720 0.00% 0.10% 0 8,745 0.00% 0.02%	6 744 0.81% 0.25% 12 9,004 0.13% 0.04%	0 720 0.00% 0.21% 0 8,712 0.00% 0.03%	0 744 0.00% 0.18% 0 8,968 0.00% 0.03%	1 744 0.13% 0.17% 1 8,980 0.01% 0.03%	4 720 0.56% 0.21% 9 8,701 0.10% 0.04%	1 744 0.13% 0.21% 2 9,006 0.02% 0.03%	0 721 0.00% 0.19% 0 8,712 0.00% 0.03%	0 744 0.00% 0.17% 0 9,063 0.00% 0.03%
Hour Corrections Number of hours with corrections Number of hours % of hours with corrections % of hours with corrections Interval Corrections Number of intervals corrected Number of intervals % of intervals corrected % of intervals corrected Hours Reserved Number of hours reserved	in the month in the month year-to-date  in the month in the month in the month year-to-date  in the month	2 744 0.27% 0.27% 5 8,983 0.06% 0.06%	0 672 0.00% 0.14% 0 8,101 0.00% 0.03%	1 743 0.13% 0.14% 1 9,026 0.01% 0.02%	0 720 0.00% 0.10% 0 8,745 0.00% 0.02%	6 744 0.81% 0.25% 12 9,004 0.13% 0.04%	0 720 0.00% 0.21% 0 8,712 0.00% 0.03%	0 744 0.00% 0.18% 0 8,968 0.00% 0.03%	1 744 0.13% 0.17% 1 8,980 0.01% 0.03%	4 720 0.56% 0.21% 9 8,701 0.10% 0.04%	1 744 0.13% 0.21% 2 9,006 0.02% 0.03%	0 721 0.00% 0.19% 0 8,712 0.00% 0.03%	0 744 0.00% 0.17% 0 9,063 0.00% 0.03%
Hour Corrections Number of hours with corrections Number of hours % of hours with corrections % of hours with corrections Interval Corrections Number of intervals corrected Number of intervals % of intervals corrected % of intervals corrected Hours Reserved Number of hours reserved Number of hours	in the month in the month year-to-date  in the month in the month in the month year-to-date  in the month the month year-to-date	2 744 0.27% 0.27% 5 8,983 0.06% 0.06%	0 672 0.00% 0.14% 0 8,101 0.00% 0.03%	1 743 0.13% 0.14% 1 9,026 0.01% 0.02%	0 720 0.00% 0.10% 0 8,745 0.00% 0.02%	6 744 0.81% 0.25% 12 9,004 0.13% 0.04%	0 720 0.00% 0.21% 0 8,712 0.00% 0.03%	0 744 0.00% 0.18% 0 8,968 0.00% 0.03% 0	1 744 0.13% 0.17% 1 8,980 0.01% 0.03% 5 744	4 720 0.56% 0.21% 9 8,701 0.10% 0.04%	1 744 0.13% 0.21% 2 9,006 0.02% 0.03% 4 744	0 721 0.00% 0.19% 0 8,712 0.00% 0.03%	0 744 0.00% 0.17% 0 9,063 0.00% 0.03%
Hour Corrections Number of hours with corrections Number of hours % of hours with corrections % of hours with corrections Interval Corrections Number of intervals corrected Number of intervals % of intervals corrected % of intervals corrected Hours Reserved Number of hours reserved	in the month in the month year-to-date  in the month in the month in the month year-to-date  in the month	2 744 0.27% 0.27% 5 8,983 0.06% 0.06%	0 672 0.00% 0.14% 0 8,101 0.00% 0.03%	1 743 0.13% 0.14% 1 9,026 0.01% 0.02%	0 720 0.00% 0.10% 0 8,745 0.00% 0.02%	6 744 0.81% 0.25% 12 9,004 0.13% 0.04%	0 720 0.00% 0.21% 0 8,712 0.00% 0.03%	0 744 0.00% 0.18% 0 8,968 0.00% 0.03%	1 744 0.13% 0.17% 1 8,980 0.01% 0.03%	4 720 0.56% 0.21% 9 8,701 0.10% 0.04%	1 744 0.13% 0.21% 2 9,006 0.02% 0.03%	0 721 0.00% 0.19% 0 8,712 0.00% 0.03%	0 744 0.00% 0.17% 0 9,063 0.00% 0.03%
Hour Corrections Number of hours with corrections Number of hours % of hours with corrections % of hours with corrections Interval Corrections Number of intervals corrected Number of intervals % of intervals corrected % of intervals corrected Hours Reserved Number of hours reserved Number of hours % of hours reserved	in the month in the month year-to-date  in the month in the month in the month year-to-date  in the month the month year-to-date	2 744 0.27% 0.27% 5 8,983 0.06% 0.06%	0 672 0.00% 0.14% 0 8,101 0.00% 0.03%	1 743 0.13% 0.14% 1 9,026 0.01% 0.02%	0 720 0.00% 0.10% 0 8,745 0.00% 0.02%	6 744 0.81% 0.25% 12 9,004 0.13% 0.04%	0 720 0.00% 0.21% 0 8,712 0.00% 0.03%	0 744 0.00% 0.18% 0 8,968 0.00% 0.03% 0	1 744 0.13% 0.17% 1 8,980 0.01% 0.03% 5 744	4 720 0.56% 0.21% 9 8,701 0.10% 0.04%	1 744 0.13% 0.21% 2 9,006 0.02% 0.03% 4 744	0 721 0.00% 0.19% 0 8,712 0.00% 0.03%	0 744 0.00% 0.17% 0 9,063 0.00% 0.03%
Hour Corrections Number of hours with corrections Number of hours % of hours with corrections % of hours with corrections Interval Corrections Number of intervals corrected Number of intervals % of intervals corrected % of intervals corrected Hours Reserved Number of hours reserved Number of hours % of hours reserved % of hours reserved Days to Correction *	in the month in the month year-to-date in the month in the month in the month year-to-date in the month in the month in the month in the month year-to-date	2 744 0.27% 0.27% 5 8,983 0.06% 0.06% 4 744 0.54%	0 672 0.00% 0.14% 0 8,101 0.00% 0.03% 0 672 0.00% 0.28%	1 743 0.13% 0.14% 1 9,026 0.01% 0.02% 6 743 0.81% 0.46%	0 720 0.00% 0.10% 0 8,745 0.00% 0.02% 17 720 2.36% 0.94%	6 744 0.81% 0.25% 12 9,004 0.13% 0.04% 20 744 2.69% 1.30%	0 720 0.00% 0.21% 0 8,712 0.00% 0.03% 9 720 1.25% 1.29%	0 744 0.00% 0.18% 0 8,968 0.00% 0.03% 0 744 0.00% 1.10%	1 744 0.13% 0.17% 1 8,980 0.01% 0.03% 5 744 0.67% 1.05%	4 720 0.56% 0.21% 9 8,701 0.10% 0.04% 10 720 1.39% 1.08%	1 744 0.13% 0.21% 2 9,006 0.02% 0.03% 4 744 0.54% 1.03%	0 721 0.00% 0.19% 0 8,712 0.00% 0.03% 8 721 1.11% 1.04%	0 744 0.00% 0.17% 0 9,063 0.00% 0.03% 9 744 1.21% 1.05%
Hour Corrections Number of hours with corrections Number of hours % of hours with corrections % of hours with corrections Interval Corrections Number of intervals corrected Number of intervals % of intervals corrected % of intervals corrected Hours Reserved Number of hours reserved Number of hours % of hours reserved % of hours reserved Days to Correction * Avg. number of days to corrections	in the month in the month year-to-date in the month in the month in the month year-to-date in the month year-to-date in the month	2 744 0.27% 0.27% 5 8,983 0.06% 0.06% 4 744 0.54% 0.54%	0 672 0.00% 0.14% 0 8,101 0.00% 0.03% 0 672 0.00% 0.28%	1 743 0.13% 0.14%  1 9,026 0.01% 0.02%  6 743 0.81% 0.46% 2.00	0 720 0.00% 0.10% 0 8,745 0.00% 0.02% 17 720 2.36% 0.94%	6 744 0.81% 0.25% 12 9,004 0.13% 0.04% 20 744 2.69% 1.30%	0 720 0.00% 0.21% 0 8,712 0.00% 0.03% 9 720 1.25% 1.29%	0 744 0.00% 0.18% 0 8,968 0.00% 0.03% 0 744 0.00% 1.10%	1 744 0.13% 0.17% 1 8,980 0.01% 0.03% 5 744 0.67% 1.05%	4 720 0.56% 0.21% 9 8,701 0.10% 0.04% 10 720 1.39% 1.08%	1 744 0.13% 0.21% 2 9,006 0.02% 0.03% 4 744 0.54% 1.03%	0 721 0.00% 0.19% 0 8,712 0.00% 0.03% 8 721 1.11% 1.04%	0 744 0.00% 0.17% 0 9,063 0.00% 0.03% 9 744 1.21% 1.05%
Hour Corrections  Number of hours with corrections Number of hours % of hours with corrections % of hours with corrections  Interval Corrections  Number of intervals corrected Number of intervals % of intervals corrected % of intervals corrected Hours Reserved Number of hours reserved Number of hours % of hours reserved % of hours reserved Days to Correction Avg. number of days to correction	in the month in the month year-to-date in the month in the month in the month year-to-date in the month in the month in the month in the month year-to-date	2 744 0.27% 0.27% 5 8,983 0.06% 0.06% 4 744 0.54%	0 672 0.00% 0.14% 0 8,101 0.00% 0.03% 0 672 0.00% 0.28%	1 743 0.13% 0.14% 1 9,026 0.01% 0.02% 6 743 0.81% 0.46%	0 720 0.00% 0.10% 0 8,745 0.00% 0.02% 17 720 2.36% 0.94%	6 744 0.81% 0.25% 12 9,004 0.13% 0.04% 20 744 2.69% 1.30%	0 720 0.00% 0.21% 0 8,712 0.00% 0.03% 9 720 1.25% 1.29%	0 744 0.00% 0.18% 0 8,968 0.00% 0.03% 0 744 0.00% 1.10%	1 744 0.13% 0.17% 1 8,980 0.01% 0.03% 5 744 0.67% 1.05%	4 720 0.56% 0.21% 9 8,701 0.10% 0.04% 10 720 1.39% 1.08%	1 744 0.13% 0.21% 2 9,006 0.02% 0.03% 4 744 0.54% 1.03%	0 721 0.00% 0.19% 0 8,712 0.00% 0.03% 8 721 1.11% 1.04%	0 744 0.00% 0.17% 0 9,063 0.00% 0.03% 9 744 1.21% 1.05%
Hour Corrections Number of hours with corrections Number of hours % of hours with corrections % of hours with corrections Interval Corrections Number of intervals corrected Number of intervals % of intervals corrected % of intervals corrected Hours Reserved Number of hours reserved Number of hours % of hours reserved % of hours reserved Yof hours reserved Days to Correction Avg. number of days to correction Days Without Corrections	in the month in the month year-to-date in the month in the month in the month year-to-date in the month year-to-date in the month year-to-date	2 744 0.27% 0.27% 5 8,983 0.06% 0.06% 4 744 0.54% 0.54%	0 672 0.00% 0.14% 0 8,101 0.00% 0.03% 0 672 0.00% 0.28%	1 743 0.13% 0.14%  1 9,026 0.01% 0.02%  6 743 0.81% 0.46%  2.00 1.67	0 720 0.00% 0.10%  0 8,745 0.00% 0.02%  17 720 2.36% 0.94%  0.00 1.67	6 744 0.81% 0.25% 12 9,004 0.13% 0.04% 20 744 2.69% 1.30% 2.00 1.86	0 720 0.00% 0.21% 0 8,712 0.00% 0.03% 9 720 1.25% 1.29%	0 744 0.00% 0.18% 0 8,968 0.00% 0.03% 0 744 0.00% 1.10% 0.00 1.86	1 744 0.13% 0.17% 1 8,980 0.01% 0.03% 5 744 0.67% 1.05% 0.00 1.63	4 720 0.56% 0.21% 9 8,701 0.10% 0.04% 10 720 1.39% 1.08%	1 744 0.13% 0.21% 2 9,006 0.02% 0.03% 4 744 0.54% 1.03% 1.00 1.38	0 721 0.00% 0.19% 0 8,712 0.00% 0.03% 8 721 1.11% 1.04% 0.00 1.38	0 744 0.00% 0.17% 0 9,063 0.00% 0.03% 9 744 1.21% 1.05% 0.00 1.38
Hour Corrections  Number of hours with corrections Number of hours % of hours with corrections % of hours with corrections  Interval Corrections  Number of intervals corrected Number of intervals % of intervals corrected % of intervals corrected Hours Reserved Number of hours reserved Number of hours % of hours reserved % of hours reserved Days to Correction Avg. number of days to correction	in the month in the month year-to-date in the month in the month in the month year-to-date in the month year-to-date in the month	2 744 0.27% 0.27% 5 8,983 0.06% 0.06% 4 744 0.54% 0.54%	0 672 0.00% 0.14% 0 8,101 0.00% 0.03% 0 672 0.00% 0.28%	1 743 0.13% 0.14%  1 9,026 0.01% 0.02%  6 743 0.81% 0.46% 2.00	0 720 0.00% 0.10% 0 8,745 0.00% 0.02% 17 720 2.36% 0.94%	6 744 0.81% 0.25% 12 9,004 0.13% 0.04% 20 744 2.69% 1.30%	0 720 0.00% 0.21% 0 8,712 0.00% 0.03% 9 720 1.25% 1.29%	0 744 0.00% 0.18% 0 8,968 0.00% 0.03% 0 744 0.00% 1.10%	1 744 0.13% 0.17% 1 8,980 0.01% 0.03% 5 744 0.67% 1.05%	4 720 0.56% 0.21% 9 8,701 0.10% 0.04% 10 720 1.39% 1.08%	1 744 0.13% 0.21% 2 9,006 0.02% 0.03% 4 744 0.54% 1.03%	0 721 0.00% 0.19% 0 8,712 0.00% 0.03% 8 721 1.11% 1.04%	0 744 0.00% 0.17% 0 9,063 0.00% 0.03% 9 744 1.21% 1.05%

<sup>\*</sup> Calendar days from reservation date.

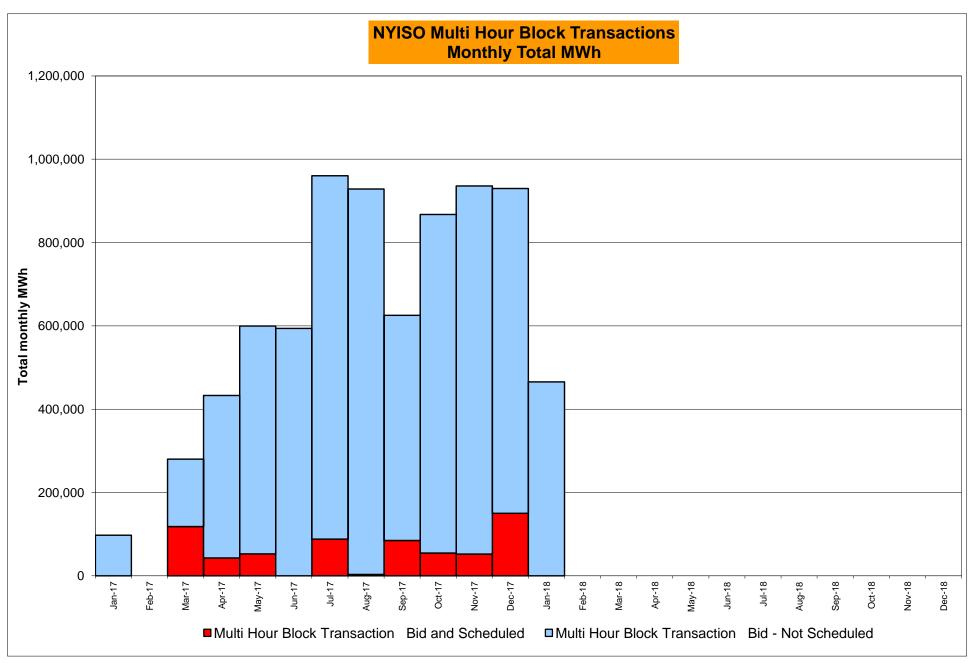


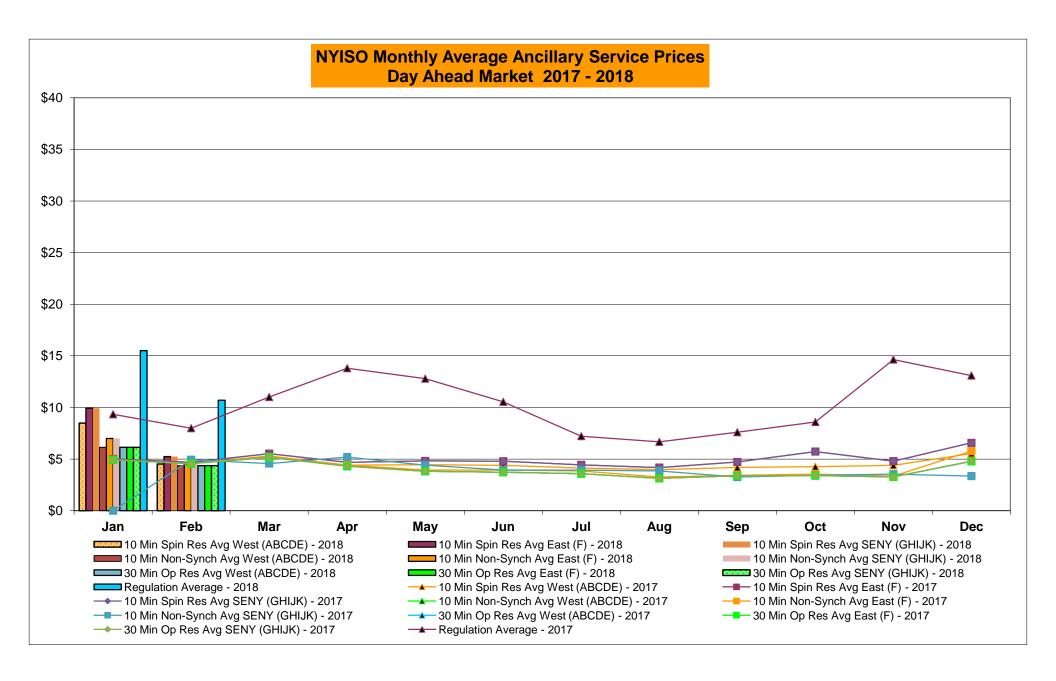


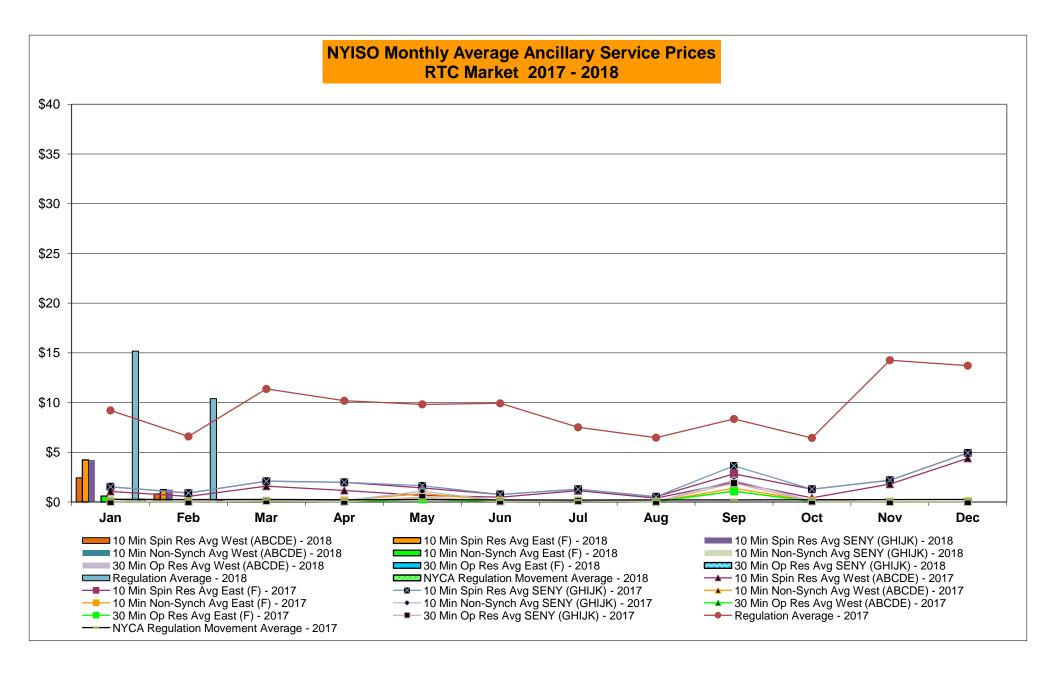


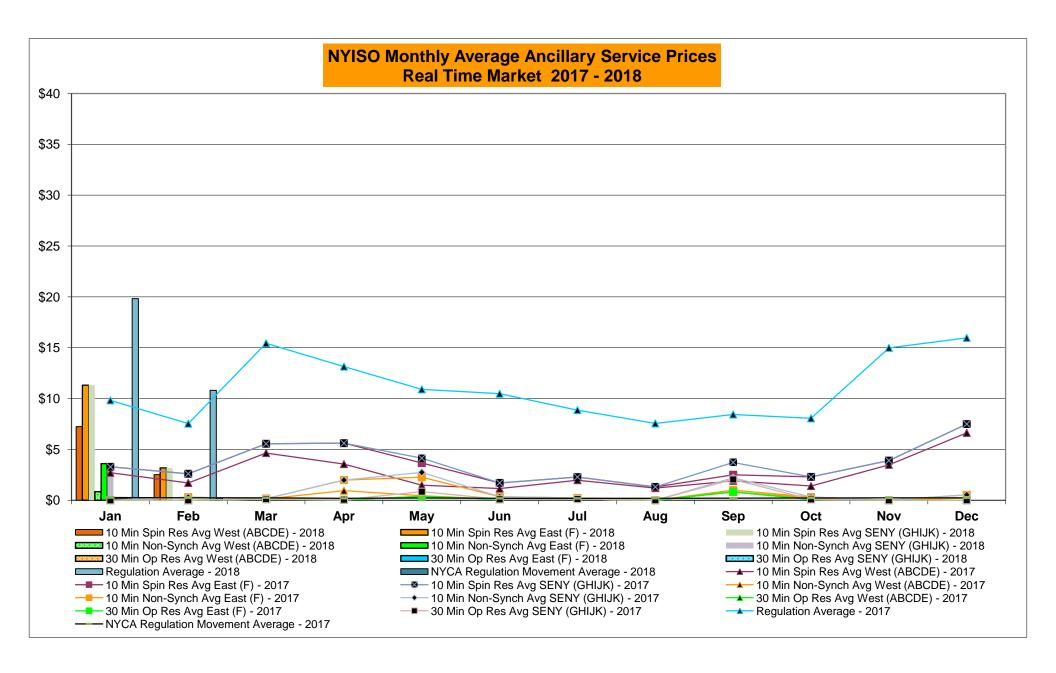


#### Virtual Load and Supply Zonal Statistics (Average MWh/day) - 2018 **Virtual Supply Bid Virtual Load Bid Virtual Supply Bid Virtual Load Bid Virtual Supply Bid Virtual Load Bid** Not Not Not Not Not Not Date Scheduled Scheduled Scheduled Scheduled Zone Date Scheduled Scheduled Scheduled Scheduled Zone Date Scheduled Scheduled Scheduled Scheduled Zone DUNWOD WEST MHK VL 1,938 427 Jan-18 456 2,040 Jan-18 1,509 2,215 Jan-18 4,761 4,241 763 266 1,795 620 5,891 Feb-18 3,058 1,941 1,478 603 Feb-18 512 130 1,910 269 Feb-18 742 658 824 Mar-18 Mar-18 Mar-18 Apr-18 Apr-18 Apr-18 May-18 May-18 May-18 Jun-18 Jun-18 Jun-18 Jul-18 Jul-18 Jul-18 Aug-18 Aug-18 Aug-18 Sep-18 Sep-18 Sep-18 Oct-18 Oct-18 Oct-18 Nov-18 Nov-18 Nov-18 Dec-18 Dec-18 Dec-18 GENESE Jan-18 554 310 3,772 2,739 CAPITL 1,751 N.Y.C. 1,359 Jan-18 2,291 1,887 2,212 Jan-18 4,302 5,885 704 1,822 Feb-18 525 172 1,723 2,671 Feb-18 5,644 1,086 Feb-18 269 1,331 2,799 4,187 1,181 Mar-18 Mar-18 Mar-18 Apr-18 Apr-18 Apr-18 May-18 May-18 May-18 Jun-18 Jun-18 Jun-18 Jul-18 Jul-18 Jul-18 Aug-18 Aug-18 Aug-18 Sep-18 Sep-18 Sep-18 Oct-18 Oct-18 Oct-18 Nov-18 Nov-18 Nov-18 Dec-18 Dec-18 Dec-18 NORTH 274 282 8,259 3,265 HUD VL LONGIL 1,932 Jan-18 Jan-18 1,562 1,285 5,029 7,218 Jan-18 3,335 3,714 1,622 2,591 Feb-18 352 369 7,449 2,777 Feb-18 888 740 4,703 8,761 Feb-18 2,800 3,061 2,605 Mar-18 Mar-18 Mar-18 Apr-18 Apr-18 Apr-18 May-18 May-18 May-18 Jun-18 Jun-18 Jun-18 Jul-18 Jul-18 Jul-18 Aug-18 Aug-18 Aug-18 Sep-18 Sep-18 Sep-18 Oct-18 Oct-18 Oct-18 Nov-18 Nov-18 Nov-18 Dec-18 Dec-18 Dec-18 CENTRL Jan-18 983 434 28,975 647 MILLWD Jan-18 923 988 2,033 757 NYISO Jan-18 21,542 20,854 59,437 20,478 Feb-18 595 215 28,161 483 Feb-18 486 337 1,284 1,197 Feb-18 17,423 11,608 58,172 24,075 Mar-18 Mar-18 Mar-18 Apr-18 Apr-18 Apr-18 May-18 May-18 May-18 Jun-18 Jun-18 Jun-18 Jul-18 Jul-18 Jul-18 Aug-18 Aug-18 Aug-18 Sep-18 Sep-18 Sep-18 Oct-18 Oct-18 Oct-18 Nov-18 Nov-18 Nov-18 Dec-18 Dec-18 Dec-18



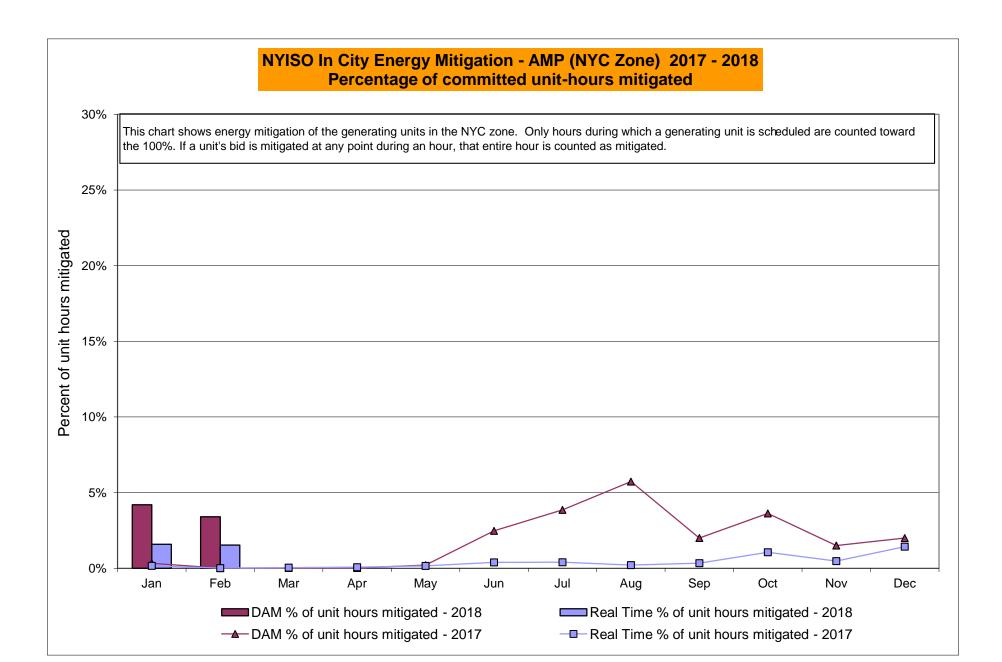


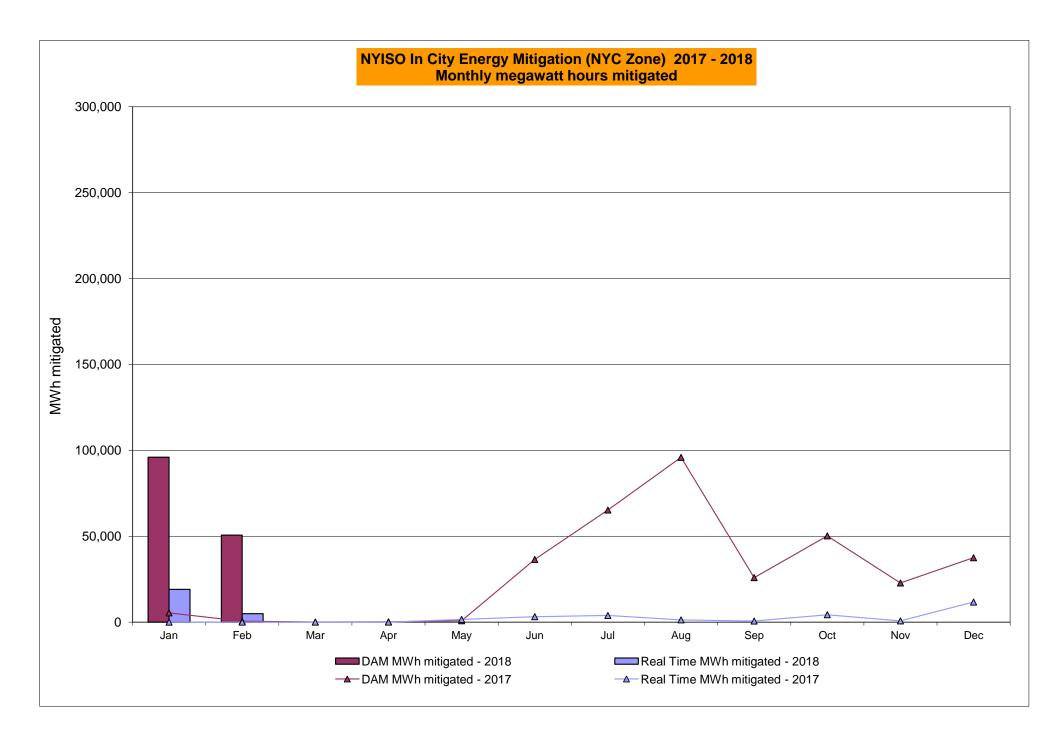


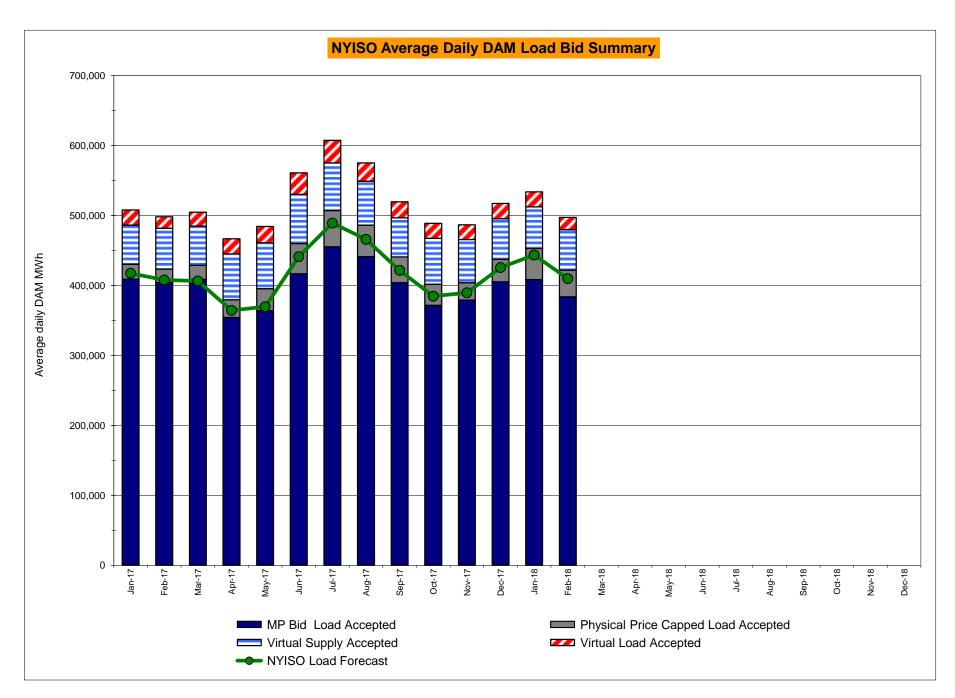


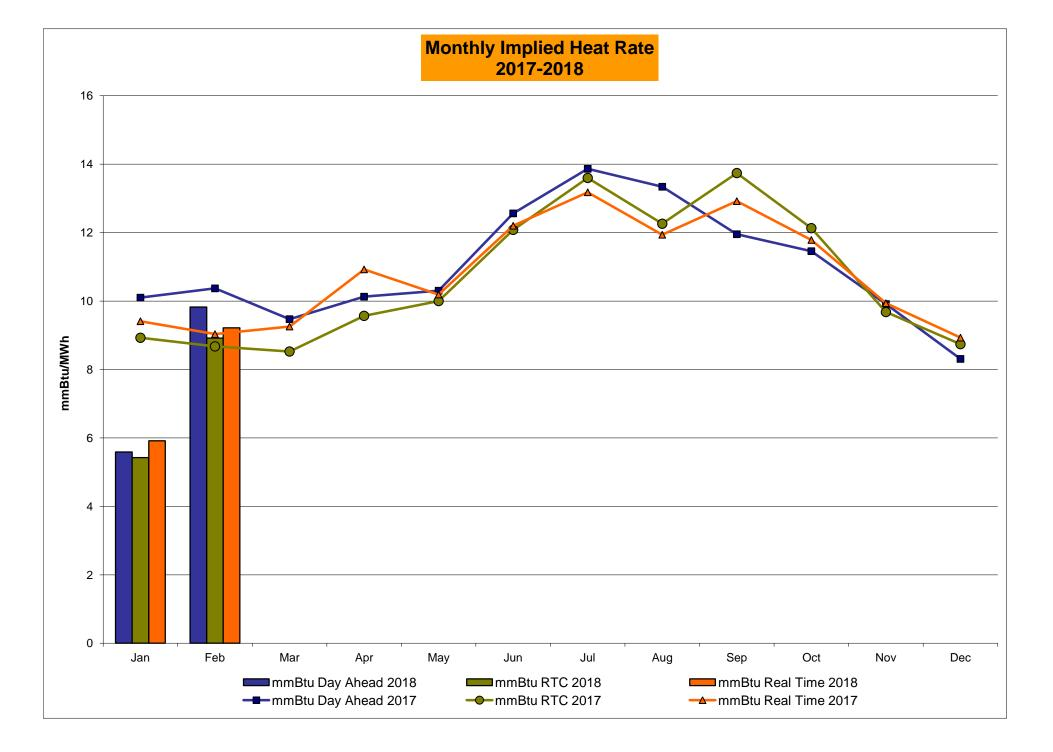
## NYISO Markets Ancillary Services Statistics - Unweighted Price (\$/MWH)

<u>2018</u>	<u>January</u>	<u>February</u>	<u>March</u>	<u>April</u>	<u>May</u>	<u>June</u>	<u>July</u>	<u>August</u>	September	<u>October</u>	November	<u>December</u>
Day Ahead Market												
10 Min Spin SENY (GHIJK)	9.93	5.24										
10 Min Spin East (F)	9.93	5.24										
10 Min Spin West (ABCDE)	8.49	4.53										
10 Min Non Synch SENY (GHIJK)	6.99	4.54										
10 Min Non Synch East (F)	6.99	4.54										
10 Min Non Synch West (ABCDE)	6.15	4.36										
30 Min SENY (GHIJK)	6.14	4.36										
30 Min East (F)	6.14	4.36										
30 Min West (ABCDE)	6.14	4.36										
Regulation	15.51	10.70										
RTC Market												
10 Min Spin SENY (GHIJK)	4.23	1.24										
10 Min Spin East (F)	4.23	1.24										
10 Min Spin West (ABCDE)	2.43	0.82										
10 Min Non Synch SENY (GHIJK)	0.59	0.03										
10 Min Non Synch East (F)	0.59	0.03										
10 Min Non Synch West (ABCDE)	0.08	0.02										
30 Min SENY (GHIJK)	0.08	0.02										
30 Min East (F)	0.08	0.02										
30 Min West (ABCDE)	0.08	0.02										
Regulation	15.17	10.40										
NYCA Regulation Movement	0.26	0.21										
NYCA Regulation Movement	0.26	0.21										
Real Time Market												
10 Min Spin SENY (GHIJK)	11.31	3.19										
10 Min Spin East (F)	11.31	3.19										
10 Min Spin West (ABCDE)	7.24	2.52										
10 Min Non Synch SENY (GHIJK)	3.61	0.01										
10 Min Non Synch East (F)	3.61	0.01										
10 Min Non Synch West (ABCDE)	0.85	0.00										
30 Min SENY (GHIJK)	0.13	0.00										
30 Min East (F)	0.13	0.00										
30 Min West (ABCDE)	0.13	0.00										
Regulation	19.82	10.82										
NYCA Regulation Movement	0.24	0.21										
c	J											
<u>2017</u>	<u>January</u>	<u>February</u>	<u>March</u>	<u>April</u>	<u>May</u>	<u>June</u>	<u>July</u>	<u>August</u>	<u>September</u>	<u>October</u>	November	<u>December</u>
			<u>March</u>	<u>April</u>	<u>May</u>	<u>June</u>	<u>July</u>	<u>August</u>	<u>September</u>	October	November	<u>December</u>
<u>2017</u>			<u>March</u> 5.04	<u>April</u> 6.31	<u>May</u> 4.93	<u>June</u> 4.62	<u>July</u> 6.41	<u>August</u> 7.12	September 5.57	October 5.37	November 4.83	<u>December</u> 4.89
2017 Day Ahead Market	January	<u>February</u>										·
2017  Day Ahead Market  10 Min Spin SENY (GHIJK)	<u>January</u> 5.01	February 5.38	5.04	6.31	4.93	4.62	6.41	7.12	5.57	5.37	4.83	4.89
2017  Day Ahead Market  10 Min Spin SENY (GHIJK)  10 Min Spin East (F)	<u>January</u> 5.01 5.01	<u>February</u> 5.38 5.38	5.04 5.04	6.31 6.31	4.93 4.93	4.62 4.62	6.41 6.41	7.12 7.12	5.57 5.57	5.37 5.37	4.83 4.83	4.89 4.89
2017  Day Ahead Market  10 Min Spin SENY (GHIJK)  10 Min Spin East (F)  10 Min Spin West (ABCDE)	<u>January</u> 5.01 5.01 4.94	February 5.38 5.38 5.25	5.04 5.04 4.84	6.31 6.31 5.60	4.93 4.93 4.77	4.62 4.62 4.52	6.41 6.41 5.78	7.12 7.12 6.20	5.57 5.57 5.14	5.37 5.37 4.89	4.83 4.83 4.50	4.89 4.89 4.73
2017  Day Ahead Market  10 Min Spin SENY (GHIJK)  10 Min Spin East (F)  10 Min Spin West (ABCDE)  10 Min Non Synch SENY (GHIJK)	<u>January</u> 5.01 5.01 4.94 4.94	<u>February</u> 5.38 5.38 5.25 5.25	5.04 5.04 4.84 4.88	6.31 6.31 5.60 5.80	4.93 4.93 4.77 4.83	4.62 4.62 4.52 4.36	6.41 6.41 5.78 6.34	7.12 7.12 6.20 7.07	5.57 5.57 5.14 5.52	5.37 5.37 4.89 5.09	4.83 4.83 4.50 4.43	4.89 4.89 4.73 4.49
2017  Day Ahead Market  10 Min Spin SENY (GHIJK)  10 Min Spin East (F)  10 Min Spin West (ABCDE)  10 Min Non Synch SENY (GHIJK)  10 Min Non Synch East (F)	January 5.01 5.01 4.94 4.94 4.94	5.38 5.38 5.25 5.25 5.25	5.04 5.04 4.84 4.88 4.88	6.31 6.31 5.60 5.80 5.80	4.93 4.93 4.77 4.83 4.83	4.62 4.62 4.52 4.36 4.36	6.41 6.41 5.78 6.34 6.34	7.12 7.12 6.20 7.07 7.07	5.57 5.57 5.14 5.52 5.52	5.37 5.37 4.89 5.09 5.09	4.83 4.83 4.50 4.43 4.43	4.89 4.89 4.73 4.49 4.49
2017  Day Ahead Market  10 Min Spin SENY (GHIJK)  10 Min Spin East (F)  10 Min Spin West (ABCDE)  10 Min Non Synch SENY (GHIJK)  10 Min Non Synch East (F)  10 Min Non Synch West (ABCDE)	January 5.01 5.01 4.94 4.94 4.94 4.92	5.38 5.38 5.25 5.25 5.25 5.25 5.25	5.04 5.04 4.84 4.88 4.88 4.84	6.31 6.31 5.60 5.80 5.80 5.58	4.93 4.93 4.77 4.83 4.83 4.68	4.62 4.62 4.52 4.36 4.36 4.32	6.41 6.41 5.78 6.34 6.34 5.72	7.12 7.12 6.20 7.07 7.07 6.15	5.57 5.57 5.14 5.52 5.52 5.10	5.37 5.37 4.89 5.09 5.09 4.82	4.83 4.83 4.50 4.43 4.43 4.39	4.89 4.89 4.73 4.49 4.49 4.43
2017  Day Ahead Market  10 Min Spin SENY (GHIJK)  10 Min Spin East (F)  10 Min Spin West (ABCDE)  10 Min Non Synch SENY (GHIJK)  10 Min Non Synch East (F)  10 Min Non Synch West (ABCDE)  30 Min SENY (GHIJK)	January 5.01 5.01 4.94 4.94 4.92 4.92	5.38 5.38 5.25 5.25 5.25 5.20 5.20	5.04 5.04 4.84 4.88 4.88 4.84 4.84	6.31 6.31 5.60 5.80 5.80 5.58 5.58	4.93 4.93 4.77 4.83 4.83 4.68 4.67	4.62 4.62 4.52 4.36 4.36 4.32 4.32	6.41 6.41 5.78 6.34 6.34 5.72 5.70	7.12 7.12 6.20 7.07 7.07 6.15 6.15	5.57 5.57 5.14 5.52 5.52 5.10 5.10	5.37 5.37 4.89 5.09 5.09 4.82 4.82	4.83 4.83 4.50 4.43 4.43 4.39 4.39	4.89 4.89 4.73 4.49 4.43 4.43
2017  Day Ahead Market  10 Min Spin SENY (GHIJK)  10 Min Spin East (F)  10 Min Spin West (ABCDE)  10 Min Non Synch SENY (GHIJK)  10 Min Non Synch East (F)  10 Min Non Synch West (ABCDE)  30 Min SENY (GHIJK)  30 Min SENY (GHIJK)	January 5.01 5.01 4.94 4.94 4.92 4.92 4.92	5.38 5.38 5.25 5.25 5.25 5.20 5.20 5.20	5.04 5.04 4.84 4.88 4.88 4.84 4.84	6.31 6.31 5.60 5.80 5.58 5.58 5.58	4.93 4.93 4.77 4.83 4.83 4.68 4.67 4.67	4.62 4.62 4.52 4.36 4.36 4.32 4.32 4.32	6.41 6.41 5.78 6.34 6.34 5.72 5.70	7.12 7.12 6.20 7.07 7.07 6.15 6.15	5.57 5.57 5.14 5.52 5.52 5.10 5.10	5.37 5.37 4.89 5.09 5.09 4.82 4.82 4.82	4.83 4.83 4.50 4.43 4.43 4.39 4.39	4.89 4.89 4.73 4.49 4.49 4.43 4.43
Day Ahead Market  10 Min Spin SENY (GHIJK)  10 Min Spin East (F)  10 Min Spin West (ABCDE)  10 Min Non Synch SENY (GHIJK)  10 Min Non Synch East (F)  10 Min Non Synch West (ABCDE)  30 Min SENY (GHIJK)  30 Min SENY (GHIJK)  30 Min East (F)  30 Min West (ABCDE)  Regulation	January 5.01 5.01 4.94 4.94 4.92 4.92 4.92 4.92	5.38 5.38 5.25 5.25 5.25 5.20 5.20 5.20 5.20	5.04 5.04 4.84 4.88 4.88 4.84 4.84 4.84	6.31 6.31 5.60 5.80 5.80 5.58 5.58 5.58	4.93 4.93 4.77 4.83 4.83 4.68 4.67 4.67	4.62 4.62 4.52 4.36 4.36 4.32 4.32 4.32 4.32	6.41 6.41 5.78 6.34 6.34 5.72 5.70 5.70	7.12 7.12 6.20 7.07 7.07 6.15 6.15 6.15	5.57 5.57 5.14 5.52 5.52 5.10 5.10 5.10	5.37 5.37 4.89 5.09 5.09 4.82 4.82 4.82 4.82	4.83 4.83 4.50 4.43 4.43 4.39 4.39 4.39 4.39	4.89 4.89 4.73 4.49 4.49 4.43 4.43 4.43
2017  Day Ahead Market  10 Min Spin SENY (GHIJK)  10 Min Spin East (F)  10 Min Spin West (ABCDE)  10 Min Non Synch SENY (GHIJK)  10 Min Non Synch East (F)  10 Min Non Synch West (ABCDE)  30 Min SENY (GHIJK)  30 Min SENY (GHIJK)  30 Min East (F)  30 Min West (ABCDE)  Regulation  RTC Market	5.01 5.01 4.94 4.94 4.92 4.92 4.92 4.92 4.92 9.34	5.38 5.38 5.25 5.25 5.25 5.20 5.20 5.20 5.20 8.19	5.04 5.04 4.84 4.88 4.88 4.84 4.84 4.84 8.05	6.31 5.60 5.80 5.80 5.58 5.58 5.58 7.93	4.93 4.93 4.77 4.83 4.83 4.68 4.67 4.67 6.11	4.62 4.62 4.52 4.36 4.36 4.32 4.32 4.32 4.32 7.00	6.41 6.41 5.78 6.34 6.34 5.72 5.70 5.70 8.19	7.12 7.12 6.20 7.07 7.07 6.15 6.15 6.15 8.61	5.57 5.57 5.14 5.52 5.52 5.10 5.10 5.10 7.00	5.37 5.37 4.89 5.09 5.09 4.82 4.82 4.82 4.82 8.57	4.83 4.83 4.50 4.43 4.43 4.39 4.39 4.39 7.77	4.89 4.89 4.73 4.49 4.43 4.43 4.43 4.43 13.80
Day Ahead Market  10 Min Spin SENY (GHIJK)  10 Min Spin East (F)  10 Min Spin West (ABCDE)  10 Min Non Synch SENY (GHIJK)  10 Min Non Synch East (F)  10 Min Non Synch West (ABCDE)  30 Min SENY (GHIJK)  30 Min East (F)  30 Min West (ABCDE)  Regulation  RTC Market  10 Min Spin SENY (GHIJK)	5.01 5.01 4.94 4.94 4.92 4.92 4.92 4.92 9.34	5.38 5.38 5.25 5.25 5.25 5.20 5.20 5.20 5.20 8.19	5.04 5.04 4.84 4.88 4.88 4.84 4.84 4.84 8.05	6.31 6.31 5.60 5.80 5.58 5.58 5.58 5.58 7.93	4.93 4.93 4.77 4.83 4.83 4.68 4.67 4.67 4.67 6.11	4.62 4.62 4.52 4.36 4.36 4.32 4.32 4.32 7.00	6.41 6.41 5.78 6.34 6.34 5.72 5.70 5.70 5.70 8.19	7.12 7.12 6.20 7.07 7.07 6.15 6.15 6.15 6.15 8.61	5.57 5.57 5.14 5.52 5.52 5.10 5.10 5.10 7.00	5.37 5.37 4.89 5.09 5.09 4.82 4.82 4.82 4.82 8.57	4.83 4.83 4.50 4.43 4.43 4.39 4.39 4.39 7.77	4.89 4.89 4.73 4.49 4.43 4.43 4.43 4.43 13.80
Day Ahead Market  10 Min Spin SENY (GHIJK)  10 Min Spin East (F)  10 Min Spin West (ABCDE)  10 Min Non Synch SENY (GHIJK)  10 Min Non Synch East (F)  10 Min Non Synch West (ABCDE)  30 Min SENY (GHIJK)  30 Min East (F)  30 Min West (ABCDE)  Regulation  RTC Market  10 Min Spin SENY (GHIJK)  10 Min Spin East (F)	5.01 5.01 4.94 4.94 4.92 4.92 4.92 4.92 9.34	5.38 5.38 5.25 5.25 5.25 5.20 5.20 5.20 5.20 8.19	5.04 5.04 4.84 4.88 4.88 4.84 4.84 4.84 8.05	6.31 6.31 5.60 5.80 5.58 5.58 5.58 5.58 7.93	4.93 4.93 4.77 4.83 4.83 4.68 4.67 4.67 4.67 6.11	4.62 4.62 4.52 4.36 4.36 4.32 4.32 4.32 4.32 7.00	6.41 6.41 5.78 6.34 6.34 5.72 5.70 5.70 5.70 8.19	7.12 7.12 6.20 7.07 7.07 6.15 6.15 6.15 8.61 7.26 6.88	5.57 5.57 5.14 5.52 5.52 5.10 5.10 5.10 7.00	5.37 5.37 4.89 5.09 5.09 4.82 4.82 4.82 4.82 8.57	4.83 4.83 4.50 4.43 4.43 4.39 4.39 4.39 7.77	4.89 4.89 4.73 4.49 4.43 4.43 4.43 13.80
Day Ahead Market  10 Min Spin SENY (GHIJK)  10 Min Spin East (F)  10 Min Spin West (ABCDE)  10 Min Non Synch SENY (GHIJK)  10 Min Non Synch East (F)  10 Min Non Synch West (ABCDE)  30 Min SENY (GHIJK)  30 Min East (F)  30 Min West (ABCDE)  Regulation  RTC Market  10 Min Spin SENY (GHIJK)  10 Min Spin East (F)  10 Min Spin West (ABCDE)	January  5.01 5.01 4.94 4.94 4.92 4.92 4.92 4.92 9.34  1.53 1.53 1.06	5.38 5.38 5.25 5.25 5.25 5.20 5.20 5.20 5.20 8.19 0.59 0.59 0.26	5.04 5.04 4.84 4.88 4.88 4.84 4.84 4.84 8.05	6.31 6.31 5.60 5.80 5.58 5.58 5.58 7.93	4.93 4.93 4.77 4.83 4.83 4.68 4.67 4.67 4.67 6.11	4.62 4.62 4.52 4.36 4.36 4.32 4.32 4.32 4.32 7.00 0.49 0.46 0.24	6.41 6.41 5.78 6.34 6.34 5.72 5.70 5.70 5.70 8.19	7.12 7.12 6.20 7.07 7.07 6.15 6.15 6.15 8.61 7.26 6.88 4.80	5.57 5.57 5.14 5.52 5.52 5.10 5.10 5.10 7.00	5.37 5.37 4.89 5.09 5.09 4.82 4.82 4.82 4.82 9.57	4.83 4.83 4.50 4.43 4.43 4.39 4.39 4.39 7.77	4.89 4.89 4.73 4.49 4.43 4.43 4.43 13.80 1.92 1.92 1.14
Day Ahead Market  10 Min Spin SENY (GHIJK)  10 Min Spin East (F)  10 Min Spin West (ABCDE)  10 Min Non Synch SENY (GHIJK)  10 Min Non Synch East (F)  10 Min Non Synch West (ABCDE)  30 Min SENY (GHIJK)  30 Min East (F)  30 Min West (ABCDE)  Regulation  RTC Market  10 Min Spin SENY (GHIJK)  10 Min Spin East (F)  10 Min Spin West (ABCDE)  10 Min Spin West (ABCDE)	5.01 5.01 4.94 4.94 4.92 4.92 4.92 4.92 9.34 1.53 1.53 1.06 0.06	5.38 5.38 5.25 5.25 5.25 5.20 5.20 5.20 5.20 8.19 0.59 0.59 0.26 0.00	5.04 5.04 4.84 4.88 4.88 4.84 4.84 4.84 9.05	6.31 6.31 5.60 5.80 5.58 5.58 5.58 7.93 1.81 1.81 0.95 0.14	4.93 4.93 4.77 4.83 4.83 4.68 4.67 4.67 4.67 6.11	4.62 4.62 4.52 4.36 4.36 4.32 4.32 4.32 7.00 0.49 0.46 0.24 0.05	6.41 6.41 5.78 6.34 6.34 5.72 5.70 5.70 5.70 8.19 2.79 2.77 1.72 1.89	7.12 7.12 6.20 7.07 7.07 6.15 6.15 6.15 6.15 6.45 8.61 7.26 6.88 4.80 6.06	5.57 5.57 5.14 5.52 5.52 5.10 5.10 5.10 7.00	5.37 5.37 4.89 5.09 5.09 4.82 4.82 4.82 4.82 8.57 0.99 0.99 0.29 0.09	4.83 4.83 4.50 4.43 4.43 4.39 4.39 4.39 7.77	4.89 4.89 4.73 4.49 4.43 4.43 4.43 13.80 1.92 1.92 1.14 0.00
Day Ahead Market  10 Min Spin SENY (GHIJK)  10 Min Spin East (F)  10 Min Spin West (ABCDE)  10 Min Non Synch SENY (GHIJK)  10 Min Non Synch East (F)  10 Min Non Synch West (ABCDE)  30 Min SENY (GHIJK)  30 Min East (F)  30 Min West (ABCDE)  Regulation  RTC Market  10 Min Spin SENY (GHIJK)  10 Min Spin East (F)  10 Min Spin West (ABCDE)  10 Min Spin West (ABCDE)  10 Min Non Synch SENY (GHIJK)  10 Min Non Synch SENY (GHIJK)	5.01 5.01 4.94 4.94 4.94 4.92 4.92 4.92 4.92 9.34 1.53 1.53 1.06 0.06 0.06	5.38 5.38 5.25 5.25 5.25 5.20 5.20 5.20 5.20 8.19  0.59 0.59 0.26 0.00 0.00	5.04 5.04 4.84 4.88 4.88 4.84 4.84 4.84 8.05	6.31 6.31 5.60 5.80 5.58 5.58 5.58 7.93 1.81 1.81 0.95 0.14 0.14	4.93 4.93 4.77 4.83 4.83 4.68 4.67 4.67 4.67 6.11 0.43 0.43 0.23 0.05 0.05	4.62 4.62 4.52 4.36 4.36 4.32 4.32 4.32 7.00 0.49 0.46 0.24 0.05 0.02	6.41 6.41 5.78 6.34 6.34 5.72 5.70 5.70 5.70 8.19 2.79 2.77 1.72 1.89 1.87	7.12 7.12 6.20 7.07 7.07 6.15 6.15 6.15 8.61 7.26 6.88 4.80 6.06 5.67	5.57 5.57 5.14 5.52 5.52 5.10 5.10 5.10 7.00 0.61 0.61 0.30 0.21	5.37 5.37 4.89 5.09 5.09 4.82 4.82 4.82 4.82 8.57 0.99 0.99 0.29 0.09	4.83 4.83 4.50 4.43 4.43 4.39 4.39 4.39 7.77 1.05 1.05 0.82 0.00 0.00	4.89 4.89 4.73 4.49 4.43 4.43 4.43 13.80 1.92 1.92 1.14 0.00 0.00
Day Ahead Market  10 Min Spin SENY (GHIJK)  10 Min Spin East (F)  10 Min Spin West (ABCDE)  10 Min Non Synch SENY (GHIJK)  10 Min Non Synch East (F)  10 Min Non Synch West (ABCDE)  30 Min SENY (GHIJK)  30 Min East (F)  30 Min West (ABCDE)  Regulation  RTC Market  10 Min Spin SENY (GHIJK)  10 Min Spin East (F)  10 Min Spin West (ABCDE)  10 Min Spin West (ABCDE)  10 Min Non Synch SENY (GHIJK)  10 Min Non Synch East (F)  10 Min Non Synch East (F)	5.01 5.01 4.94 4.94 4.94 4.92 4.92 4.92 4.92 9.34 1.53 1.53 1.06 0.06 0.06 0.00	5.38 5.38 5.25 5.25 5.25 5.20 5.20 5.20 5.20 8.19  0.59 0.59 0.59 0.26 0.00 0.00 0.00	5.04 5.04 4.84 4.88 4.88 4.84 4.84 4.84 8.05 0.71 0.71 0.08 0.17 0.17 0.00	6.31 6.31 5.60 5.80 5.58 5.58 5.58 5.58 7.93 1.81 1.81 0.95 0.14 0.14 0.14	4.93 4.93 4.77 4.83 4.83 4.68 4.67 4.67 4.67 6.11 0.43 0.43 0.23 0.05 0.05 0.04	4.62 4.62 4.52 4.36 4.36 4.32 4.32 4.32 7.00 0.49 0.46 0.24 0.05 0.02 0.02	6.41 6.41 5.78 6.34 6.34 5.72 5.70 5.70 5.70 8.19 2.79 2.77 1.72 1.89 1.87 1.18	7.12 7.12 6.20 7.07 7.07 6.15 6.15 6.15 8.61 7.26 6.88 4.80 6.06 5.67 3.80	5.57 5.57 5.14 5.52 5.52 5.10 5.10 5.10 7.00 0.61 0.61 0.30 0.21 0.21 0.16	5.37 5.37 4.89 5.09 5.09 4.82 4.82 4.82 4.82 8.57 0.99 0.99 0.29 0.09 0.09	4.83 4.83 4.50 4.43 4.43 4.39 4.39 4.39 7.77 1.05 1.05 0.82 0.00 0.00 0.00	4.89 4.89 4.73 4.49 4.43 4.43 4.43 13.80 1.92 1.92 1.14 0.00 0.00 0.00
Day Ahead Market  10 Min Spin SENY (GHIJK)  10 Min Spin East (F)  10 Min Spin West (ABCDE)  10 Min Non Synch SENY (GHIJK)  10 Min Non Synch East (F)  10 Min Non Synch West (ABCDE)  30 Min SENY (GHIJK)  30 Min East (F)  30 Min West (ABCDE)  Regulation  RTC Market  10 Min Spin SENY (GHIJK)  10 Min Spin East (F)  10 Min Spin West (ABCDE)  10 Min Non Synch SENY (GHIJK)  10 Min Non Synch East (F)  10 Min Non Synch East (F)  10 Min Non Synch West (ABCDE)  30 Min SENY (GHIJK)	5.01 5.01 4.94 4.94 4.94 4.92 4.92 4.92 4.92 9.34 1.53 1.53 1.06 0.06 0.06 0.00 0.00	5.38 5.38 5.25 5.25 5.25 5.20 5.20 5.20 5.20 8.19  0.59 0.59 0.26 0.00 0.00 0.00 0.00	5.04 5.04 4.84 4.88 4.88 4.84 4.84 4.84 8.05 0.71 0.71 0.08 0.17 0.17 0.00 0.00	6.31 6.31 5.60 5.80 5.80 5.58 5.58 5.58 7.93 1.81 1.81 0.95 0.14 0.14 0.14	4.93 4.93 4.77 4.83 4.83 4.68 4.67 4.67 4.67 6.11 0.43 0.43 0.23 0.05 0.05 0.04 0.04	4.62 4.62 4.52 4.36 4.36 4.32 4.32 4.32 4.32 7.00 0.49 0.46 0.24 0.05 0.02 0.02 0.02	6.41 6.41 5.78 6.34 6.34 5.72 5.70 5.70 5.70 8.19 2.79 2.77 1.72 1.89 1.87 1.18 0.94	7.12 7.12 6.20 7.07 7.07 6.15 6.15 6.15 8.61 7.26 6.88 4.80 6.06 5.67 3.80 3.65	5.57 5.57 5.14 5.52 5.52 5.10 5.10 5.10 7.00 0.61 0.61 0.30 0.21 0.21 0.16 0.15	5.37 5.37 4.89 5.09 5.09 4.82 4.82 4.82 4.82 9.57 0.99 0.99 0.29 0.09 0.09 0.08	4.83 4.83 4.50 4.43 4.43 4.39 4.39 4.39 7.77 1.05 1.05 0.82 0.00 0.00 0.00	4.89 4.89 4.73 4.49 4.43 4.43 4.43 13.80 1.92 1.92 1.14 0.00 0.00 0.00 0.00
Day Ahead Market  10 Min Spin SENY (GHIJK)  10 Min Spin East (F)  10 Min Spin West (ABCDE)  10 Min Non Synch SENY (GHIJK)  10 Min Non Synch East (F)  10 Min Non Synch West (ABCDE)  30 Min SENY (GHIJK)  30 Min East (F)  30 Min West (ABCDE)  Regulation  RTC Market  10 Min Spin SENY (GHIJK)  10 Min Spin East (F)  10 Min Spin West (ABCDE)  10 Min Non Synch SENY (GHIJK)  10 Min Non Synch SENY (GHIJK)  10 Min Non Synch East (F)  10 Min Non Synch West (ABCDE)  30 Min SENY (GHIJK)  30 Min SENY (GHIJK)	5.01 5.01 4.94 4.94 4.92 4.92 4.92 4.92 9.34 1.53 1.53 1.06 0.06 0.06 0.00 0.00	5.38 5.38 5.25 5.25 5.25 5.20 5.20 5.20 5.20 8.19  0.59 0.59 0.26 0.00 0.00 0.00 0.00 0.00	5.04 5.04 4.84 4.88 4.88 4.84 4.84 4.84 8.05 0.71 0.71 0.08 0.17 0.17 0.00 0.00 0.00	6.31 6.31 5.60 5.80 5.58 5.58 5.58 5.58 7.93 1.81 1.81 0.95 0.14 0.14 0.14 0.14 0.14	4.93 4.93 4.77 4.83 4.83 4.68 4.67 4.67 4.67 6.11 0.43 0.43 0.23 0.05 0.05 0.04 0.04	4.62 4.62 4.52 4.36 4.36 4.32 4.32 4.32 4.32 7.00 0.49 0.46 0.24 0.05 0.02 0.02 0.04 0.02	6.41 6.41 5.78 6.34 6.34 5.72 5.70 5.70 5.70 8.19 2.79 2.77 1.72 1.89 1.87 1.18 0.94 0.93	7.12 7.12 6.20 7.07 7.07 6.15 6.15 6.15 8.61 7.26 6.88 4.80 6.06 5.67 3.80 3.65 3.27	5.57 5.57 5.14 5.52 5.52 5.10 5.10 5.10 7.00 0.61 0.61 0.30 0.21 0.21 0.16 0.15	5.37 5.37 4.89 5.09 5.09 4.82 4.82 4.82 4.82 8.57 0.99 0.99 0.29 0.09 0.09 0.08	4.83 4.83 4.50 4.43 4.43 4.39 4.39 4.39 7.77 1.05 1.05 0.82 0.00 0.00 0.00 0.00	4.89 4.89 4.73 4.49 4.43 4.43 4.43 13.80 1.92 1.92 1.14 0.00 0.00 0.00 0.00 0.00
Day Ahead Market  10 Min Spin SENY (GHIJK)  10 Min Spin East (F)  10 Min Spin West (ABCDE)  10 Min Non Synch SENY (GHIJK)  10 Min Non Synch East (F)  10 Min Non Synch West (ABCDE)  30 Min SENY (GHIJK)  30 Min East (F)  30 Min West (ABCDE)  Regulation  RTC Market  10 Min Spin SENY (GHIJK)  10 Min Spin East (F)  10 Min Spin West (ABCDE)  10 Min Non Synch SENY (GHIJK)  10 Min Non Synch SENY (GHIJK)  10 Min Non Synch West (ABCDE)  30 Min Non Synch West (ABCDE)  30 Min SENY (GHIJK)  30 Min SENY (GHIJK)  30 Min East (F)  30 Min West (ABCDE)	5.01 5.01 4.94 4.94 4.92 4.92 4.92 4.92 9.34 1.53 1.53 1.06 0.06 0.06 0.00 0.00 0.00	5.38 5.38 5.25 5.25 5.25 5.20 5.20 5.20 5.20 8.19  0.59 0.59 0.26 0.00 0.00 0.00 0.00 0.00 0.00	5.04 5.04 4.84 4.88 4.88 4.84 4.84 4.84 8.05 0.71 0.71 0.08 0.17 0.17 0.00 0.00 0.00	6.31 6.31 5.60 5.80 5.58 5.58 5.58 5.58 7.93 1.81 1.81 0.95 0.14 0.14 0.14 0.14 0.14 0.14 0.14	4.93 4.93 4.77 4.83 4.83 4.68 4.67 4.67 4.67 6.11 0.43 0.43 0.23 0.05 0.05 0.04 0.04 0.04	4.62 4.62 4.52 4.36 4.36 4.32 4.32 4.32 4.32 7.00 0.49 0.46 0.24 0.05 0.02 0.02 0.02 0.02	6.41 6.41 5.78 6.34 6.34 5.72 5.70 5.70 5.70 8.19 2.77 1.72 1.89 1.87 1.18 0.94 0.93 0.93	7.12 7.12 6.20 7.07 7.07 6.15 6.15 6.15 8.61 7.26 6.88 4.80 6.06 5.67 3.80 3.65 3.27 3.27	5.57 5.57 5.14 5.52 5.52 5.10 5.10 5.10 7.00 0.61 0.61 0.30 0.21 0.21 0.16 0.15 0.15	5.37 5.37 4.89 5.09 5.09 4.82 4.82 4.82 4.82 8.57 0.99 0.99 0.29 0.09 0.09 0.08 0.08	4.83 4.83 4.50 4.43 4.43 4.39 4.39 4.39 7.77 1.05 1.05 0.82 0.00 0.00 0.00 0.00 0.00	4.89 4.89 4.73 4.49 4.43 4.43 4.43 13.80 1.92 1.92 1.14 0.00 0.00 0.00 0.00 0.00 0.00
Day Ahead Market  10 Min Spin SENY (GHIJK)  10 Min Spin East (F)  10 Min Spin West (ABCDE)  10 Min Non Synch SENY (GHIJK)  10 Min Non Synch East (F)  10 Min Non Synch West (ABCDE)  30 Min SENY (GHIJK)  30 Min East (F)  30 Min West (ABCDE)  Regulation  RTC Market  10 Min Spin SENY (GHIJK)  10 Min Spin East (F)  10 Min Spin West (ABCDE)  10 Min Spin West (ABCDE)  10 Min Non Synch SENY (GHIJK)  10 Min Non Synch East (F)  10 Min Non Synch West (ABCDE)  30 Min SENY (GHIJK)  30 Min SENY (GHIJK)  30 Min SENY (GHIJK)  30 Min East (F)  30 Min West (ABCDE)  Regulation	5.01 5.01 4.94 4.94 4.92 4.92 4.92 4.92 9.34 1.53 1.53 1.06 0.06 0.06 0.00 0.00 0.00 0.00 9.21	5.38 5.38 5.25 5.25 5.25 5.20 5.20 5.20 5.20 8.19  0.59 0.59 0.59 0.26 0.00 0.00 0.00 0.00 0.00 0.00 0.00	5.04 5.04 4.84 4.88 4.88 4.84 4.84 4.84 8.05 0.71 0.71 0.08 0.17 0.17 0.00 0.00 0.00 0.00 7.15	6.31 6.31 5.60 5.80 5.58 5.58 5.58 5.58 7.93 1.81 1.81 0.95 0.14 0.14 0.14 0.14 0.14 0.14 0.14 0.14 0.14	4.93 4.93 4.77 4.83 4.83 4.68 4.67 4.67 4.67 6.11 0.43 0.43 0.23 0.05 0.05 0.05 0.04 0.04 0.04 0.04 5.43	4.62 4.62 4.52 4.36 4.36 4.32 4.32 4.32 7.00 0.49 0.46 0.24 0.05 0.02 0.02 0.02 0.02 0.02 0.02 6.09	6.41 6.41 5.78 6.34 6.34 5.72 5.70 5.70 5.70 8.19 2.79 2.77 1.72 1.89 1.87 1.18 0.94 0.93 0.93 7.51	7.12 7.12 6.20 7.07 7.07 6.15 6.15 6.15 8.61 7.26 6.88 4.80 6.06 5.67 3.80 3.65 3.27 3.27 10.25	5.57 5.57 5.14 5.52 5.52 5.10 5.10 5.10 7.00 0.61 0.61 0.30 0.21 0.21 0.16 0.15 0.15 5.52	5.37 5.37 4.89 5.09 5.09 4.82 4.82 4.82 4.82 8.57 0.99 0.99 0.29 0.09 0.09 0.08 0.08 0.08 0.08 6.86	4.83 4.83 4.50 4.43 4.43 4.39 4.39 4.39 7.77 1.05 1.05 0.82 0.00 0.00 0.00 0.00 0.00 0.00 0.00	4.89 4.89 4.73 4.49 4.43 4.43 4.43 13.80 1.92 1.92 1.14 0.00 0.00 0.00 0.00 0.00 0.00 0.00
Day Ahead Market  10 Min Spin SENY (GHIJK)  10 Min Spin East (F)  10 Min Spin West (ABCDE)  10 Min Non Synch SENY (GHIJK)  10 Min Non Synch East (F)  10 Min Non Synch West (ABCDE)  30 Min SENY (GHIJK)  30 Min East (F)  30 Min West (ABCDE)  Regulation  RTC Market  10 Min Spin SENY (GHIJK)  10 Min Spin East (F)  10 Min Spin West (ABCDE)  10 Min Non Synch SENY (GHIJK)  10 Min Non Synch SENY (GHIJK)  10 Min Non Synch West (ABCDE)  30 Min Non Synch West (ABCDE)  30 Min SENY (GHIJK)  30 Min SENY (GHIJK)  30 Min SENY (GHIJK)  Regulation  NYCA Regulation Movement	5.01 5.01 4.94 4.94 4.92 4.92 4.92 4.92 9.34 1.53 1.53 1.06 0.06 0.06 0.00 0.00 0.00	5.38 5.38 5.25 5.25 5.25 5.20 5.20 5.20 5.20 8.19  0.59 0.59 0.26 0.00 0.00 0.00 0.00 0.00 0.00	5.04 5.04 4.84 4.88 4.88 4.84 4.84 4.84 8.05 0.71 0.71 0.08 0.17 0.17 0.00 0.00 0.00	6.31 6.31 5.60 5.80 5.58 5.58 5.58 5.58 7.93 1.81 1.81 0.95 0.14 0.14 0.14 0.14 0.14 0.14 0.14	4.93 4.93 4.77 4.83 4.83 4.68 4.67 4.67 4.67 6.11 0.43 0.43 0.23 0.05 0.05 0.04 0.04 0.04	4.62 4.62 4.52 4.36 4.36 4.32 4.32 4.32 4.32 7.00 0.49 0.46 0.24 0.05 0.02 0.02 0.02 0.02	6.41 6.41 5.78 6.34 6.34 5.72 5.70 5.70 5.70 8.19 2.77 1.72 1.89 1.87 1.18 0.94 0.93 0.93	7.12 7.12 6.20 7.07 7.07 6.15 6.15 6.15 8.61 7.26 6.88 4.80 6.06 5.67 3.80 3.65 3.27 3.27	5.57 5.57 5.14 5.52 5.52 5.10 5.10 5.10 7.00 0.61 0.61 0.30 0.21 0.21 0.16 0.15 0.15	5.37 5.37 4.89 5.09 5.09 4.82 4.82 4.82 4.82 8.57 0.99 0.99 0.29 0.09 0.09 0.08 0.08	4.83 4.83 4.50 4.43 4.43 4.39 4.39 4.39 7.77 1.05 1.05 0.82 0.00 0.00 0.00 0.00 0.00	4.89 4.89 4.73 4.49 4.43 4.43 4.43 13.80 1.92 1.92 1.14 0.00 0.00 0.00 0.00 0.00 0.00
Day Ahead Market  10 Min Spin SENY (GHIJK)  10 Min Spin East (F)  10 Min Spin West (ABCDE)  10 Min Non Synch SENY (GHIJK)  10 Min Non Synch East (F)  10 Min Non Synch West (ABCDE)  30 Min SENY (GHIJK)  30 Min East (F)  30 Min West (ABCDE)  Regulation  RTC Market  10 Min Spin SENY (GHIJK)  10 Min Spin West (ABCDE)  10 Min Spin West (ABCDE)  10 Min Non Synch SENY (GHIJK)  10 Min Non Synch SENY (GHIJK)  10 Min Non Synch West (ABCDE)  30 Min Non Synch West (ABCDE)  30 Min SENY (GHIJK)  30 Min East (F)  30 Min SENY (GHIJK)  Regulation  NYCA Regulation Movement  Real Time Market	5.01 5.01 4.94 4.94 4.92 4.92 4.92 4.92 9.34 1.53 1.53 1.06 0.06 0.06 0.00 0.00 0.00 0.00 9.21 0.27	5.38 5.38 5.25 5.25 5.25 5.20 5.20 5.20 5.20 8.19  0.59 0.59 0.26 0.00 0.00 0.00 0.00 0.00 0.00 0.00	5.04 5.04 4.84 4.88 4.88 4.84 4.84 4.84 8.05 0.71 0.71 0.08 0.17 0.17 0.00 0.00 0.00 0.00 7.15 0.20	6.31 6.31 5.60 5.80 5.58 5.58 5.58 5.58 7.93 1.81 1.81 0.95 0.14 0.14 0.14 0.14 0.14 0.14 0.14 0.14 0.14 0.14 0.14 0.14 0.14 0.14	4.93 4.93 4.77 4.83 4.83 4.68 4.67 4.67 4.67 6.11 0.43 0.43 0.23 0.05 0.05 0.04 0.04 0.04 0.04 5.43 0.25	4.62 4.62 4.52 4.36 4.36 4.32 4.32 4.32 4.32 7.00 0.49 0.46 0.24 0.05 0.02 0.02 0.02 0.02 0.02 0.02 0.02	6.41 6.41 5.78 6.34 6.34 5.72 5.70 5.70 5.70 8.19 2.77 1.72 1.89 1.87 1.18 0.94 0.93 0.93 7.51 0.23	7.12 7.12 6.20 7.07 7.07 6.15 6.15 6.15 6.15 8.61 7.26 6.88 4.80 6.06 5.67 3.80 3.65 3.27 3.27 10.25 0.24	5.57 5.57 5.14 5.52 5.52 5.10 5.10 5.10 7.00 0.61 0.61 0.30 0.21 0.21 0.16 0.15 0.15 5.52 0.24	5.37 5.37 4.89 5.09 5.09 4.82 4.82 4.82 4.82 8.57 0.99 0.99 0.29 0.09 0.09 0.08 0.08 0.08 0.08 6.86 0.26	4.83 4.83 4.50 4.43 4.43 4.39 4.39 4.39 7.77 1.05 1.05 0.82 0.00 0.00 0.00 0.00 0.00 0.00 7.00 0.24	4.89 4.89 4.73 4.49 4.43 4.43 4.43 13.80 1.92 1.92 1.14 0.00 0.00 0.00 0.00 0.00 0.00 0.00
Day Ahead Market  10 Min Spin SENY (GHIJK)  10 Min Spin East (F)  10 Min Spin West (ABCDE)  10 Min Non Synch SENY (GHIJK)  10 Min Non Synch East (F)  10 Min Non Synch West (ABCDE)  30 Min SENY (GHIJK)  30 Min East (F)  30 Min West (ABCDE)  Regulation  RTC Market  10 Min Spin SENY (GHIJK)  10 Min Spin West (ABCDE)  10 Min Spin West (ABCDE)  10 Min Non Synch SENY (GHIJK)  10 Min Non Synch SENY (GHIJK)  30 Min Non Synch West (ABCDE)  30 Min SENY (GHIJK)  30 Min SENY (GHIJK)  30 Min SENY (GHIJK)  30 Min West (ABCDE)  Regulation  NYCA Regulation Movement  Real Time Market  10 Min Spin SENY (GHIJK)	5.01 5.01 4.94 4.94 4.94 4.92 4.92 4.92 4.92 9.34  1.53 1.53 1.06 0.06 0.06 0.06 0.00 0.00 0.00 0.00	5.38 5.38 5.25 5.25 5.25 5.20 5.20 5.20 5.20 8.19  0.59 0.59 0.26 0.00 0.00 0.00 0.00 0.00 0.00 0.00	5.04 5.04 4.84 4.88 4.88 4.84 4.84 4.84 8.05 0.71 0.71 0.08 0.17 0.17 0.00 0.00 0.00 0.00 7.15 0.20	6.31 6.31 5.60 5.80 5.58 5.58 5.58 5.58 7.93 1.81 1.81 0.95 0.14 0.15 0.16	4.93 4.93 4.77 4.83 4.83 4.68 4.67 4.67 4.67 6.11 0.43 0.23 0.05 0.05 0.05 0.04 0.04 0.04 0.04 5.43 0.25	4.62 4.62 4.52 4.36 4.36 4.32 4.32 4.32 7.00 0.49 0.46 0.24 0.05 0.02 0.02 0.02 0.02 0.02 0.02 6.09 0.23	6.41 6.41 5.78 6.34 6.34 5.72 5.70 5.70 5.70 8.19 2.79 2.77 1.72 1.89 1.87 1.18 0.94 0.93 0.93 7.51 0.23	7.12 7.12 6.20 7.07 7.07 6.15 6.15 6.15 8.61 7.26 6.88 4.80 6.06 5.67 3.80 3.65 3.27 3.27 10.25 0.24	5.57 5.57 5.14 5.52 5.52 5.10 5.10 5.10 7.00 0.61 0.61 0.30 0.21 0.21 0.16 0.15 0.15 0.15 5.52 0.24	5.37 5.37 4.89 5.09 5.09 4.82 4.82 4.82 4.82 8.57 0.99 0.99 0.29 0.09 0.09 0.08 0.08 0.08 0.08 0.08 6.86 0.26	4.83 4.83 4.50 4.43 4.43 4.39 4.39 4.39 7.77 1.05 1.05 0.82 0.00 0.00 0.00 0.00 0.00 0.00 7.00 0.24	4.89 4.89 4.73 4.49 4.43 4.43 4.43 13.80 1.92 1.92 1.14 0.00 0.00 0.00 0.00 0.00 0.00 0.00
Day Ahead Market  10 Min Spin SENY (GHIJK)  10 Min Spin East (F)  10 Min Spin West (ABCDE)  10 Min Non Synch SENY (GHIJK)  10 Min Non Synch East (F)  10 Min Non Synch West (ABCDE)  30 Min SENY (GHIJK)  30 Min East (F)  30 Min West (ABCDE)  Regulation  RTC Market  10 Min Spin SENY (GHIJK)  10 Min Spin West (ABCDE)  10 Min Spin West (ABCDE)  10 Min Non Synch SENY (GHIJK)  10 Min Non Synch SENY (GHIJK)  10 Min Non Synch West (ABCDE)  30 Min Non Synch West (ABCDE)  30 Min SENY (GHIJK)  30 Min East (F)  30 Min SENY (GHIJK)  30 Min West (ABCDE)  Regulation  NYCA Regulation Movement  Real Time Market  10 Min Spin SENY (GHIJK)  10 Min Spin SENY (GHIJK)	5.01 5.01 4.94 4.94 4.94 4.92 4.92 4.92 4.92 9.34  1.53 1.53 1.06 0.06 0.06 0.06 0.00 0.00 0.00 0.00	5.38 5.38 5.25 5.25 5.25 5.20 5.20 5.20 5.20 8.19  0.59 0.59 0.26 0.00 0.00 0.00 0.00 0.00 0.00 0.00	5.04 5.04 4.84 4.88 4.84 4.84 4.84 4.84 8.05 0.71 0.71 0.08 0.17 0.17 0.00 0.00 0.00 0.00 7.15 0.20	6.31 6.31 5.60 5.80 5.58 5.58 5.58 5.58 7.93 1.81 1.81 0.95 0.14 0.15 0.16	4.93 4.93 4.77 4.83 4.83 4.68 4.67 4.67 4.67 6.11 0.43 0.43 0.23 0.05 0.05 0.04 0.04 0.04 0.04 0.04 5.43 0.25	4.62 4.62 4.52 4.36 4.36 4.32 4.32 4.32 4.32 7.00 0.49 0.46 0.24 0.05 0.02 0.02 0.02 0.02 0.02 0.02 6.09 0.23	6.41 6.41 5.78 6.34 6.34 5.72 5.70 5.70 5.70 8.19 2.79 2.77 1.72 1.89 1.87 1.18 0.94 0.93 0.93 7.51 0.23	7.12 7.12 6.20 7.07 7.07 6.15 6.15 6.15 6.15 8.61  7.26 6.88 4.80 6.06 5.67 3.80 3.65 3.27 3.27 10.25 0.24  8.04 7.68	5.57 5.57 5.14 5.52 5.52 5.10 5.10 5.10 7.00 0.61 0.61 0.30 0.21 0.15 0.15 0.15 0.15 5.52 0.24	5.37 5.37 4.89 5.09 5.09 4.82 4.82 4.82 4.82 8.57 0.99 0.99 0.29 0.09 0.09 0.08 0.08 0.08 0.08 0.08 6.86 0.26	4.83 4.83 4.50 4.43 4.43 4.39 4.39 4.39 7.77 1.05 1.05 0.82 0.00 0.00 0.00 0.00 0.00 0.00 0.00	4.89 4.89 4.73 4.49 4.43 4.43 4.43 13.80 1.92 1.92 1.14 0.00 0.00 0.00 0.00 0.00 0.00 0.00
Day Ahead Market  10 Min Spin SENY (GHIJK)  10 Min Spin East (F)  10 Min Spin West (ABCDE)  10 Min Non Synch SENY (GHIJK)  10 Min Non Synch East (F)  10 Min Non Synch West (ABCDE)  30 Min SENY (GHIJK)  30 Min East (F)  30 Min West (ABCDE)  Regulation  RTC Market  10 Min Spin SENY (GHIJK)  10 Min Spin West (ABCDE)  10 Min Spin West (ABCDE)  10 Min Non Synch SENY (GHIJK)  10 Min Non Synch East (F)  10 Min Non Synch West (ABCDE)  30 Min SENY (GHIJK)  30 Min East (F)  30 Min SENY (GHIJK)  30 Min East (F)  30 Min West (ABCDE)  Regulation  NYCA Regulation Movement  Real Time Market  10 Min Spin SENY (GHIJK)  10 Min Spin East (F)  10 Min Spin East (F)	5.01 5.01 4.94 4.94 4.94 4.92 4.92 4.92 4.92 9.34  1.53 1.53 1.06 0.06 0.06 0.00 0.00 0.00 0.00 0.00	5.38 5.38 5.25 5.25 5.25 5.20 5.20 5.20 5.20 8.19  0.59 0.59 0.26 0.00 0.00 0.00 0.00 0.00 0.00 0.00	5.04 5.04 4.84 4.88 4.88 4.84 4.84 4.84 4.84 8.05 0.71 0.71 0.08 0.17 0.17 0.00 0.00 0.00 0.00 0.00 7.15 0.20 1.73 1.73 0.48	6.31 6.31 5.60 5.80 5.58 5.58 5.58 5.58 7.93 1.81 1.81 0.95 0.14 0.15 0.16	4.93 4.93 4.77 4.83 4.83 4.68 4.67 4.67 4.67 6.11 0.43 0.43 0.23 0.05 0.05 0.04 0.04 0.04 0.04 0.04 5.43 0.25	4.62 4.62 4.52 4.36 4.36 4.32 4.32 4.32 4.32 7.00 0.49 0.46 0.24 0.05 0.02 0.02 0.02 0.02 0.02 0.02 1.43 1.40 1.00	6.41 6.41 5.78 6.34 6.34 5.72 5.70 5.70 5.70 8.19 2.77 1.72 1.89 1.87 1.18 0.94 0.93 0.93 7.51 0.23	7.12 7.12 6.20 7.07 7.07 6.15 6.15 6.15 6.15 8.61  7.26 6.88 4.80 6.06 5.67 3.80 3.65 3.27 3.27 10.25 0.24  8.04 7.68 4.72	5.57 5.57 5.14 5.52 5.52 5.10 5.10 5.10 7.00 0.61 0.61 0.30 0.21 0.21 0.16 0.15 0.15 5.52 0.24	5.37 5.37 4.89 5.09 5.09 4.82 4.82 4.82 4.82 8.57 0.99 0.99 0.29 0.09 0.08 0.08 0.08 0.08 0.08 0.26	4.83 4.83 4.50 4.43 4.43 4.39 4.39 4.39 7.77 1.05 1.05 0.82 0.00 0.00 0.00 0.00 0.00 0.00 0.00	4.89 4.89 4.73 4.49 4.43 4.43 4.43 13.80 1.92 1.92 1.14 0.00 0.00 0.00 0.00 0.00 0.00 0.00
Day Ahead Market  10 Min Spin SENY (GHIJK)  10 Min Spin East (F)  10 Min Spin West (ABCDE)  10 Min Non Synch SENY (GHIJK)  10 Min Non Synch East (F)  10 Min Non Synch West (ABCDE)  30 Min SENY (GHIJK)  30 Min East (F)  30 Min West (ABCDE)  Regulation  RTC Market  10 Min Spin SENY (GHIJK)  10 Min Spin West (ABCDE)  10 Min Spin West (ABCDE)  10 Min Non Synch SENY (GHIJK)  10 Min Non Synch East (F)  10 Min Non Synch West (ABCDE)  30 Min SENY (GHIJK)  30 Min East (F)  30 Min SENY (GHIJK)  30 Min East (F)  30 Min West (ABCDE)  Regulation  NYCA Regulation Movement  Real Time Market  10 Min Spin SENY (GHIJK)  10 Min Spin SENY (GHIJK)  10 Min Spin SENY (GHIJK)	5.01 5.01 4.94 4.94 4.94 4.92 4.92 4.92 4.92 9.34  1.53 1.53 1.06 0.06 0.06 0.00 0.00 0.00 0.00 0.00	5.38 5.38 5.25 5.25 5.25 5.20 5.20 5.20 5.20 8.19  0.59 0.59 0.26 0.00 0.00 0.00 0.00 0.00 0.00 0.00	5.04 5.04 4.84 4.88 4.88 4.84 4.84 4.84 4.84 8.05 0.71 0.71 0.08 0.17 0.17 0.00 0.00 0.00 0.00 0.00 7.15 0.20 1.73 1.73 0.48 0.22	6.31 6.31 5.60 5.80 5.58 5.58 5.58 5.58 7.93 1.81 1.81 0.95 0.14 0.15 0.16 0.16 0.16 0.16 0.17 0.17 0.25 0.18 0.18 0.18 0.19	4.93 4.93 4.77 4.83 4.83 4.68 4.67 4.67 4.67 6.11 0.43 0.23 0.05 0.05 0.05 0.04 0.04 0.04 0.04 5.43 0.25	4.62 4.62 4.52 4.36 4.36 4.32 4.32 4.32 4.32 7.00 0.49 0.46 0.24 0.05 0.02 0.02 0.02 0.02 0.02 0.02 0.02	6.41 6.41 5.78 6.34 6.34 5.72 5.70 5.70 5.70 8.19 2.77 1.72 1.89 1.87 1.18 0.94 0.93 0.93 7.51 0.23 4.73 4.72 2.51 3.49	7.12 7.12 6.20 7.07 7.07 6.15 6.15 6.15 6.15 8.61  7.26 6.88 4.80 6.06 5.67 3.80 3.65 3.27 3.27 10.25 0.24  8.04 7.68 4.72 6.70	5.57 5.57 5.14 5.52 5.52 5.10 5.10 5.10 5.10 7.00 0.61 0.61 0.30 0.21 0.21 0.15 0.15 0.15 5.52 0.24	5.37 5.37 4.89 5.09 5.09 4.82 4.82 4.82 4.82 8.57 0.99 0.99 0.29 0.09 0.08 0.08 0.08 0.08 0.08 0.26	4.83 4.83 4.50 4.43 4.43 4.39 4.39 4.39 7.77 1.05 1.05 0.82 0.00 0.00 0.00 0.00 0.00 0.00 0.00	4.89 4.89 4.73 4.49 4.43 4.43 4.43 4.43 13.80 1.92 1.92 1.14 0.00 0.00 0.00 0.00 0.00 0.00 0.00
Day Ahead Market  10 Min Spin SENY (GHIJK) 10 Min Spin East (F) 10 Min Spin West (ABCDE) 10 Min Non Synch SENY (GHIJK) 10 Min Non Synch East (F) 10 Min Non Synch West (ABCDE) 30 Min SENY (GHIJK) 30 Min East (F) 30 Min West (ABCDE) Regulation  RTC Market 10 Min Spin SENY (GHIJK) 10 Min Spin West (ABCDE) 10 Min Spin West (ABCDE) 10 Min Non Synch SENY (GHIJK) 10 Min Non Synch East (F) 10 Min Non Synch West (ABCDE) 30 Min SENY (GHIJK) 30 Min East (F) 30 Min West (ABCDE) Regulation NYCA Regulation Movement  Real Time Market 10 Min Spin SENY (GHIJK) 10 Min Spin West (ABCDE) 10 Min Spin West (ABCDE) 10 Min Spin West (ABCDE)	5.01 5.01 4.94 4.94 4.94 4.92 4.92 4.92 4.92 9.34  1.53 1.53 1.06 0.06 0.06 0.00 0.00 0.00 0.00 0.00	5.38 5.38 5.25 5.25 5.25 5.20 5.20 5.20 5.20 8.19  0.59 0.59 0.26 0.00 0.00 0.00 0.00 0.00 0.00 0.00	5.04 5.04 4.84 4.88 4.88 4.84 4.84 4.84 8.05 0.71 0.71 0.08 0.17 0.17 0.00 0.00 0.00 0.00 7.15 0.20 1.73 1.73 0.48 0.22 0.22	6.31 6.31 5.60 5.80 5.58 5.58 5.58 5.58 7.93 1.81 1.81 0.95 0.14 0.15 0.16	4.93 4.93 4.77 4.83 4.68 4.67 4.67 4.67 4.67 6.11 0.43 0.23 0.05 0.05 0.05 0.04 0.04 0.04 0.04 5.43 0.25	4.62 4.62 4.52 4.36 4.36 4.32 4.32 4.32 4.32 7.00 0.49 0.46 0.24 0.05 0.02 0.02 0.02 0.02 0.02 0.02 0.02	6.41 6.41 5.78 6.34 6.34 5.72 5.70 5.70 5.70 5.70 8.19 2.77 1.72 1.89 1.87 1.18 0.94 0.93 0.93 7.51 0.23 4.73 4.72 2.51 3.49 3.48	7.12 7.12 6.20 7.07 7.07 6.15 6.15 6.15 6.15 6.15 8.61  7.26 6.88 4.80 6.06 5.67 3.80 3.65 3.27 3.27 10.25 0.24  8.04 7.68 4.72 6.70 6.34	5.57 5.57 5.14 5.52 5.52 5.10 5.10 5.10 7.00 0.61 0.61 0.30 0.21 0.21 0.15 0.15 0.15 5.52 0.24 1.59 1.59 0.90 0.59	5.37 5.37 4.89 5.09 5.09 4.82 4.82 4.82 4.82 8.57 0.99 0.99 0.29 0.09 0.08 0.08 0.08 0.08 0.08 0.26	4.83 4.83 4.50 4.43 4.43 4.39 4.39 4.39 7.77 1.05 1.05 0.82 0.00 0.00 0.00 0.00 0.00 0.00 0.00	4.89 4.89 4.73 4.49 4.43 4.43 4.43 4.43 13.80 1.92 1.92 1.14 0.00 0.00 0.00 0.00 0.00 0.00 0.00
Day Ahead Market  10 Min Spin SENY (GHIJK) 10 Min Spin East (F) 10 Min Spin West (ABCDE) 10 Min Non Synch SENY (GHIJK) 10 Min Non Synch East (F) 10 Min Non Synch West (ABCDE) 30 Min SENY (GHIJK) 30 Min East (F) 30 Min West (ABCDE) Regulation  RTC Market 10 Min Spin SENY (GHIJK) 10 Min Spin West (ABCDE) 10 Min Spin West (ABCDE) 10 Min Non Synch SENY (GHIJK) 10 Min Non Synch East (F) 10 Min Non Synch West (ABCDE) 30 Min SENY (GHIJK) 30 Min East (F) 30 Min West (ABCDE) Regulation NYCA Regulation Movement  Real Time Market 10 Min Spin SENY (GHIJK) 10 Min Spin West (ABCDE) 10 Min Non Synch SENY (GHIJK) 10 Min Non Synch SENY (GHIJK)	5.01 5.01 4.94 4.94 4.94 4.92 4.92 4.92 4.92 9.34  1.53 1.53 1.06 0.06 0.06 0.00 0.00 0.00 0.00 0.00	5.38 5.38 5.25 5.25 5.25 5.20 5.20 5.20 5.20 8.19  0.59 0.59 0.26 0.00 0.00 0.00 0.00 0.00 0.00 0.00	5.04 5.04 4.84 4.88 4.88 4.84 4.84 4.84 4.84 8.05 0.71 0.71 0.08 0.17 0.17 0.00 0.00 0.00 0.00 0.00 7.15 0.20 1.73 1.73 0.48 0.22 0.22 0.00	6.31 6.31 5.60 5.80 5.58 5.58 5.58 5.58 7.93 1.81 1.81 0.95 0.14 0.15 0.16	4.93 4.93 4.77 4.83 4.83 4.68 4.67 4.67 4.67 6.11 0.43 0.43 0.23 0.05 0.05 0.04 0.04 0.04 0.04 5.43 0.25 1.19 1.19 0.79 0.06 0.06 0.06 0.03	4.62 4.62 4.52 4.36 4.36 4.32 4.32 4.32 4.32 7.00 0.49 0.46 0.24 0.05 0.02 0.02 0.02 0.02 0.02 6.09 0.23 1.43 1.40 1.00 0.15 0.11 0.04	6.41 6.41 5.78 6.34 6.34 5.72 5.70 5.70 5.70 8.19 2.79 2.77 1.72 1.89 1.87 1.18 0.94 0.93 0.93 7.51 0.23 4.73 4.72 2.51 3.49 3.48 1.65	7.12 7.12 6.20 7.07 7.07 6.15 6.15 6.15 6.15 8.61  7.26 6.88 4.80 6.06 5.67 3.80 3.65 3.27 3.27 10.25 0.24  8.04 7.68 4.72 6.70 6.34 3.56	5.57 5.57 5.14 5.52 5.52 5.10 5.10 5.10 7.00 0.61 0.61 0.30 0.21 0.21 0.16 0.15 0.15 5.52 0.24 1.59 1.59 0.59 0.59 0.21	5.37 5.37 4.89 5.09 5.09 4.82 4.82 4.82 4.82 8.57 0.99 0.99 0.29 0.09 0.08 0.08 0.08 0.08 0.08 0.08 0.26	4.83 4.83 4.50 4.43 4.43 4.39 4.39 4.39 7.77 1.05 1.05 0.82 0.00 0.00 0.00 0.00 0.00 0.00 0.00	4.89 4.89 4.73 4.49 4.43 4.43 4.43 13.80 1.92 1.92 1.14 0.00 0.00 0.00 0.00 0.00 0.00 0.00
Day Ahead Market  10 Min Spin SENY (GHIJK)  10 Min Spin West (ABCDE)  10 Min Non Synch SENY (GHIJK)  10 Min Non Synch SENY (GHIJK)  10 Min Non Synch West (ABCDE)  30 Min Non Synch West (ABCDE)  30 Min SENY (GHIJK)  30 Min East (F)  30 Min West (ABCDE)  Regulation  RTC Market  10 Min Spin SENY (GHIJK)  10 Min Spin West (ABCDE)  10 Min Non Synch SENY (GHIJK)  10 Min Non Synch SENY (GHIJK)  10 Min Non Synch West (ABCDE)  30 Min SENY (GHIJK)  30 Min East (F)  30 Min SENY (GHIJK)  30 Min East (F)  30 Min West (ABCDE)  Regulation  NYCA Regulation Movement  Real Time Market  10 Min Spin SENY (GHIJK)  10 Min Spin SENY (GHIJK)  10 Min Spin SENY (GHIJK)  10 Min Spin West (ABCDE)  10 Min Spin West (ABCDE)  10 Min Non Synch SENY (GHIJK)  10 Min Non Synch SENY (GHIJK)  10 Min Non Synch East (F)  10 Min Non Synch West (ABCDE)  30 Min SENY (GHIJK)	5.01 5.01 4.94 4.94 4.94 4.92 4.92 4.92 4.92 9.34  1.53 1.53 1.06 0.06 0.06 0.00 0.00 0.00 0.00 0.00	5.38 5.38 5.25 5.25 5.25 5.20 5.20 5.20 5.20 5.20	5.04 5.04 4.84 4.88 4.88 4.84 4.84 4.84 4.84 8.05 0.71 0.71 0.08 0.17 0.17 0.00 0.00 0.00 0.00 0.00 7.15 0.20 1.73 1.73 0.48 0.22 0.02 0.00 0.00	6.31 6.31 5.60 5.80 5.58 5.58 5.58 5.58 7.93 1.81 1.81 0.95 0.14 0.14 0.14 0.14 0.14 0.14 0.14 0.14 0.14 0.14 0.14 0.15 0.16 0.16 0.17 0.17 0.18 0.18 0.19 0.25 0.19 0.25	4.93 4.93 4.77 4.83 4.83 4.68 4.67 4.67 4.67 6.11 0.43 0.43 0.23 0.05 0.05 0.04 0.04 0.04 0.04 0.04 5.43 0.25 1.19 1.19 0.79 0.06 0.03 0.03	4.62 4.62 4.52 4.36 4.36 4.32 4.32 4.32 4.32 7.00 0.49 0.46 0.24 0.05 0.02 0.02 0.02 0.02 6.09 0.23 1.43 1.40 1.00 0.15 0.11 0.04 0.07	6.41 6.41 5.78 6.34 6.34 5.72 5.70 5.70 5.70 8.19 2.79 2.77 1.72 1.89 1.87 1.18 0.94 0.93 0.93 7.51 0.23 4.73 4.72 2.51 3.49 3.48 1.65 0.98	7.12 7.12 6.20 7.07 7.07 6.15 6.15 6.15 6.15 8.61  7.26 6.88 4.80 6.06 5.67 3.80 3.65 3.27 3.27 10.25 0.24  8.04 7.68 4.72 6.70 6.34 3.56 3.48	5.57 5.57 5.14 5.52 5.52 5.10 5.10 5.10 5.10 7.00 0.61 0.61 0.30 0.21 0.21 0.16 0.15 0.15 5.52 0.24 1.59 1.59 0.59 0.59 0.21 0.21	5.37 5.37 4.89 5.09 5.09 4.82 4.82 4.82 4.82 4.82 8.57 0.99 0.99 0.09 0.09 0.08 0.08 0.08 0.08	4.83 4.83 4.50 4.43 4.43 4.39 4.39 4.39 7.77 1.05 1.05 0.82 0.00 0.00 0.00 0.00 0.00 0.00 0.00	4.89 4.89 4.73 4.49 4.43 4.43 4.43 13.80 1.92 1.92 1.14 0.00 0.00 0.00 0.00 0.00 0.00 0.00
Day Ahead Market  10 Min Spin SENY (GHIJK) 10 Min Spin East (F) 10 Min Spin West (ABCDE) 10 Min Non Synch SENY (GHIJK) 10 Min Non Synch East (F) 10 Min Non Synch West (ABCDE) 30 Min SENY (GHIJK) 30 Min East (F) 30 Min West (ABCDE) Regulation  RTC Market 10 Min Spin SENY (GHIJK) 10 Min Spin East (F) 10 Min Spin West (ABCDE) 10 Min Non Synch SENY (GHIJK) 10 Min Non Synch SENY (GHIJK) 10 Min Non Synch West (ABCDE) 30 Min SENY (GHIJK) 30 Min East (F) 30 Min SENY (GHIJK) 30 Min East (F) 30 Min West (ABCDE) Regulation NYCA Regulation Movement  Real Time Market 10 Min Spin SENY (GHIJK) 10 Min Spin SENY (GHIJK) 10 Min Spin West (ABCDE) 10 Min Non Synch SENY (GHIJK) 10 Min Non Synch SENY (GHIJK) 10 Min Non Synch West (ABCDE) 30 Min SENY (GHIJK)	5.01 5.01 4.94 4.94 4.94 4.92 4.92 4.92 4.92 9.34  1.53 1.53 1.06 0.06 0.06 0.00 0.00 0.00 0.00 0.00	5.38 5.38 5.25 5.25 5.25 5.20 5.20 5.20 5.20 8.19  0.59 0.26 0.00 0.00 0.00 0.00 0.00 0.00 0.00	5.04 5.04 4.84 4.88 4.88 4.84 4.84 4.84 4.84 8.05 0.71 0.71 0.08 0.17 0.17 0.00 0.00 0.00 0.00 7.15 0.20 1.73 1.73 1.73 0.48 0.22 0.22 0.00 0.00 0.00 0.00	6.31 6.31 5.60 5.80 5.58 5.58 5.58 5.58 7.93 1.81 1.81 0.95 0.14 0.14 0.14 0.14 0.14 0.14 0.14 0.14 0.14 0.14 0.125 4.34 4.34 4.34 2.23 1.20 1.20 0.26 0.25 0.25	4.93 4.93 4.77 4.83 4.68 4.67 4.67 4.67 6.11 0.43 0.43 0.23 0.05 0.05 0.04 0.04 0.04 0.04 5.43 0.25 1.19 1.19 0.79 0.06 0.03 0.03 0.03	4.62 4.62 4.52 4.36 4.36 4.32 4.32 4.32 4.32 7.00 0.49 0.46 0.24 0.05 0.02 0.02 0.02 0.02 6.09 0.23 1.43 1.40 1.00 0.15 0.11 0.04 0.07 0.04	6.41 6.41 5.78 6.34 6.34 5.72 5.70 5.70 5.70 8.19 2.79 2.77 1.72 1.89 1.87 1.18 0.94 0.93 0.93 7.51 0.23 4.73 4.72 2.51 3.49 3.48 1.65 0.98 0.97	7.12 7.12 6.20 7.07 7.07 6.15 6.15 6.15 6.15 8.61  7.26 6.88 4.80 6.06 5.67 3.80 3.65 3.27 3.27 10.25 0.24  8.04 7.68 4.72 6.70 6.34 3.56 3.48 3.12	5.57 5.57 5.14 5.52 5.52 5.10 5.10 5.10 5.10 7.00 0.61 0.61 0.30 0.21 0.21 0.15 0.15 5.52 0.24 1.59 1.59 0.90 0.59 0.21 0.21 0.21 0.21	5.37 5.37 4.89 5.09 5.09 4.82 4.82 4.82 4.82 8.57 0.99 0.99 0.09 0.09 0.08 0.08 0.08 0.08	4.83 4.83 4.50 4.43 4.43 4.39 4.39 4.39 7.77 1.05 1.05 0.82 0.00 0.00 0.00 0.00 0.00 0.00 0.00	4.89 4.89 4.73 4.49 4.43 4.43 4.43 4.43 13.80  1.92 1.92 1.14 0.00 0.00 0.00 0.00 0.00 0.00 0.00
Day Ahead Market  10 Min Spin SENY (GHIJK)  10 Min Spin East (F)  10 Min Spin West (ABCDE)  10 Min Non Synch SENY (GHIJK)  10 Min Non Synch East (F)  10 Min Non Synch West (ABCDE)  30 Min SENY (GHIJK)  30 Min East (F)  30 Min West (ABCDE)  Regulation  RTC Market  10 Min Spin SENY (GHIJK)  10 Min Spin SENY (GHIJK)  10 Min Spin West (ABCDE)  10 Min Non Synch SENY (GHIJK)  10 Min Non Synch SENY (GHIJK)  10 Min Non Synch West (ABCDE)  30 Min Non Synch West (ABCDE)  30 Min SENY (GHIJK)  30 Min East (F)  30 Min West (ABCDE)  Regulation  NYCA Regulation Movement  Real Time Market  10 Min Spin SENY (GHIJK)  10 Min Spin SENY (GHIJK)  10 Min Spin West (ABCDE)  10 Min Non Synch SENY (GHIJK)  10 Min Spin West (ABCDE)  10 Min Non Synch SENY (GHIJK)  10 Min Non Synch SENY (GHIJK)  10 Min Non Synch West (ABCDE)  30 Min SENY (GHIJK)  30 Min SENY (GHIJK)  30 Min SENY (GHIJK)  30 Min SENY (GHIJK)	5.01 5.01 4.94 4.94 4.94 4.92 4.92 4.92 4.92 9.34  1.53 1.53 1.06 0.06 0.06 0.00 0.00 0.00 0.00 0.00	5.38 5.38 5.25 5.25 5.25 5.20 5.20 5.20 5.20 8.19  0.59 0.59 0.26 0.00 0.00 0.00 0.00 0.00 0.00 0.00	5.04 5.04 4.84 4.88 4.88 4.84 4.84 4.84 4.84 8.05 0.71 0.71 0.08 0.17 0.17 0.00 0.00 0.00 0.00 0.00 7.15 0.20 1.73 1.73 0.48 0.22 0.02 0.00 0.00	6.31 6.31 5.60 5.80 5.58 5.58 5.58 5.58 7.93 1.81 1.81 0.95 0.14 0.14 0.14 0.14 0.14 0.14 0.14 0.14 0.14 0.14 0.125 4.34 4.34 2.23 1.20 1.20 0.25 0.25 0.25 0.25	4.93 4.93 4.77 4.83 4.83 4.68 4.67 4.67 4.67 6.11 0.43 0.43 0.23 0.05 0.05 0.04 0.04 0.04 0.04 0.04 5.43 0.25 1.19 1.19 0.79 0.06 0.03 0.03	4.62 4.62 4.52 4.36 4.36 4.32 4.32 4.32 4.32 7.00 0.49 0.46 0.24 0.05 0.02 0.02 0.02 0.02 6.09 0.23 1.43 1.40 1.00 0.15 0.11 0.04 0.07	6.41 6.41 5.78 6.34 6.34 5.72 5.70 5.70 5.70 8.19 2.79 2.77 1.72 1.89 1.87 1.18 0.94 0.93 0.93 7.51 0.23 4.73 4.72 2.51 3.49 3.48 1.65 0.98	7.12 7.12 6.20 7.07 7.07 6.15 6.15 6.15 6.15 8.61  7.26 6.88 4.80 6.06 5.67 3.80 3.65 3.27 3.27 10.25 0.24  8.04 7.68 4.72 6.70 6.34 3.56 3.48	5.57 5.57 5.14 5.52 5.52 5.10 5.10 5.10 5.10 7.00 0.61 0.61 0.30 0.21 0.21 0.16 0.15 0.15 5.52 0.24 1.59 1.59 0.59 0.59 0.21 0.21	5.37 5.37 4.89 5.09 5.09 4.82 4.82 4.82 4.82 8.57 0.99 0.99 0.29 0.09 0.08 0.08 0.08 0.08 0.08 0.26 1.96 1.16 0.18 0.11 0.11	4.83 4.83 4.50 4.43 4.43 4.39 4.39 4.39 7.77 1.05 1.05 0.82 0.00 0.00 0.00 0.00 0.00 0.00 0.00	4.89 4.89 4.73 4.49 4.43 4.43 4.43 13.80 1.92 1.92 1.14 0.00 0.00 0.00 0.00 0.00 0.00 0.00
Day Ahead Market  10 Min Spin SENY (GHIJK)  10 Min Spin West (ABCDE)  10 Min Non Synch SENY (GHIJK)  10 Min Non Synch SENY (GHIJK)  10 Min Non Synch West (ABCDE)  30 Min Non Synch West (ABCDE)  30 Min SENY (GHIJK)  30 Min East (F)  30 Min West (ABCDE)  Regulation  RTC Market  10 Min Spin SENY (GHIJK)  10 Min Spin SENY (GHIJK)  10 Min Spin West (ABCDE)  10 Min Non Synch SENY (GHIJK)  10 Min Non Synch West (ABCDE)  30 Min Non Synch West (ABCDE)  30 Min SENY (GHIJK)  30 Min East (F)  30 Min West (ABCDE)  Regulation  NYCA Regulation Movement  Real Time Market  10 Min Spin SENY (GHIJK)  10 Min Spin SENY (GHIJK)  10 Min Spin West (ABCDE)  10 Min Non Synch SENY (GHIJK)  10 Min Spin West (ABCDE)  10 Min Non Synch SENY (GHIJK)  10 Min Non Synch SENY (GHIJK)  10 Min Non Synch West (ABCDE)  30 Min SENY (GHIJK)  30 Min SENY (GHIJK)  30 Min SENY (GHIJK)  30 Min SENY (GHIJK)  30 Min SENY (GHIJK)	5.01 5.01 4.94 4.94 4.94 4.92 4.92 4.92 4.92 9.34  1.53 1.53 1.06 0.06 0.06 0.00 0.00 0.00 0.00 0.00	5.38 5.38 5.25 5.25 5.25 5.20 5.20 5.20 5.20 8.19  0.59 0.59 0.26 0.00 0.00 0.00 0.00 0.00 0.00 0.00	5.04 5.04 4.84 4.88 4.88 4.84 4.84 4.84 4.84 8.05 0.71 0.71 0.08 0.17 0.17 0.00 0.00 0.00 0.00 7.15 0.20 1.73 1.73 0.48 0.22 0.22 0.00 0.00 0.00 0.00 0.00 7.15 0.20	6.31 6.31 5.60 5.80 5.58 5.58 5.58 5.58 7.93 1.81 1.81 0.95 0.14 0.14 0.14 0.14 0.14 0.14 0.14 0.14 0.14 0.14 0.125 4.34 4.34 4.34 2.23 1.20 1.20 0.25 0.25 0.25 8.30	4.93 4.93 4.77 4.83 4.68 4.67 4.67 4.67 4.67 6.11 0.43 0.23 0.05 0.05 0.04 0.04 0.04 0.04 5.43 0.25 1.19 1.19 0.79 0.06 0.03 0.03 0.03 0.03 0.03 0.03 0.03	4.62 4.62 4.52 4.36 4.36 4.32 4.32 4.32 4.32 7.00 0.49 0.46 0.24 0.05 0.02 0.02 0.02 0.02 0.02 0.02 6.09 0.23 1.43 1.40 1.00 0.15 0.11 0.04 0.05 0.15 0.11 0.04 0.07 0.04 0.04 0.07	6.41 6.41 5.78 6.34 6.34 5.72 5.70 5.70 5.70 5.70 8.19 2.79 2.77 1.72 1.89 1.87 1.18 0.94 0.93 0.93 7.51 0.23 4.73 4.72 2.51 3.49 3.48 1.65 0.98 0.97 0.97 8.37	7.12 7.12 6.20 7.07 7.07 6.15 6.15 6.15 6.15 6.15 8.61  7.26 6.88 4.80 6.06 5.67 3.80 3.65 3.27 3.27 10.25 0.24  8.04 7.68 4.72 6.70 6.34 3.56 3.48 3.12 3.12 10.31	5.57 5.57 5.14 5.52 5.52 5.10 5.10 5.10 5.10 7.00 0.61 0.61 0.30 0.21 0.21 0.16 0.15 0.15 5.52 0.24 1.59 1.59 0.90 0.59 0.21 0.21 0.21 0.21 0.21 0.21 0.21 0.21	5.37 5.37 4.89 5.09 5.09 4.82 4.82 4.82 4.82 8.57 0.99 0.99 0.09 0.09 0.08 0.08 0.08 0.08	4.83 4.83 4.50 4.43 4.43 4.39 4.39 4.39 7.77 1.05 1.05 0.82 0.00 0.00 0.00 0.00 0.00 0.00 0.00	4.89 4.89 4.73 4.49 4.43 4.43 4.43 4.43 13.80  1.92 1.92 1.14 0.00 0.00 0.00 0.00 0.00 0.00 0.00
Day Ahead Market  10 Min Spin SENY (GHIJK)  10 Min Spin East (F)  10 Min Spin West (ABCDE)  10 Min Non Synch SENY (GHIJK)  10 Min Non Synch East (F)  10 Min Non Synch West (ABCDE)  30 Min SENY (GHIJK)  30 Min East (F)  30 Min West (ABCDE)  Regulation  RTC Market  10 Min Spin SENY (GHIJK)  10 Min Spin SENY (GHIJK)  10 Min Spin West (ABCDE)  10 Min Non Synch SENY (GHIJK)  10 Min Non Synch SENY (GHIJK)  10 Min Non Synch West (ABCDE)  30 Min Non Synch West (ABCDE)  30 Min SENY (GHIJK)  30 Min East (F)  30 Min West (ABCDE)  Regulation  NYCA Regulation Movement  Real Time Market  10 Min Spin SENY (GHIJK)  10 Min Spin SENY (GHIJK)  10 Min Spin West (ABCDE)  10 Min Non Synch SENY (GHIJK)  10 Min Spin West (ABCDE)  10 Min Non Synch SENY (GHIJK)  10 Min Non Synch SENY (GHIJK)  10 Min Non Synch West (ABCDE)  30 Min SENY (GHIJK)  30 Min SENY (GHIJK)  30 Min SENY (GHIJK)  30 Min SENY (GHIJK)	5.01 5.01 4.94 4.94 4.94 4.92 4.92 4.92 4.92 9.34  1.53 1.53 1.06 0.06 0.06 0.00 0.00 0.00 0.00 0.00	5.38 5.38 5.25 5.25 5.25 5.20 5.20 5.20 5.20 8.19  0.59 0.59 0.26 0.00 0.00 0.00 0.00 0.00 0.00 0.00	5.04 5.04 4.84 4.88 4.88 4.84 4.84 4.84 4.84 8.05 0.71 0.71 0.08 0.17 0.17 0.00 0.00 0.00 0.00 7.15 0.20 1.73 1.73 0.48 0.22 0.22 0.00 0.00 0.00 0.00 0.00	6.31 6.31 5.60 5.80 5.58 5.58 5.58 5.58 7.93 1.81 1.81 0.95 0.14 0.14 0.14 0.14 0.14 0.14 0.14 0.14 0.14 0.14 0.125 4.34 4.34 2.23 1.20 1.20 0.25 0.25 0.25 0.25	4.93 4.93 4.77 4.83 4.68 4.67 4.67 4.67 6.11 0.43 0.43 0.23 0.05 0.05 0.04 0.04 0.04 0.04 5.43 0.25 1.19 1.19 0.79 0.06 0.03 0.03 0.03 0.03	4.62 4.62 4.52 4.36 4.36 4.32 4.32 4.32 4.32 7.00 0.49 0.46 0.24 0.05 0.02 0.02 0.02 0.02 0.02 6.09 0.23 1.43 1.40 1.00 0.15 0.11 0.04 0.07 0.04 0.07	6.41 6.41 5.78 6.34 6.34 5.72 5.70 5.70 5.70 5.70 8.19 2.77 1.72 1.89 1.87 1.18 0.94 0.93 0.93 7.51 0.23 4.73 4.72 2.51 3.49 3.48 1.65 0.98 0.97 0.97	7.12 7.12 6.20 7.07 7.07 6.15 6.15 6.15 6.15 6.15 8.61  7.26 6.88 4.80 6.06 5.67 3.80 3.65 3.27 3.27 10.25 0.24  8.04 7.68 4.72 6.70 6.34 3.56 3.48 3.12 3.12	5.57 5.57 5.14 5.52 5.52 5.10 5.10 5.10 5.10 7.00 0.61 0.61 0.30 0.21 0.21 0.15 0.15 5.52 0.24 1.59 1.59 0.90 0.59 0.21 0.21 0.21 0.21 0.21 0.21 0.21	5.37 5.37 4.89 5.09 5.09 4.82 4.82 4.82 4.82 8.57 0.99 0.99 0.29 0.09 0.08 0.08 0.08 0.08 0.08 0.26 1.96 1.16 0.18 0.11 0.11	4.83 4.83 4.50 4.43 4.43 4.39 4.39 4.39 7.77 1.05 1.05 0.82 0.00 0.00 0.00 0.00 0.00 0.00 0.00	4.89 4.89 4.73 4.49 4.43 4.43 4.43 4.43 13.80  1.92 1.92 1.14 0.00 0.00 0.00 0.00 0.00 0.00 0.00

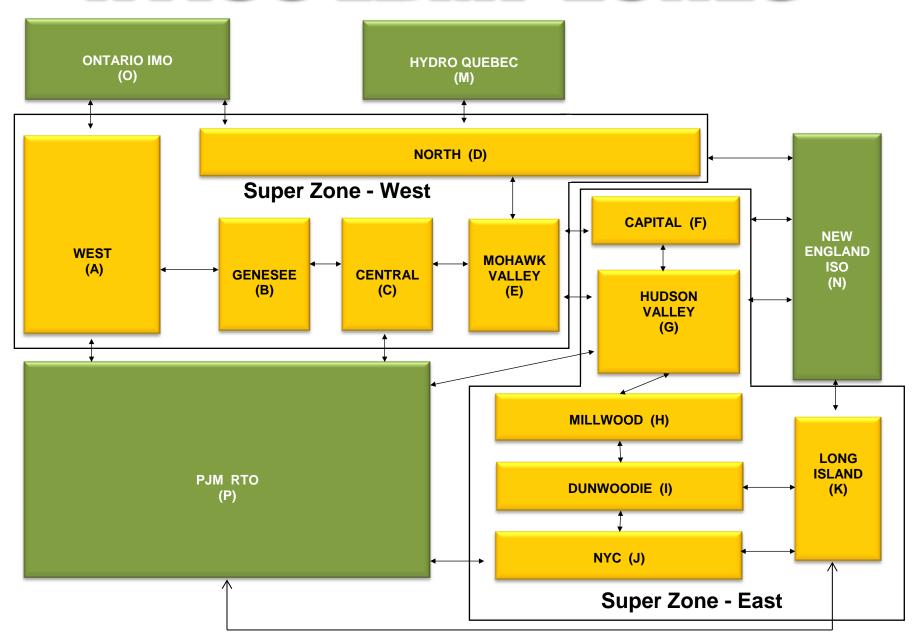








## NYISO LBMP ZONES



#### **Billing Codes for Chart C**

Chart - C Category Name	<b>Billing Code</b>	Billing Category Name
Bid Production Cost Guarantee Balancing	81203	Balancing NYISO Bid Production Cost Guarantee - Internal Units
Bid Production Cost Guarantee Balancing	81204	Balancing NYISO Bid Production Cost Guarantee - External Units
Bid Production Cost Guarantee Balancing	81205	Balancing NYISO Bid Production Cost Guarantee Expenditure due to Curtailed Imports
Bid Production Cost Guarantee Balancing	81208	Balancing NYISO Bid Production Cost Guarantee - Internal Units
Bid Production Cost Guarantee Balancing	81209	Balancing NYISO Bid Production Cost Guarantee - External Units
Bid Production Cost Guarantee Balancing	81213	Balancing NYISO Bid Production Cost Guarantee Expenditure due to Curtailed Imports
Bid Production Cost Guarantee DAM	81201	DAM NYISO Bid Production Cost Guarantee - Internal Units
Bid Production Cost Guarantee DAM	84001	EDRP/SCR Demand Response - Local
Bid Production Cost Guarantee DAM	84101	EDRP/SCR Demand Response - NYISO Wide
Bid Production Cost Guarantee DAM	81401	DAM Price Responsive Load Program
Bid Production Cost Guarantee DAM	81202	DAM NYISO Bid Production Cost Guarantee - External Units
Bid Production Cost Guarantee DAM	81206	DAM NYISO Bid Production Cost Guarantee - Internal Units
Bid Production Cost Guarantee DAM	81207	DAM NYISO Bid Production Cost Guarantee - External Units
Bid Production Cost Guarantee DAM Virtual	81501	DAM Virtual Bid Production Cost Guarantee
DAM Contract Balancing	81315	DAM Contract Balancing
DAM Contract Balancing	81317	DAM Contract Balancing
Local Reliability Balancing	81002	Balancing Local Reliability Bid Production Cost Guarantee
Local Reliability Balancing	83901	Margin Restoration (MOB) Revenue
Local Reliability DAM	81001	DAM Local Reliability Bid Production Cost Guarantee
NYISO Cost of Operations	80901	NYISO Cost Of Operations
NYISO Cost of Operations	80902	NYISO Cost Of Operations
NYISO Cost of Operations	83501	NYISO Cost Of Operations
NYISO Cost of Operations	83502	NYISO Cost Of Operations
Residuals Balancing	81302	Balancing Market Energy Residual
Residuals Balancing	81304	Balancing Market Loss Residual
Residuals Balancing	81305	Balancing Market Congestion Balancing
Residuals Balancing	81306	Emergency Energy Purchases
Residuals Balancing	81307	Emergency Energy Sales
Residuals Balancing	81309	Balancing Market Energy Residual
Residuals Balancing	81311	Balancing Market Loss Residual
Residuals Balancing	81312	Balancing Market Congestion Balancing
Residuals Balancing	81313	Emergency Energy Purchases
Residuals Balancing	81314	Emergency Energy Sales
Residuals DAM	81301	Day Ahead Market Energy Residual
Residuals DAM	81303	Day Ahead Market Loss Residual
Residuals DAM	81308	Day Ahead Market Energy Residual
Residuals DAM	81310	Day Ahead Market Loss Residual

Market Mitigation and Analysis Prepared: 3/8/2018 11:29 AM

# The Mission of the New York Independent System Operator is to:

- Serve the public interest and
- Provide benefit to stakeholders by
  - Maintaining and enhancing regional reliability
  - Operating open, fair and competitive wholesale electricity markets
  - Planning the power system for the future
  - Providing factual information to policy makers, stakeholders and investors in the power system



www.nyiso.com

